

TTAINMENT

LIGNMEN

CE

CELLEN

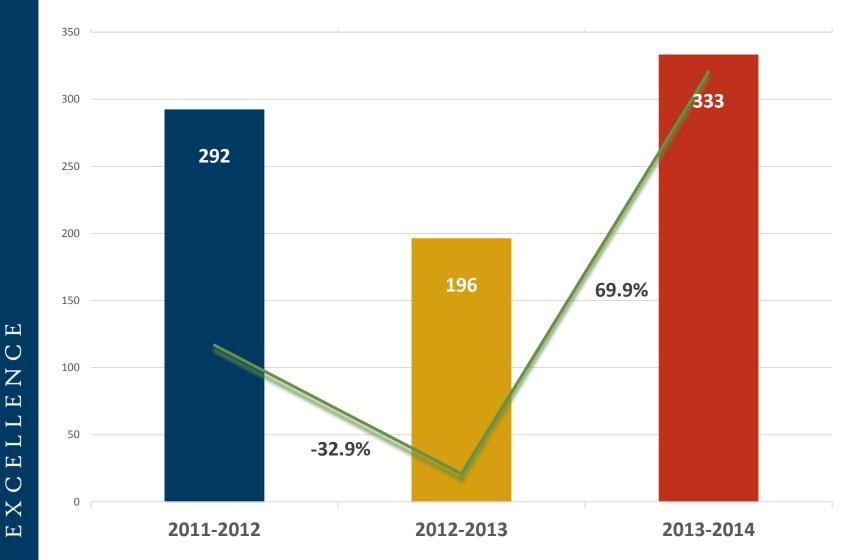
EX

Kansas Private Postsecondary & Out-of-State

2014 Report

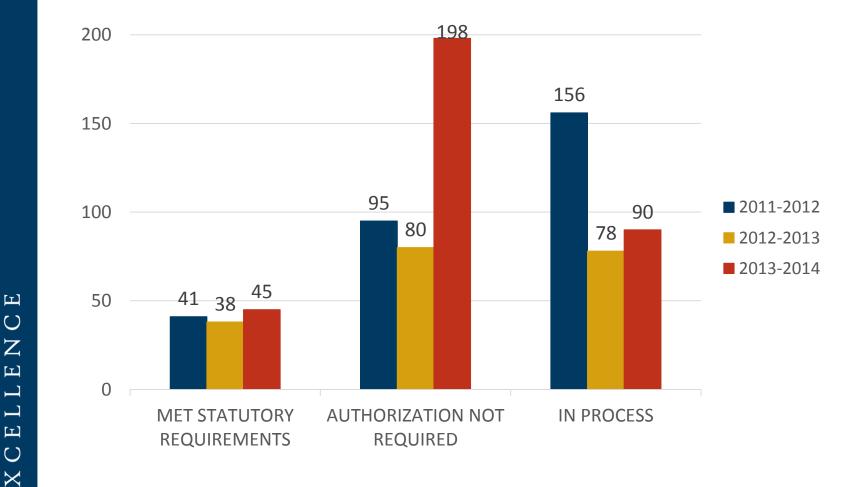
★ LEADING HIGHER EDUCATION ★

New School Inquiries Increased from 196 to 333 = 69.9%



A T T A I N M E N T A L I G N M E N T

Status of Inquiries



TAINMENT Ζ GNME H Ц A \triangleleft

Ы \bigcirc

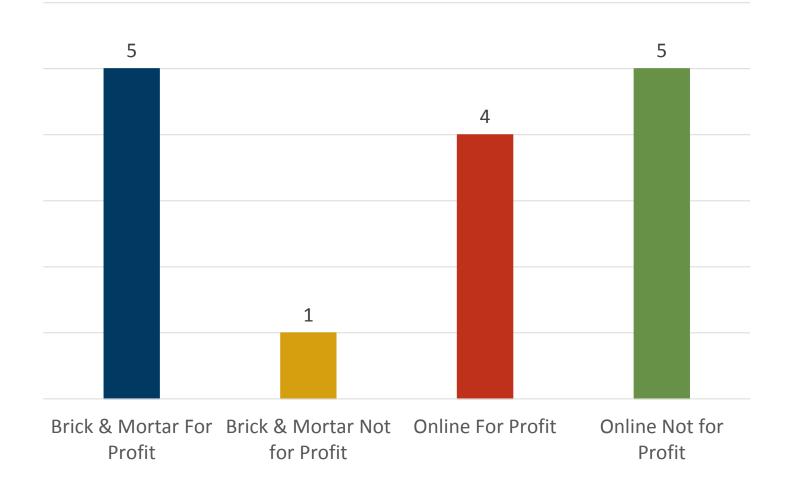
Ы

Γ Γ

Ы

Ы

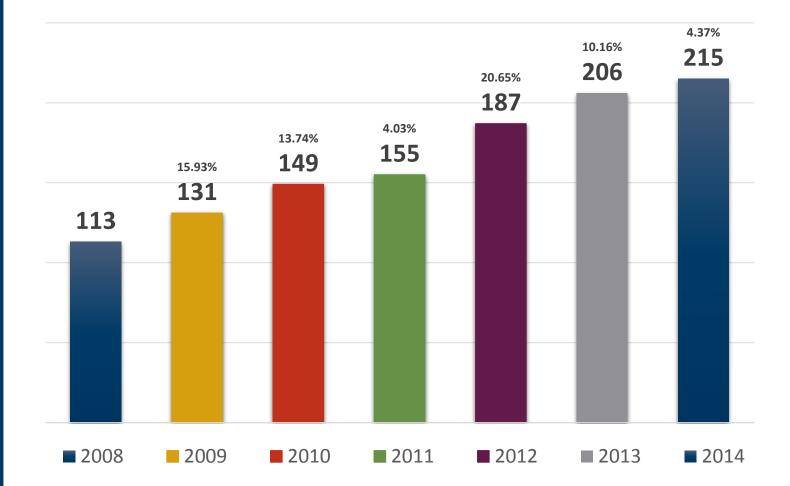
15 New Institutions



A L I G N M E N T E X C E L L E N C E

ATAINMENT

Private/Out-of-State Postsecondary Institutions 90% Increase 2008 - 2014



A T T A I N M E N T A L I G N M E N T

CE

CELLEN

 \times

Ы

Authorized Institutions

For Profit80%

Out of State 67%

Degree Granting 53%

Brick & Mortar 60%

A T T A I N M E N T A L I G N M E N T

CE

Ζ

EXCELLE

Institutional Remarks

- ★ 90% Overall Average Growth (2008-2014)
- ★ 6 New Brick & Mortar
- ★ 9 New On-line
- ★ 72 Total In-state
- ★ 143 Total Out-of-State
- ★ Total of 215 Schools in 2014

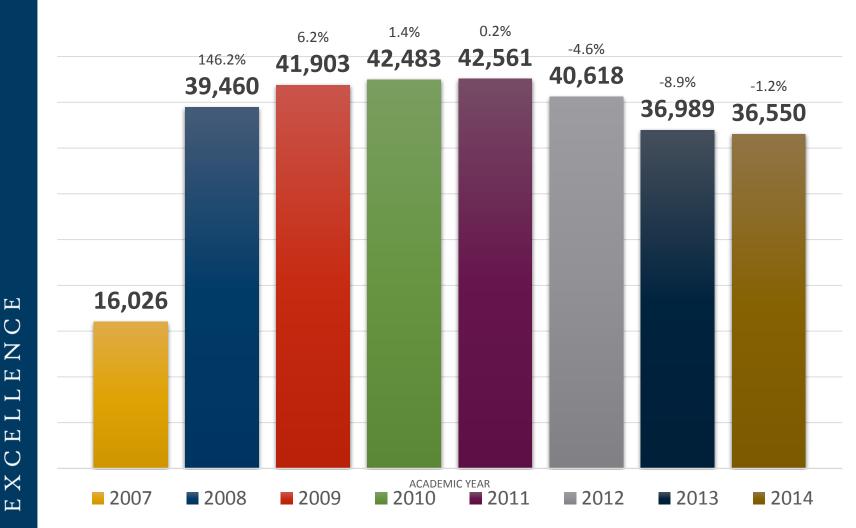
A T T A I N M E N T A L I G N M E N T

CE

LLEN

EXCE

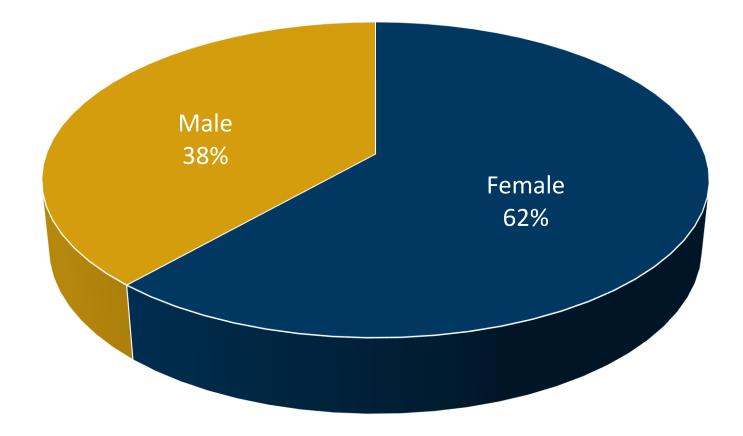
Private/Out-of-State Postsecondary Students 2007 - 2014



ALIGNMENT

ATTAINMENT

Students By Gender As Reported 2013-2014



ATTAINMENT

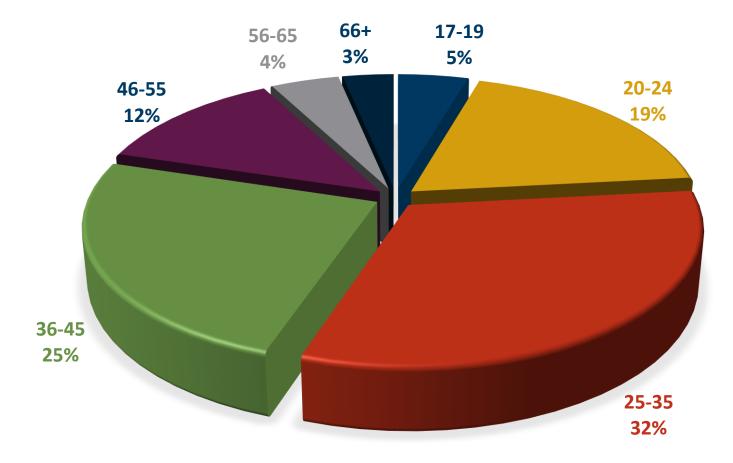
LIGNMENT

CE

EN

EXCELL

Age of Program Completers As Reported 2013-2014



A T T A I N M E N T A L I G N M E N T

CE

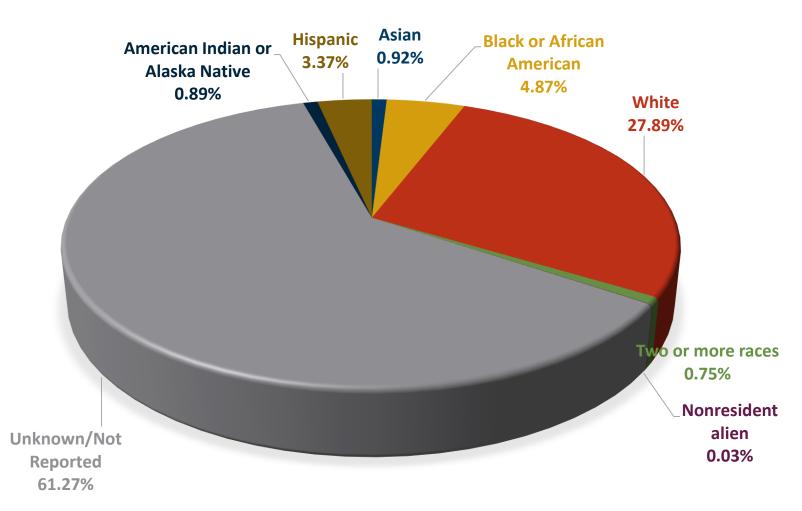
ΕN

LL

Ы

EXC

Ethnicity of Kansas Students As Reported 2013-2014

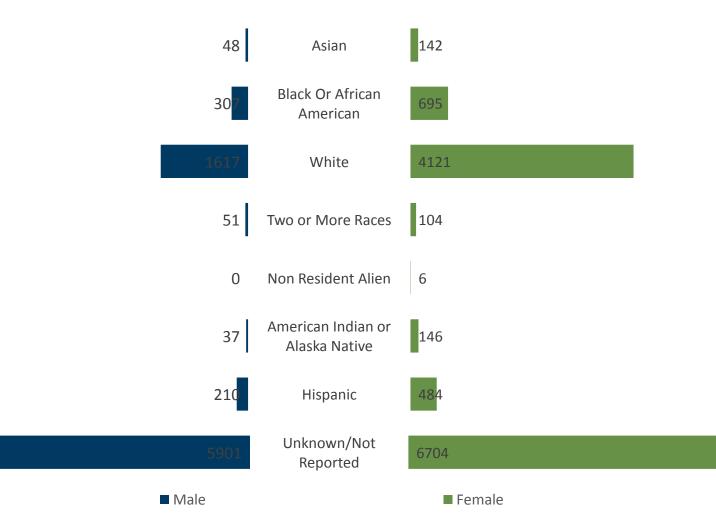


Ы \bigcirc Ζ Ы Γ Γ Ы \bigcirc \times Ы

 \triangleleft

TTAINMENT Ζ ME LIGN A

Race and Ethnicity by Gender of Kansas Students As Reported 2013 -2014



A T T A I N M E N T A L I G N M E N T

Н

 \bigcirc

Ζ

LE

ΕL

 \bigcirc

ΕX

Student Data Remarks

- ★ Headcount as Reported 36,550
- ★ 62% Female
- ★ 32% age 25 -35
- ★ 28% Report Ethnicity as White
- ★ 61% Do Not Report any Ethnicity

Е

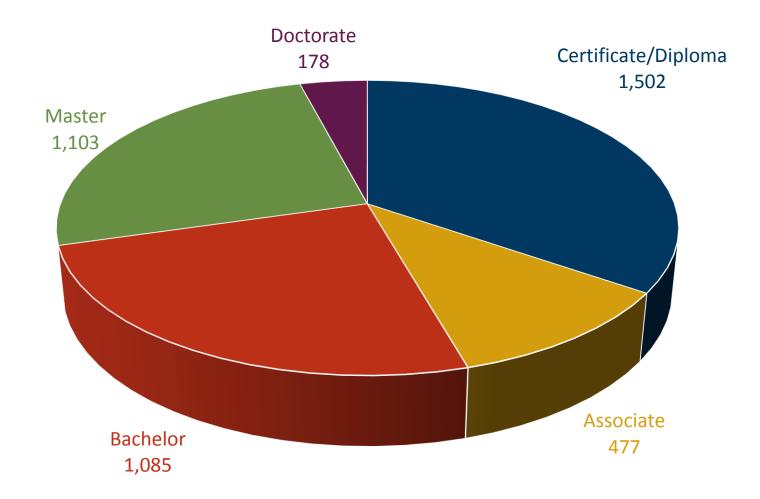
 \bigcirc

ΕN

L

EXCEL

Authorized Programs



A T T A I N M E N T A L I G N M E N T

Ы

 \bigcirc

ΕN

L

Γ

Ы

XC

Ы

Authorized Programs

APPROVED PROGRAMS	2007	2008	2009	2010	2011	2012	2013	2014
Certificate/Diploma	471	814	727	797	938	1374	1363	1502
Associate Degree	44	162	182	237	442	526	476	477
Bachelors Degree	30	141	160	271	1085	916	1339	1085
Masters Degree	12	48	69	305	569	781	885	1103
Doctorate Degree	2	2	2	85	85	134	139	178
TOTAL PROGRAMS	559	1167	1140	1695	3119	3731	4202	4345
% INCREASE/DECREASE	07-08	08-09	09-10	10-11	11-1 2	12-13	13-14	07-14
Certificate/Diploma	73%	-11%	10%	18%	46%	-1%	10%	219%
Associate Degree	268%	12%	30%	86%	19%	-10%	0%	984%
Bachelors Degree	370%	13%	69%	300%	-16%	46%	-19%	3517%
Masters Degree	300%	44%	342%	87%	37%	13%	25%	9092%
Doctorate Degree	0%	0%	4150%	0%	58%	4%	28%	8800%
	109%	- 2 %	49%	84%	20%	13%	3%	677 %

A L I G N M E N T

CE

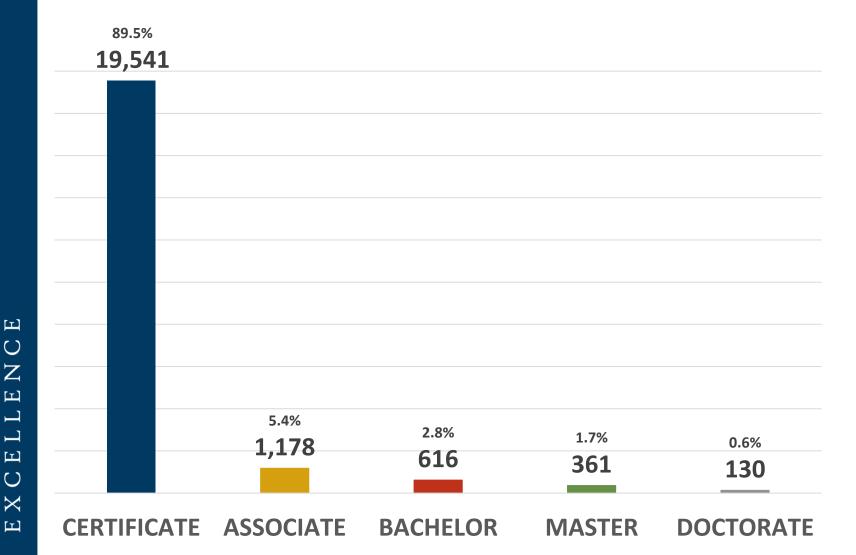
LLEN

CE

ΕX

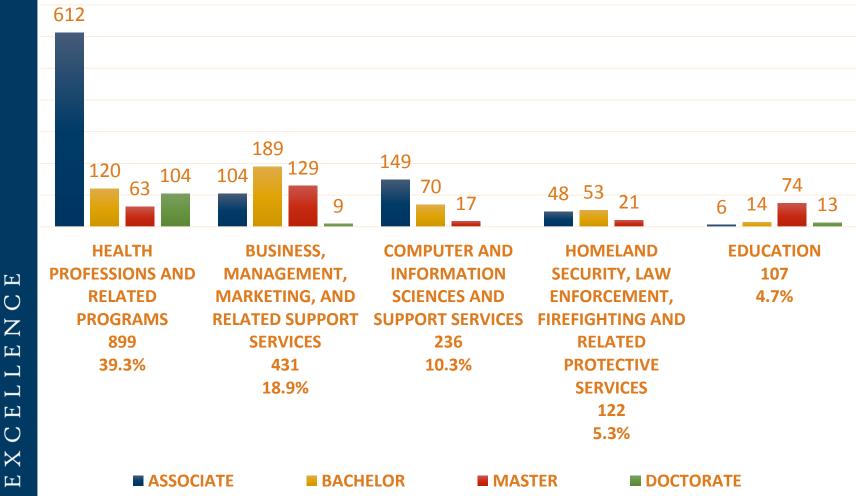
ATTAINMENT

21,826 Awards Completed 2013 – 2014



A T T A I N M E N T A L I G N M E N T

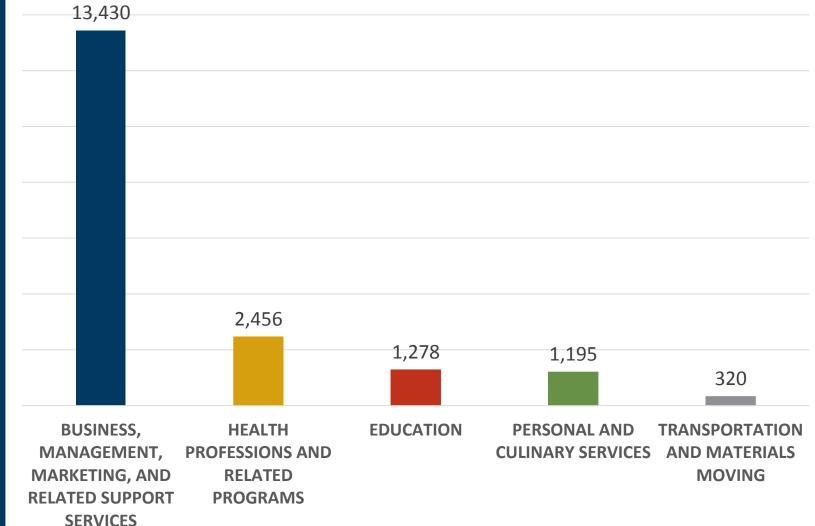
Degree Completion By Classification of Instructional Programs (CIP) 2013 - 2014



A T T A I N M E N A L I G N M E N T

H

Certificate Completion By Classification of Instructional Programs (CIP)



TAINMENT

H

 \triangleleft

Н

 \bigcirc

Z

LE

Γ

Ы

 \bigcirc

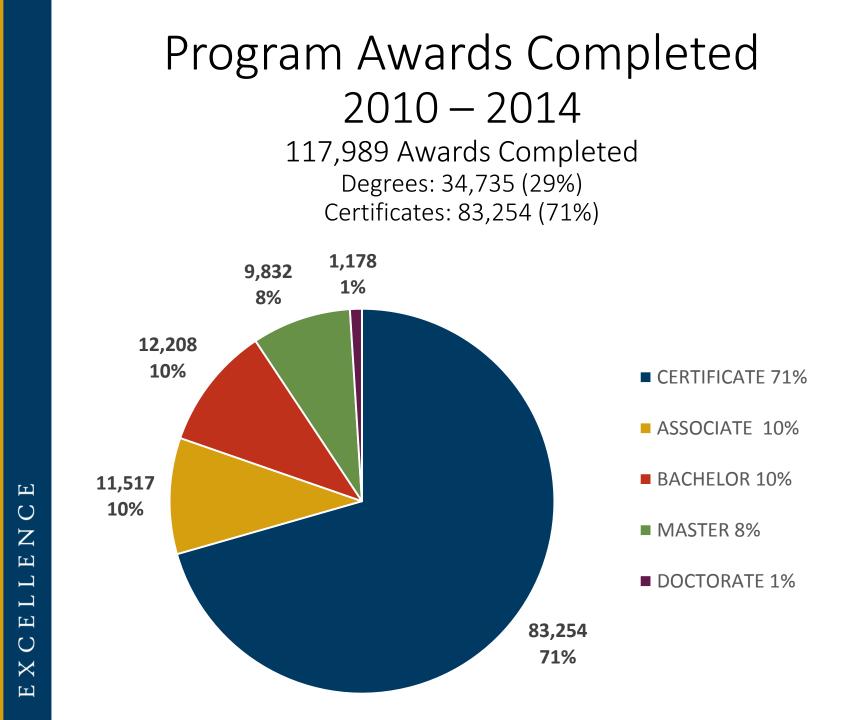
 \times

Ы

Ζ

ME

LIGN



A T T A I N M E N T A L I G N M E N T

2014 Program Data Remarks

★ 10.5% of 2014 awards are degree programs

★ Bachelor degrees decreased 19%

★ Doctorate degrees increased 28%

★ 89.5% of 2014 awards are Certificates

★ 117,989 awards completed from *2010 – 2014

★ *34,735 are degrees

CE

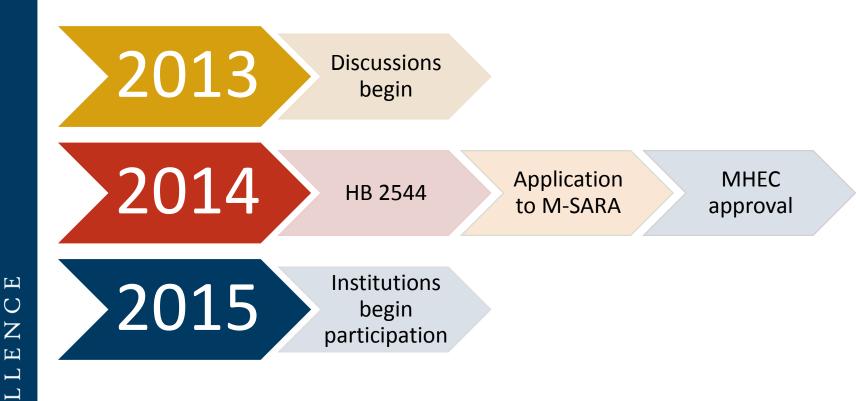
E N

L

L

EXCE

SARA: Kansas's Pathway to Reciprocity



TTAINMENT

 \triangleleft

F

Ζ

ME

G N

_

CE

 \times

Ы

SARA States



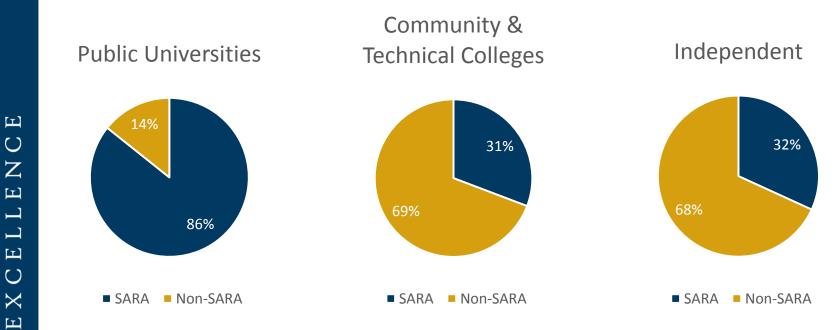
Kansas Institutions

TAINMENT

AT

LIGNMEN

 \triangleleft



*Status as of 8/13/15

Regulation of Private Postsecondary and Out-of-State Institutions

- Regulations began in 1909
- 1999 authority transferred from KSDE to KBOR
- 2004 the Kansas Private and Out-of-State Postsecondary Educational Institution Act first enacted; K.S.A. 74-32,162 et seq.

A T T A I N M E N T A L I G N M E N T

CE

LEN

EXCEL

Definition: Postsecondary Institution

Any business, operated for profit or not for-profit:

- Which either (a) has a physical presence in Kansas or (b) solicits students within Kansas to attend school while remaining in Kansas
- That is (a) offering degrees or (b) training or preparing people for a field of endeavor in a business, trade, technical or industrial occupation
- That is not exempted by the Act.

CE

LEN

EXCEL

Certificate of Approval

- Required for lawful operation
- Issued by the Board if statutory standards are met
- 30 days to 9 months to review for approval
- Renewed annually
- Must continually comply

CE

LEN

Γ

EXCE

Applications & Renewals

- □ Finances
- Instruction
- □ Advertising
- Coursework
- Instructors

TTAINMENT

 \triangleleft

Ы

 \bigcirc

Ζ

LE

EL

XC

Ы

H

MEN

Z U

- Administrators
- L tuition, fees, refunds & financial records
- □ Attendance records
- Academic records
- Rules of operation and student conduct rules
- □ Comply with all local, state and federal regulations

Program Reviews & Site Reviews

Program Reviews Reference:

- State licensing boards
- National and/or industry standards
- Experts in the field
- National and/or Regional Accreditation

Up-to-Date Site Reviews:

- Five year cycle
- Visited more often, as needed
- Incorporate experts in the field

CE

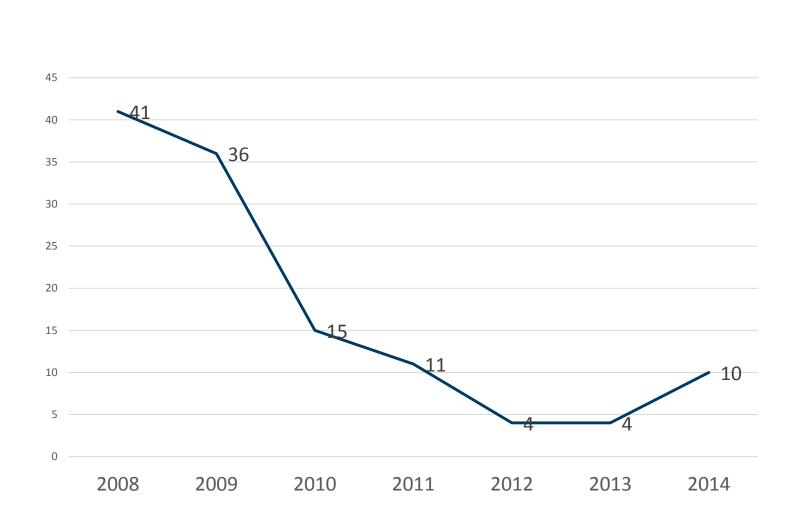
ΕN

Γ

EXCEL

A T T A I N M E N T A L I G N M E N T

EXCELLENCE



Complaints

A T T A I N M E N T A L I G N M E N T

EXCELLENCE

Final Remarks