STUDENT HEALTH INSURANCE ADVISORY COMMITTEE Information for September 4, 2019

AGENDA

Kansas Board of Regents Student Health Insurance Committee Kansas Board of Regents – Board Room Wednesday, September 4, at 12:30 p.m.

I. Approve: Minutes from the May 1, 2019 meeting

II. ECI Waiver Reports

- a. ECI waiver reports and overview of verification process
- b. Review/discuss current and possible changes/updates to the suggested waiver standards.

III. UHC's Reports

a. Updated Utilization report for data through July 31, 2019

IV. Plan Year 2019 -2020

- a. Review of process and timing Info from Matt Brinson: We pre-work the KBOR Student policy when we submit it to the State in an effort to expedite the filing process. Our goal is to have the final draft to the State so when they approve we have minimal tasks to complete before release. We still need State approval before releasing any documents. Part of the delay this past year was the State of Kansas review of Mental Health Parity within our Student Policy. The State had multiple questions for us and we responded a number of times back to the State regarding this benefit. We believe all of those questions are now addressed with the State so we don't anticipate that causing any future delays with our filing.
- b. Campus communications In July, an email was sent to the SIAC with the following request: Has your university provided information to students and/or the university community about the KBOR student insurance Plan Year 19-20 pricing?
- V. Fellows and Trainees Diana Malott
- VI. HPV vaccine age range Diana Malott

VII. Plan Design Considerations for PY 20-21

a. Potential plan modifications – benefits and/or eligible enrollees.

VIII. Good of the Order

IX. Future SIAC meeting tentatively scheduled for 12:30, KBOR Board Room

- A. Wednesday, December 4, 2019
- B. Wednesday, February 5, 2020
- C. Wednesday, May 6, 2020
- D. Wednesday, September 2, 2020
- E. Wednesday, December 2, 2020

KANSAS BOARD OF REGENTS Student Insurance Advisory Committee MINUTES March 1, 2019

The March 1, 2019, meeting of the Student Insurance Advisory Committee (SIAC) was called to order at 12:30 p.m.

Members in Attendance: Werner Golling, WSU, COBO Chair Sheryl McKelvey, WSU

Diana Malott, KU

Members Participating by Telephone: Valerie Noack, KUMC Jim Parker, KSU

Karen Kirk, PSU Carol Solko-Olliff, FHSU

Also present at the meeting was Natalie Yoza, KBOR. Others participating by phone were Matt Brinson, UHC; Lynn Adams, FHSU: Maria Beebe, KSU; and Mary Karten, KU. Mary McDaniel-Anschutz and student members James Cox, PSU and PJ Hopfinger, KSU, were unable to attend.

Minutes

The minutes from the February 6 and February 27, 2019, meetings were approved as written.

ECI Waiver Reports

Matt Brinson provided an overview of the ECI reports.

Also, information from the February 6, 2019, SIAC meeting minutes was reviewed: Matt noted that ECI's overview stated "Currently the only outstanding issue ECI has to report on is with the Out-of-Pocket (OOP) standards that are currently set for KBOR as the ACA has changed the maximum OOP that plans can offer and be ACA compliant to \$6,350 single/\$14,700 family in 2018. UHCSR has stated they plan to review the standards for PY 2019-20 with KBOR and prior to finalization ECI has offered to review any suggested changes any input we can offer given our work with waiver audit." Diana Malott suggested that this be tabled until a discussion is held about what changes, if any, will be made for PY 19-20 in light of UHC-SR's proposal.

After discussing possible OOP changes, the determination was made that the OOP will remain the same for the 2019/2020 plan year with each university retaining the flexibility to accept employer plans with a higher OOP by working with ECI.

ECI has analyzed all plans from the countries they review for KBOR to get an idea of what plans are offered in the marketplace to international students. ECI has not identified issues to share with the committee.

UHC Reports

Matt Brinson reviewed the UHC reports with data as of March 2019.

For the current plan, we are currently at 62% loss ratio with about 50%-55% data for the plan year. Dependents are currently at a 281% loss ratio and are projected to end up in 475% to 500% range. Hospitals and prescriptions remain the top two charge categories.

Student Insurance Advisory Committee May 1, 2019 Page 2

The large claim report is driven by dependent data. In plan year 2017-2018 there were two situations that were over \$1M. In the current 2018-plan year there are a number of situations that could reach a combined total of \$3M.

Sheryl McKelvey asked about a report on how many international student dependents are on the plan versus how many domestic dependents are being covered. Werner suggested looking at these numbers over the next several months to determine how we will approach the issue for the 2020-2021 plan year. Many UHC-SR clients are looking at the dependent issue. The SIAC will want as much information about dependent coverage and claims for the next meeting as considerations are made about coverage.

For prescription coverage, 2,188 enrollees are using the benefit out of the 9,412 total. The majority of prescriptions are in Tier 1. Werner Golling noted a large drop from Tier 1 to Tier 2, about \$600K. Matt Brinson will check on the large cost Tier 2 drugs that may have accounted for the large amount in 2017-2018.

Diana Malott asked if WSU had determined what they were going to use for waiver guidelines for the 2019-2020 plan. Sheryl McKelvey indicated that WSU will keep the current waiver guidelines.

Plan Year 2019-2020

1. UHC's new Plan 02 enrollment process - UHCSR will use their Payment Management System for the new plan enrollment. Original determination had been that these enrollees would be 'list' students, but with discussion of having added OPT and Academic Training students to the Payment Management System, we could use that for the new 02 students.

The students who would be eligible for this include: Emporia State School of Nursing; Fort Hays State College of Health Sciences; Kansas State School of Veterinary Medicine; KUMC Allied Health and Health Professions; University of Kansas School of Pharmacy; and Wichita State College of Health Profession.

Each university needs to identify a contact within that department so UHCSR can begin working to initiate contact to secure the information they will need to manage the plan. Diana Malott offered to work with the universities to develop information to be sent to eligible students to market the new plan and to further explain to the department contacts what their role in the process will be.

2. Status of brochures, enrollment forms, etc. - The Kansas Insurance Department has done the initial plan review and has sent questions to UHCSR, which they will turn around as quickly as possible.

Regents Health Directors Meeting

Morneau Shepell made their presentation at the Regents Health Director and Counseling Director meeting on April 26. The general consensus at that meeting was that it is a good product but it is very expensive. Each campus is in tight financial straits and a decision would have to be made by each campus, individually, and at the appropriate level of authority as Health Center and Counseling Center Directors do not have the authority to make decisions on this type of product.

Good of the Order

1. A situation involving a Wichita student who is online only was discussed. The student purchased the insurance plan without realizing being online only would disqualify her from coverage. The premium was refunded but opened the student to a penalty under ACA until she could find something in which to

Student Insurance Advisory Committee May 1, 2019 Page 3

enroll. Sheryl McKelvey wondered about opening the plan to local online students, or to have the plan better inform students that online students are not eligible.

The SIAC determined that the eligibility should not change. Matt Brinson noted that eligibility is addressed on second page of brochure and he will determine whether that information can be made bolder. Jim Parker indicated he directs students to the UHCSR website for information. Sheryl McKelvey noted that UHCSR Customer Service is directing inquiries back to her for more information and Jim concurred. Matt Brinson stated he would look into what types of questions were being sent back to the universities and work with Customer Service.

Sheryl McKelvey asked if there was a FAQ page on the website. Matt Brinson will ask if one can be developed. SIAC members should check the website to determine how we might be able to help simplify the language on the website. Jim Parker suggested the committee developing a list of FAQs that are consistent across the system that could be included on each health center's websites. Sheryl McKelvey offered to gather appropriate FAQs from each of the universities to compile for the website.

Werner indicated this is his last meeting as Chair and noted his appreciation for the SIAC's work and their support. He stated that the KSU representative to COBO will be the next committee Chair.

Future SIAC meetings

Future SIAC meetings tentatively scheduled for 12:30, KBOR Board Room:

- 1. Wednesday, September 4, 2019
- 2. Wednesday, December 4, 2019



Kansas Board of Regents

KBOR Quarterly Meeting

Date of Report: August 20, 2019

Eligibility and Waiver Audit Services Overview of Summer 2019 Processes

At the request of the Kansas Board of Regents (KBOR) this document serves as an overview of the work ECI has performed for six of the seven KBOR schools: (1) University of Kansas (KU), (2) University of Kansas Medical Center (KUMC), (3) Kansas State University (KSU), (4) Emporia State University (ESU), (5) Wichita State University (WSU), and 6) Pittsburg State University (PSU). The six Universities currently utilizing ECI services are currently open for Fall 2019 waiver audit/enrollment and close for waiver audit around the end of August. The attached report with data for Summer 2019 waiver/enrollment is as of August 14, 2019. Two schools did not process waivers for Summer 2019: Emporia State University and Pittsburg State University.

Since the last report ECI has finished an analysis and audit of the 135 countries represented by the six KBOR schools and a synopsis of the results are attached for the 24 countries whereas we could find government sponsored insurance via the Web. Since some of the plans require payment or are limited in what benefits they offer such as emergency services only, no psychiatric services, reimbursement to student after claim payment, etc. and may not be offered to all students, most of the plans will probably not be acceptable to the various campuses. We will be sharing the results with the KBOR schools except for Fort Hays State University since we do not have a relationship with that one school.

ECI is also standardizing the reports they will share with KBOR with even more relevant data to the number of waivers and enrollment that changes over prior semesters and years. The data for KBOR will be presented for the next quarterly meeting as Fall data will be the most meaningful data to share. Please note that some of the attached reporting is in the format that is being eliminated so that some schools reporting looks different than other schools reporting. Updated reports will be uniform for the next quarterly meeting.

Currently the most outstanding issue is a push back by a company called ISO whose market is to sell insurance travel plans to international students. This company is trying to twist their marketing materials and plans offered to KBOR students so they will pass KBOR's printed waiver standards, but the plans they offer, while they look good to the students in marketing materials, are age banded, do not offer ACA benefits and are and sold to the students in semester blocks as they try to capture this market segment.

Attached are the finalized Summer 2019 Elev834 reports with results on waiver data for Summer 2019 waiver audits and, if applicable, eligibility enrollment whereas the student positively enrolled through ECI to get quicker access to UHCSR SHIP benefits or the students were default enrolled. ECI does not report on monthly enrollments and special handling or dependent enrollment so the enrollment reflected is only for student enrollment at the various schools.

If there is anything, we can do to enhance the services offered by ECI we look forward to hearing from KBOR with input to how we can better service the KBOR schools. We appreciate your business as a partner to KBOR and United HealthCare Student Resources and are always looking for better ways to serve the schools of KBOR.

ECI Services

Your JM Ce

Signature of Laura L.M. Evans, President

KBOR Analysis of Government Backed Plans for International Students August 15, 2019

KBOR Campuses									
Country	Govt Backed Plan w/ USA coverage?	KU	кимс	KSU	ESU	wsu	PSU*	Government Insurance Plan	Government Healthcare System/Administrator
Canada	Yes, but limited to Emergency Care	x	x	x		x		Canada Health Care System	Medicare
Croatia	Yes, but limited to Emergency Care	x							Croatian Health Insurance Fund (Hrvatski zavod za zdravstveno osiguranje or HZZO)
Czech Republic	Yes, but might be limited and must purchase	x		x		x		Všeobecná zdravotní pojišťovna České republiky (zkratkou VZP)	Ministry of Health of the Czech Republic
France	Yes	x		x		x		SMERRA Pack Monde through AIG, Pack LMDE Monde, and World Pass SMEREP	
Greece	Yes, but limited to certain possible students	x	x					Possible coverage in U.S.A.	Social Insurance Institute (IKA)
Hong Kong	Yes, but limited benefits (no Psychiatric benefits) and must purchase	x				x		Possible coverage in U.S.A - certain insurance plan options may have worldwide coverage	Voluntary Health Insurance Scheme (VHIS) (to be effective 2019, per Info Link #2)
Iceland	Yes, but limited especially in Evacuation benefits	x				x		Possible coverage in U.S.A.	National Health Insurance

KBOR	
Analysis of Government Backed Plans for International Students	
August 15, 2019	

KBOR Campuses									
Country	Govt Backed Plan w/ USA coverage?	КU	кимс	KSU	ESU	WSU	PSU*	Government Insurance Plan	Government Healthcare System/Administrator
Iran	Yes, but might be limited (further review required)	x	x	x		x			Social Security Organization
Israel	Yes, but maybe limited to certain plans	x				×		4 compulsory funds to choose from: Clalit, Maccabi, Meuhedet and Leumit with USA coverage through Clalit (network is United HealthCare)	Kupot Holim
Italy	Yes, but only for select students who are approved	x				x		Servizio Sanitario Nazionale (SSN)	Servizio Sanitario Nazionale (SSN)
Kuwait	Yes	x		x		x		Embassy of the State of Kuwait	CIGNA - currently out to bid effective September 1, 2019
Lithuania	Yes, but might be limited and must purchase	x				x		Sveikatos Draudimas .LT	Ministry of Health
Netherlands	Yes	x		x		x		Cross-Border Healthcare	Zorgverzekeringswet (Zvw)
Nigeria	Possible Future Coverage in 2020	x	x	x		x		United Healthcare International and Total Health Trust (possibly)	National Health Insurance Scheme (NHIS)

KBOR						
Analysis of Government Backed Plans for International Students						
August 15, 2019						

Country	Govt Backed Plan w/ USA coverage?	ки	кимс	кѕи	ESU	WSU	PSU*	Government Insurance Plan	Government Healthcare System/Administrator
Norway	Yes	x		x				National Insurance Scheme	HELFO via TPA, Equian
Oman	Yes	x						Embassy of Oman	AXA Chevron International
Philippines	Yes	x	x	x		x		PhilHealth	Philippine Health Insurance Corporation
Saudi Arabia	Yes	x	x	x		x		Saudi Arabian Cultural Mission	United HealthCare StudentResources
Slovenia	Yes, but limited to Emergency Care, student must pay and be reimbursed, and reimbursement is limited					x		ZZZS	Health Insurance Institute of Slovenia
Sweden	Yes	x		x		x		Kammarkollegiet	
Switzerland	Yes, but limited to Emergency Care, student must pay and be reimbursed, and reimbursement is limited	x		x		x		Priminfo	Federal Public Health Office
Taiwan	Yes, but limited to Emergency Care and Pregnancy, student must pay and be reimbursed, and must purchase	x	x			x		National Health Insurance	Ministry of Health and Welfare
Thailand	Yes	х		х		х		Royal Thai Plan	Aetna Student Insurance
Zimbabwe	Yes	х				x		Food Authority Plan by Allianz	

* ECI has not requested Host Country List from PSU

EMPORIA STATE UNIVERSITY ELEV834 STATISTICS ENROLLMENT AND WAIVER SUMMER 2019 as of August 14, 2019

DESCRIPTION	NUMBER OF STUDENTS
APPROVED WAIVERS	N/A
POSITIVE ENROLLMENTS	
DEFAULT ENROLLMENTS	
DENIED WAIVERS	
STUDENTS DEFAULT ENROLLED	
TOTAL ENROLLMENT	0

ECI did not perform waivers for Summer 2019, nor was there any enrollment

EMPORIA STATE UNIVERSITY ELEV834 STATISTICS WAIVER STATISTICS SUMMER 2019 as of August 14, 2019

DESCRIPTION	NUMBER OF STUDENTS
NUMBER OF SUBMITTED WAIVERS	0
NUMBER OF APPROVED WAIVERS	0
NUMBER OF DENIED WAIVERS	0
PENDING WAIVERS	0
VOIDED WAIVERS	0
NUMBER OF SUBMITTED WAIVERS	0

WAIVER SUMMARY

TOTAL NUMBER OF DENIALS	DESCRIPTION
0	Insurer or Plan not Licensed in Kansas
0	Insufficient Medical Evacuation/Repatriation (MER) Benefits
0	Annual Deductible > \$500
0	Auditor could not complete audit
0	Could not verify due to missing info
0	Could not verify with Carrier (not a PPO Provider)
0	No IP and/or OP Mental Nervous
0	No Maternity Coverage
0	No Prescription Drug Plan
0	No Preventive Care
0	Not Active
0	Plan Does not have Unlimited Benefits
0	Pre-existing Condition Limitation
0	TOTAL

Kansas State University Enrollment and Waiver Statistics Summer 2019 August 14, 2019

ENROLLMENT	NUMBER OF STUDENTS
POSITIVE ENROLLMENTS (through ELEV834)	2
DEFAULT ENROLLMENTS	
DENIED WAIVERS	1
STUDENTS DEFAULT ENROLLED	0
ECI ENROLLMENTS	328
OTHER ENROLLMENTS	0
TOTAL ENROLLMENT	328

WAIVERS	NUMBER OF STUDENTS	Students who had an approved or denied waiver and were dropped or withdrawn
APPROVED WAIVERS*	11	
DENIED WAIVERS	1	
PENDING WAIVERS	0	
VOIDED WAIVERS	2	
NUMBER OF SUBMITTED WAIVERS	14	0

* Note: Students who have an approved waiver and positively enroll will only show on the enrollment status list as Active on the plan. The approved waiver will not be listed.

WITHDRAWN	NUMBER OF STUDENTS
STUDENTS WITHDRAWN FROM PROCESS	60
STUDENTS DROPPED FROM SHIP	273
NUMBER OF WITHDRAWN STUDENTS	333
STUDENTS WITH MULTIPLE RESULTS	NUMBER OF STUDENTS
DENIED WAIVERS included in ENROLLMENT	-8
STUDENTS WITH APPROVED OR DENIED WAIVER & POSITIVE ENROLLMENT OR WITHDRAWN	-4
TOTAL STUDENTS PROCESSED	663

Kansas State University Waiver Statistics Summer - 2019

Approval/ Disapproval Code	Summer - 2019	Grand Total	Percentage
Approved	11	11	78.57%
Void	2	2	14.29%
Plan does not provide a combined maximum of \$100,000 for Medical Evacuation and			
Repatriation	1	1	7.14%
Grand Total	14	14	

UNIVERSITY OF KANSAS ELEV834 STATISTICS ENROLLMENT AND WAIVER SUMMER 2019 as of August 14, 2019

DESCRIPTION	NUMBER OF STUDENTS
APPROVED WAIVERS	145
POSITIVE ENROLLMENTS	n/a
DEFAULT ENROLLMENTS	
DENIED WAIVERS	8
STUDENTS ENROLLED	563
TOTAL ENROLLMENT	571

UNIVERSITY OF KANSAS ELEV834 STATISTICS WAIVER STATISTICS SUMMER 2018 as of August 24, 2018

DESCRIPTION	NUMBER OF STUDENTS	
NUMBER OF SUBMITTED WAIVERS	157	
NUMBER OF APPROVED WAIVERS	145	
NUMBER OF DENIED WAIVERS	8	
PENDING WAIVERS	0	
VOIDED WAIVERS	4	
NUMBER OF SUBMITTED WAIVERS	157	

WAIVER SUMMARY

TOTAL NUMBER OF DENIALS	DESCRIPTION
3	Policy is not Active
	Plan does not provide a combined maximum of \$100,000 for
2	Medical Evacuation and Repatriation
1	Plan does not provide insured prescription drug coverage
1	Could not verify due to missing info
1	Plan does not provide coverage for preventive routine care
8	TOTAL

UNIVERSITY OF KANSAS MEDICAL CENTER ELEV834 STATISTICS ENROLLMENT AND WAIVER SUMMER 2019 as of August 14, 2019

DESCRIPTION	NUMBER OF STUDENTS
APPROVED WAIVERS	12
POSITIVE ENROLLMENTS	n/a
DEFAULT ENROLLMENTS	
DENIED WAIVERS	2
STUDENTS ENROLLED	20
TOTAL ENROLLMENT	22

UNIVERSITY OF KANSAS MEDICAL CENTER ELEV834 STATISTICS WAIVER STATISTICS SUMMER 2019 as of August 24, 2018

DESCRIPTION	NUMBER OF STUDENTS
NUMBER OF SUBMITTED WAIVERS	14
NUMBER OF APPROVED WAIVERS	12
NUMBER OF DENIED WAIVERS	2
PENDING WAIVERS	0
VOIDED WAIVERS	0
NUMBER OF SUBMITTED WAIVERS	14

WAIVER SUMMARY

TOTAL NUMBER OF DENIALS	DESCRIPTION
	Plan does not provide a combined maximum of \$100,000 for
2	Medical Evacuation and Repatriation
0	Plan does not provide insured prescription drug coverage
0	Could not verify due to missing info
0	Plan does not provide coverage for preventive routine care
2	TOTAL

Pittsburg State University Enrollment and Waiver Statistics Summer 2019 August 14, 2019

No Waivers Were Performed for Summer 2019

ENROLLMENT	NUMBER OF STUDENTS
POSITIVE ENROLLMENTS (through ELEV834)	5
DEFAULT ENROLLMENTS	
DENIED WAIVERS	0
STUDENTS DEFAULT ENROLLED	0
ECI ENROLLMENTS	5
OTHER ENROLLMENTS	0
TOTAL ENROLLMENT	5

		Students who had an approved or denied
WAIVERS	NUMBER OF STUDENTS	waiver and were dropped or withdrawn
APPROVED WAIVERS*	0	
DENIED WAIVERS** Enrollment	0	
PENDING WAIVERS	0	
VOIDED WAIVERS	0	
NUMBER OF SUBMITTED WAIVERS	0	0

* Note: Students who have an approved waiver and postively enroll will only show on the enrollment status list as Active on the plan. The approved waiver will not be listed.

WITHDRAWN	NUMBER OF STUDENTS
STUDENTS WITHDRAWN FROM PROCESS	11
STUDENTS DROPPED FROM SHIP	0
NUMBER OF WITHDRAWN STUDENTS	11
STUDENTS WITH MULTIPLE RESULTS	NUMBER OF STUDENTS
DENIED WAIVERS included in ENROLLMENT	0
STUDENTS WITH APPROVED OR DENIED WAIVER & POSITIVE ENROLLMENT OR WITHDRAWN	0
STUDENTS WITH VOID WAIVERS - WITHDRAWN FROM ELIGIBILITY	0
	16

* Total Active Enrollment Elev834 - 5

*Discrepancy with UHC Enrollment - 22 -Currently auditing with carrier

Wichita State University Enrollment and Waiver Statistics Summer 2019 August 14, 2019

ENROLLMENT	NUMBER OF STUDENTS
POSITIVE ENROLLMENTS (through ELEV834)	50
DROPPED ENROLLMENT	21
DISAPPROVED ENROLLMENT	2
DEFAULT ENROLLMENTS	
DENIED WAIVERS	4
STUDENTS DEFAULT ENROLLED	228
ECI ENROLLMENTS	305
Dropped and Disapproved	-23
TOTAL ENROLLMENT	282

WAIVERS	NUMBER OF STUDENTS	Students with an approved or denied waiver and enrolled on SHIP
APPROVED WAIVERS*	121	29
DENIED WAIVERS** Enrollment	4	
PENDING WAIVERS	0	
VOIDED WAIVERS	0	
NUMBER OF SUBMITTED WAIVERS	125	29

* Note: Students who have an approved waiver and postively enroll will only show on the enrollment status list as Active on the plan. The approved waiver will not be listed.

WITHDRAWN	NUMBER OF STUDENTS
STUDENTS WITHDRAWN FROM PROCESS	827
NUMBER OF WITHDRAWN STUDENTS	827
STUDENTS WITH MULTIPLE RESULTS	NUMBER OF STUDENTS
DENIED WAIVERS included in ENROLLMENT	-4
STUDENTS WITH APPROVED OR DENIED WAIVER & POSITIVE ENROLLMENT, DISAPPROVED ENROLLMENT OR WITHDRAWN	-31
STUDENTS WITH VOID WAIVERS & POSITIVE ENROLLMENT	0
STUDENTS OPTED IN ERROR- DROPPED/DISAPPROVED ENROLLMENT	-2
TOTAL STUDENTS PROCESSED	1,197

Wichita State University Waiver Statistics Summer - 2019

Approval/ Disapproval Code	Summer - 2019	Grand Total	Percentage
Approved	121	121	94.53%
Void	3	3	2.34%
Invalid Student Insurance Information	1	1	0.78%
Plan does not provide a combined maximum of \$100,000 for Medical Evacuation and Repatriation	1	1	0.78%
Plan does not provide insured prescription drug coverage	1	1	0.78%
Policy is not active	1	1	0.78%
Grand Total	128	128	

Kansas State System (200118)

2018-19 School Year Utilization as of July 2019

UnitedHealthcare StudentResources

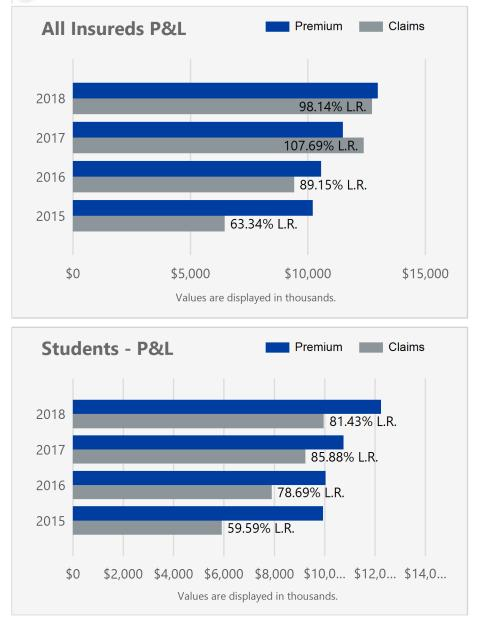
Block: Kansas State System (200118) - School Year: 2018 - Claims as of July 2019 - Report Execution Time: 8/19/2019 3:36:37 PM

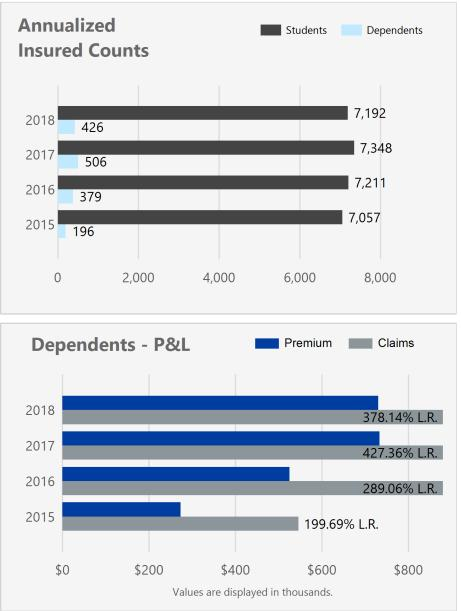
Table of Contents

Section	Report
Overview	Demographics by Age and Gender
Overview	Plan Experience Overview
	Top 10 SR Charge Categories
Claima Danarta	Network Utilization by SR Charge Category
Claims Reports	Network Utilization by Cause Code Category
	Large Claims
Drovidor Doporto	Provider Network Experience
Provider Reports	Top 20 Rendering Providers
Pharmacy	Top 10 PBM Rx Categories
Reports	Prescription Drug Utilization by Tier

Block: Kansas State System (200118) - School Year: 2018 - Claims as of July 2019 - Report Execution Time: 8/19/2019 3:36:37 PM

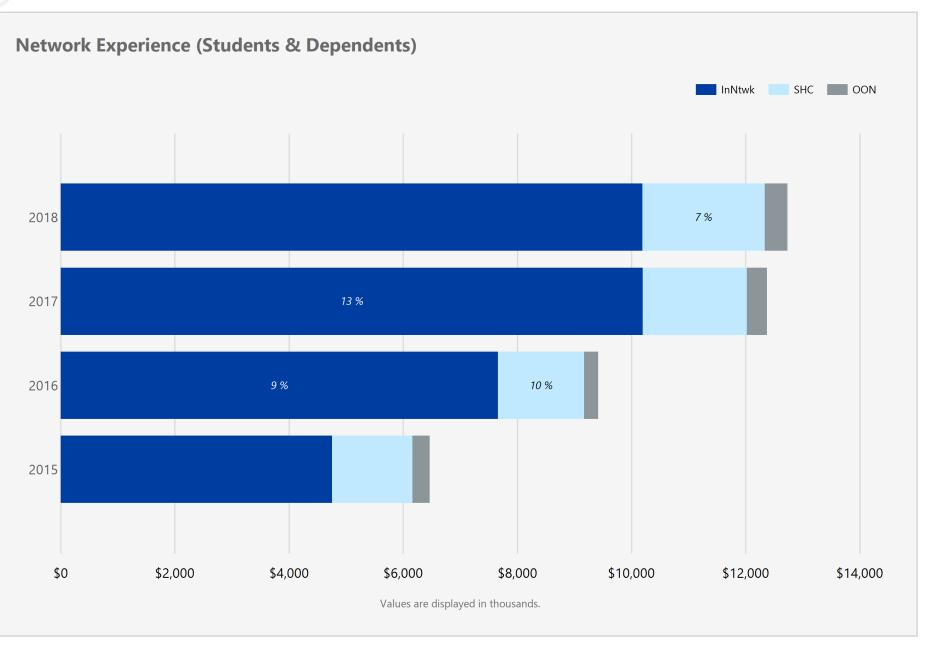
Plan Experience Overview





Block: Kansas State System (200118) - School Year: 2018 - Claims as of July 2019 - Report Execution Time: 8/19/2019 3:36:37 PM

Plan Experience Overview (continued)

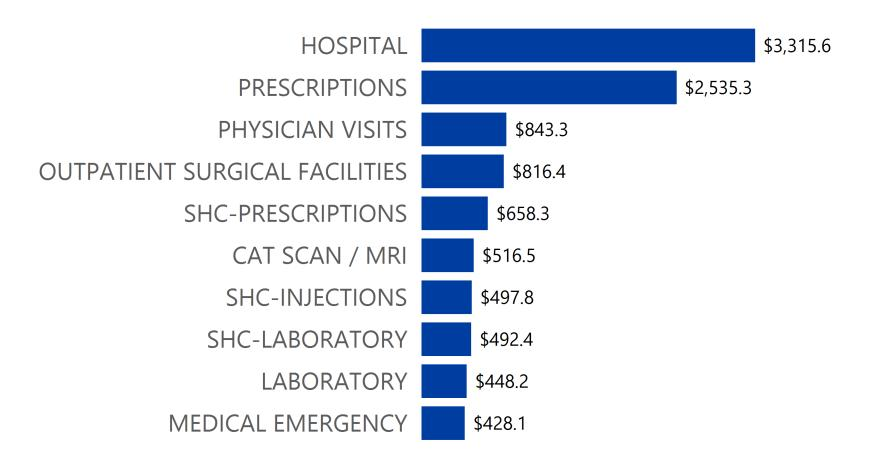


Block: Kansas State System (200118) - School Year: 2018 - Claims as of July 2019 - Report Execution Time: 8/19/2019 3:36:37 PM



Top 10 SR Charge Categories

2018-19 School Year



Values are displayed in thousands.

Block: Kansas State System (200118) - School Year: 2018 - Claims as of July 2019 - Report Execution Time: 8/19/2019 3:36:37 PM

Network Utilization by SR Charge Category

			201	7-18		2018-19			
Charge Type	Charge Description	Claims	Claimed	Deductible	Paid Claims	Claims	Claimed	Deductible	Paid Claims
	Total		\$9,743,012	\$16,419	\$4,062,021		\$9,418,570	\$76,047	\$3,644,280
	HOSPITAL	655	\$8,662,634	\$4,909	\$3,583,501	504	\$8,433,250	\$54,478	\$3,194,851
	INPATIENT SURGERY	166	\$443,161	\$3,153	\$221,290	139	\$422,407	\$2,994	\$216,640
	PHYSICIAN VISITS	641	\$377,348	\$4,969	\$150,726	448	\$220,001	\$12,895	\$77,890
Inpatient-Preferred	ANESTHETIST	124	\$165,775	\$1,872	\$80,812	99	\$171,603	\$2,132	\$90,034
Provider	PROFESSIONAL FEE	215	\$27,343	\$697	\$10,979	177	\$31,682	\$2,646	\$9,973
	HOME HEALTH CARE	21	\$13,499	\$558	\$7,114	9	\$24,302	\$0	\$12,284
	ASSISTANT SURGEON	28	\$45,283	\$260	\$4,812	20	\$18,574	\$903	\$2,055
	MEDICAL EMERGENCY	4	\$7,162	\$0	\$2,323	29	\$96,678	\$0	\$40,499
	INJECTIONS	3	\$807	\$0	\$466	1	\$73	\$0	\$54
	Total		\$17,419,412	\$1,136,100	\$6,223,477		\$17,603,870	\$1,484,300	\$6,477,839
	PRESCRIPTIONS	23,945	\$4,709,409	\$489,388	\$2,116,685	24,755	\$5,455,054	\$605,570	\$2,533,090
	OUTPATIENT SURGICAL FACILITIES	321	\$2,870,428	\$9,069	\$926,327	260	\$2,779,725	\$13,247	\$804,811
	PHYSICIAN VISITS	8,461	\$1,523,825	\$176,728	\$689,029	8,230	\$1,440,231	\$173,298	\$672,750
	LABORATORY	5,276	\$3,024,312	\$143,180	\$587,376	5,030	\$1,971,175	\$198,426	\$421,890
Outpatient-	CAT SCAN / MRI	646	\$1,490,732	\$40,470	\$493,723	665	\$1,572,480	\$78,885	\$508,510
Preferred Provider	MEDICAL EMERGENCY	479	\$1,238,601	\$69,449	\$451,906	467	\$1,214,256	\$144,755	\$375,253
	OUTPATIENT SURGERY	899	\$650,452	\$52,827	\$196,051	903	\$702,972	\$61,362	\$212,054
	INJECTIONS	1,490	\$351,395	\$8,653	\$193,596	1,493	\$375,447	\$10,542	\$202,857
	XRAYS	1,958	\$644,080	\$104,250	\$186,177	1,942	\$698,546	\$145,069	\$170,929
	CHEMOTHERAPY	19	\$229,427	\$0	\$101,706	33	\$548,943	\$857	\$271,857
	ANESTHETIST	230	\$177,159	\$6,092	\$83,121	201	\$178,901	\$10,263	\$79,547
	PHYSIOTHERAPY	1,256	\$287,898	\$33,655	\$81,065	1,171	\$298,242	\$37,356	\$71,409

Block: Kansas State System (200118) - School Year: 2018 - Claims as of July 2019 - Report Execution Time: 8/19/2019 3:36:37 PM

	2017-18					2018-19				
Charge Type	Charge Description	Claims	Claimed	Deductible	Paid Claims	Claims	Claimed	Deductible	Paid Claims	
	SUPPLIES/MISC	138	\$123,469	\$2,341	\$76,133	142	\$158,114	\$4,168	\$96,349	
Outpatient-	HOSPITAL MISCELLANEOUS	14	\$79,180	\$0	\$36,575	18	\$103,800	\$500	\$37,763	
Preferred Provider	ASSISTANT SURGEON	18	\$19,045	\$0	\$4,005	21	\$43,600	\$0	\$3,565	
	RADIATION THERAPY					25	\$62,384	\$0	\$15,203	
	Total		\$1,912,255	\$5	\$1,821,813		\$2,239,921	\$0	\$2,141,981	
	SHC-PRESCRIPTIONS	29	\$580,506	\$0	\$548,831	33	\$691,218	\$0	\$658,314	
	SHC-LABORATORY	55	\$490,646	\$5	\$435,065	55	\$547,812	\$0	\$492,420	
	SHC-INJECTIONS	30	\$433,040	\$0	\$433,040	29	\$497,813	\$0	\$497,849	
	SHC-PHYSICIAN VISITS	24	\$164,871	\$0	\$164,861	29	\$176,408	\$0	\$176,408	
	SHC-MISC	16	\$78,736	\$0	\$78,716	17	\$98,514	\$0	\$98,514	
	SHC-PHYSIOTHERAPY	14	\$58,715	\$0	\$58,624	15	\$89,935	\$0	\$89,935	
	SHC-SURGERY	23	\$44,076	\$0	\$43,885	21	\$56,038	\$0	\$56,038	
	SHC-XRAYS	12	\$33,849	\$0	\$31,992	18	\$38,390	\$0	\$36,160	
Student Health Center	SHC-PSYCHOTHERAPY	11	\$29,045	\$0	\$29,045	13	\$32,591	\$0	\$32,591	
	SHC-ADJUSTMENTS	6	\$552	\$0	\$532	4	\$775	\$0	\$775	
	SHC-CONSULTANT	1	\$28	\$0	\$28	2	\$80	\$0	\$10	
	SHC-DENTAL	1	\$19	\$0	\$19					
	SHC-UNKNOWN	5	\$996	\$0	\$0	9	\$7,399	\$0	\$0	
	GROUP LEDGER BILLING	11	(\$2,824)	\$0	(\$2,824)	12	(\$2,258)	\$0	(\$2,238)	
	SHC-OTHER					1	\$5,116	\$0	\$5,116	
	SHC-STATE MANDATE TAX					1	\$68	\$0	\$68	
	SHC-MEDICAL EMERGENCY					1	\$22	\$0	\$22	
	Total		\$252,436	\$21,173	\$108,928		\$323,092	\$22,241	\$177,450	
Inpatient- NonPreferred	HOSPITAL	60	\$173,829	\$2,907	\$89,270	43	\$199,392	\$5,632	\$120,713	
Provider	ANESTHETIST	26	\$29,468	\$11,084	\$8,064	8	\$9,150	\$5,695	\$468	
	INPATIENT SURGERY	14	\$19,926	\$1,322	\$4,125	4	\$29,921	\$1,948	\$14,957	

	2017-18					2018-19			
Charge Type	Charge Description	Claims	Claimed	Deductible	Paid Claims	Claims	Claimed	Deductible	Paid Claims
	PHYSICIAN VISITS	58	\$20,592	\$3,709	\$3,980	67	\$54,130	\$3,226	\$26,692
Inpatient- PI	MEDICAL EMERGENCY	1	\$2,624	\$0	\$1,889	5	\$7,850	\$353	\$5,472
	REGISTERED NURSE	1	\$941	\$0	\$753				
	PROFESSIONAL FEE	59	\$4,299	\$2,152	\$625	97	\$17,154	\$5,206	\$6,080
NonPreferred Provider	ASSISTANT SURGEON	1	\$702	\$0	\$195	1	\$5,080	\$0	\$3,048
	PRESCRIPTIONS	1	\$56	\$0	\$28				
	HOME HEALTH CARE	2	\$0	\$0	\$0	1	\$395	\$180	\$0
	INJECTIONS					1	\$20	\$0	\$20
	Total		\$649,900	\$131,701	\$173,148		\$491,988	\$111,822	\$132,100
	PHYSICIAN VISITS	822	\$218,817	\$48,308	\$89,718	602	\$199,300	\$51,548	\$65,959
	LABORATORY	398	\$242,490	\$33,511	\$34,800	246	\$127,576	\$22,641	\$26,356
	PHYSIOTHERAPY	376	\$72,506	\$18,867	\$15,153	137	\$18,439	\$9,293	\$2,710
	MEDICAL EMERGENCY	12	\$17,575	\$1,620	\$8,613	4	\$17,929	\$2,007	\$6,907
	HOSPITAL MISCELLANEOUS	3	\$11,051	\$0	\$6,611	3	\$398	\$0	\$318
Outpatient-	PRESCRIPTIONS	23	\$3,967	\$276	\$3,692	17	\$2,739	\$440	\$2,251
NonPreferred	ANESTHETIST	23	\$20,343	\$7,842	\$3,355	31	\$21,395	\$4,877	\$3,768
Provider	OUTPATIENT SURGERY	41	\$19,016	\$4,377	\$3,108	19	\$16,601	\$2,481	\$3,290
	CAT SCAN / MRI	82	\$19,717	\$9,462	\$2,994	72	\$43,099	\$10,298	\$8,024
	OUTPATIENT SURGICAL FACILITIES	4	\$8,630	\$128	\$2,493	5	\$31,247	\$0	\$11,542
	XRAYS	104	\$12,828	\$6,729	\$1,835	110	\$10,619	\$7,992	\$763
	SUPPLIES/MISC	5	\$1,033	\$40	\$553				
INJECT	INJECTIONS	13	\$1,109	\$542	\$181	8	\$485	\$81	\$211
	ASSISTANT SURGEON	1	\$817	\$0	\$42	1	\$2,161	\$163	\$0
	Total		\$2,839	\$0	(\$169,598)		\$8,812	(\$25)	\$8,408
Non Service Charges	CLAIM INTEREST	292	\$2,612	\$0	\$2,612	225	\$8,771	\$0	\$8,771
5	STATE MANDATE TAX	4	\$218	\$0	\$218	1	\$12	\$0	\$12

			201	7-18		2018-19			
Charge Type	Charge Description	Claims	Claimed	Deductible	Paid Claims	Claims	Claimed	Deductible	Paid Claims
	MEDICAL RECORDS	1	\$9	\$0	\$9	1	\$30	\$0	\$30
Non Service	OTHER INSURANCE	61	\$0	\$0	(\$7,096)	38	\$0	\$0	(\$2,479)
Charges	REFUNDS	22	\$0	\$0	(\$9,240)	2	\$0	\$0	(\$100)
	ADJUSTMENTS	372	\$0	\$0	(\$156,101)	191	\$0	(\$25)	\$2,175
	Total		\$352,163	\$29,057	\$156,225		\$416,687	\$47,272	\$148,998
	OTHER	204	\$39,296	\$0	\$39,296	136	\$21,242	\$0	\$21,242
	DURABLE MED/BRACES/APPL	217	\$119,303	\$6,096	\$37,724	235	\$141,221	\$10,918	\$38,328
Other Charges	AMBULANCE	50	\$55,472	\$2,103	\$27,567	50	\$141,177	\$4,813	\$93,315
0	CONSULTANT	180	\$58,952	\$13,262	\$22,839	203	\$63,455	\$18,898	\$20,041
	GROUP LEDGER BILLING	2,121	\$14,106	\$0	\$17,392	2,159	(\$42,519)	\$0	(\$34,464)
	DENTAL	148	\$58,518	\$6,291	\$10,465	127	\$68,735	\$9,495	\$7,455
	URGENT CARE	16	\$6,515	\$1,304	\$941	23	\$23,377	\$3,148	\$3,082
Total			\$30,332,017	\$1,334,455	\$12,376,014		\$30,502,940	\$1,741,656	\$12,731,055

Network Utilization by Cause Code Category

			2017-18						2018-19			
Cause Code Description	Claimants	Claimed	Deductible	Paid	PPO%	OON%	Claimants	Claimed	Deductible	Paid	PPO%	OON%
LEDGER, FEES, RX	39	\$2,001,148	\$0	\$1,858,413	100.00%	0.00%	37	\$2,275,873	\$0	\$2,128,759	100.00%	0.00%
DIAGNOSTIC INFO UNAVAIL.	145	\$1,640,454	\$11,614	\$894,230	97.53%	2.47%	87	\$1,573,103	\$6,743	\$820,126	99.81%	0.19%
ILLNESS OF NEWBORN INFANT	45	\$986,124	\$4,468	\$511,232	100.00%	0.00%	40	\$458,727	\$8,493	\$98,021	96.11%	3.89%
NERVOUS SYS/SENSE ORGANS	538	\$1,189,827	\$51,079	\$502,803	99.15%	0.85%	473	\$927,066	\$59,481	\$299,107	99.73%	0.27%
DIGESTIVE SYSTEM	514	\$2,714,905	\$90,028	\$897,995	98.48%	1.52%	442	\$2,710,129	\$128,873	\$964,272	99.21%	0.79%
MATERNITY	298	\$2,923,116	\$72,396	\$969,329	98.95%	1.05%	237	\$2,911,020	\$104,916	\$910,240	97.99%	2.01%
DISEASES OF THE BLOOD	49	\$1,429,685	\$5,005	\$272,315	92.53%	7.47%	43	\$130,424	\$4,644	\$81,507	37.65%	62.35%
NEOPLASMS/TUMORS	191	\$995,436	\$27,849	\$332,572	99.90%	0.10%	192	\$918,588	\$28,824	\$368,974	82.01%	17.99%
GENITOURINARY SYSTEM	617	\$2,636,251	\$76,921	\$710,320	99.05%	0.95%	627	\$1,140,168	\$108,263	\$369,525	99.48%	0.52%
RESPIRATORY SYSTEM	655	\$1,170,519	\$60,932	\$437,343	98.34%	1.66%	615	\$812,421	\$87,078	\$235,982	98.20%	1.80%
MENTAL DISORDERS	613	\$1,184,044	\$108,261	\$421,788	70.55%	29.45%	579	\$1,022,823	\$120,901	\$414,913	61.24%	38.76%
ROUTINE WELL BABY	99	\$638,629	\$1,739	\$300,504	99.86%	0.14%	75	\$2,201,405	\$18,822	\$511,587	99.99%	0.01%
MUSCULOSKELETAL SYSTEM	638	\$1,257,768	\$95,629	\$381,549	97.36%	2.64%	568	\$1,708,702	\$134,212	\$552,000	97.46%	2.54%
ROUTINE	1213	\$585,768	\$11,870	\$331,659	99.58%	0.42%	1173	\$562,597	\$16,183	\$308,102	99.74%	0.26%
FRACTURES/DISLOCATIONS	87	\$613,549	\$21,491	\$228,954	97.03%	2.97%	81	\$767,806	\$29,224	\$198,880	97.72%	2.28%
CONGENTIAL ANOMALIES	33	\$406,736	\$4,009	\$170,768	100.00%	0.00%	39	\$117,021	\$6,344	\$37,456	100.00%	0.00%
SUPERFICIAL INJURY	58	\$289,597	\$7,309	\$143,356	99.41%	0.59%	58	\$86,884	\$10,243	\$15,442	75.33%	24.67%
CIRCULATORY SYSTEM	167	\$654,384	\$19,190	\$166,631	99.97%	0.03%	180	\$1,521,328	\$32,237	\$816,399	99.81%	0.19%
SKIN/SUBCATANEOUS TISSUE	419	\$500,637	\$33,650	\$129,170	99.74%	0.26%	449	\$430,616	\$52,001	\$136,842	99.01%	0.99%
INTERNAL INJ/OPEN WOUND	141	\$348,133	\$29,238	\$137,500	94.30%	5.70%	144	\$497,812	\$39,088	\$200,552	40.80%	59.20%
SUICIDE/ATTEMPTED SUICIDE	2	\$97,176	\$752	\$33,701	93.85%	6.15%	3	\$38,659	\$3,298	\$14,493	99.37%	0.63%
SPRAINS/STRAINS	100	\$313,695	\$17,470	\$80,800	99.44%	0.56%	80	\$455,616	\$14,646	\$134,553	100.00%	0.00%
INFECTIOUS/PARASITIC	187	\$143,303	\$14,749	\$48,744	99.72%	0.28%	182	\$291,912	\$22,092	\$83,115	100.00%	0.00%

Block: Kansas State System (200118) - School Year: 2018 - Claims as of July 2019 - Report Execution Time: 8/19/2019 3:36:37 PM

			2017-18						2018-19			
Cause Code Description	Claimants	Claimed	Deductible	Paid	PPO%	OON%	Claimants	Claimed	Deductible	Paid	PPO%	OON%
ENDOC/NUTRIT/METAB/IMMUN	203	\$243,734	\$19,134	\$75,456	100.00%	0.00%	216	\$381,105	\$28,678	\$120,857	99.90%	0.10%
ALCOHOLISM	16	\$58,743	\$3,847	\$22,888	100.00%	0.00%	6	\$15,134	\$2,300	\$6,147	100.00%	0.00%
POISONING/EXTERNAL CAUSES	30	\$43,402	\$5,571	\$16,267	93.53%	6.47%	13	\$10,540	\$2,767	\$2,761	100.00%	0.00%
ALLERGY	70	\$36,974	\$8,744	\$13,292	100.00%	0.00%	60	\$56,887	\$8,220	\$17,754	100.00%	0.00%
DENTAL	20	\$32,125	\$6,731	\$11,208	72.06%	27.94%	19	\$33,747	\$9,290	\$7,230	76.49%	23.51%
FOREIGN BODY/BURNS	10	\$21,077	\$1,182	\$3,838	65.65%	34.35%	15	\$5,377	\$2,157	\$1,527	100.00%	0.00%
COMPLICATION OF PREGNANCY	1	\$6,130	\$300	\$2,353	100.00%	0.00%	1	\$69	\$0	\$44	100.00%	0.00%
A.I.D.S.	5	\$8,218	\$1,095	\$2,303	96.46%	3.54%	3	\$4,337	\$599	\$933	100.00%	0.00%
TMJ AND SKELETAL IRREGULA	3	\$838	\$376	\$190	100.00%	0.00%	3	\$1,786	\$75	\$1,233	100.00%	0.00%
DRUG ABUSE	1	\$87	\$25	\$43	100.00%	0.00%	5	\$11,462	\$2,752	\$2,603	100.00%	0.00%
SYMPTOMS/ILL-DEFINED COND, PBM-RX	2938	\$5,215,401	\$521,801	\$2,266,509	99.87%	0.13%	2867	\$6,479,024	\$648,212	\$2,869,119	100.00%	0.00%

Large Claims - \$25,000 Threshold

		2017-18		
Insured Type	Diagnosis Date	Diagnosis	Total Charges	Total Paid
Dependent	5/8/2018	T85618A - BREAKDOWN OTH INTRL PROS DEVC IMPL GFT INIT ENC	\$1,269,348	\$751,994
Dependent	4/25/2018	P284 - OTHER APNEA OF NEWBORN	\$927,445	\$495,785
Dependent	2/9/2018	G935 - COMPRESSION OF BRAIN	\$473,345	\$247,248
Dependent	4/25/2018	Z3801 - SINGLE LIVEBORN INFANT DELIVERED BY CESAREAN	\$225,442	\$114,766
Dependent	4/30/2018	Q250 - PATENT DUCTUS ARTERIOSUS	\$142,289	\$95,033
Dependent	10/2/2017	00010 - PBM CLAIMS	\$88,149	\$61,516
Dependent	11/13/2017	00010 - PBM CLAIMS	\$82,161	\$59,218
Dependent	1/13/2018	J219 - ACUTE BRONCHIOLITIS UNSPECIFIED	\$57,505	\$32,787
Student	2/12/2018	D61818 - OTHER PANCYTOPENIA	\$1,364,886	\$262,652
Student	12/27/2017	C498 - MALIGNANT NEOPLASM OVERLAP SITES CONN SOFT TISS	\$263,549	\$166,224
Student	7/31/2017	J90 - PLEURAL EFFUSION NOT ELSEWHERE CLASSIFIED	\$291,277	\$150,067
Student	11/12/2017	T1490XA - INJURY UNSPECIFIED INITIAL ENCOUNTER	\$155,400	\$94,949
Student	8/2/2017	00010 - PBM CLAIMS	\$115,571	\$89,536
Student	8/15/2017	00010 - PBM CLAIMS	\$116,523	\$86,683
Student	9/7/2017	N179 - ACUTE KIDNEY FAILURE UNSPECIFIED	\$836,563	\$83,844
Student	1/4/2018	00010 - PBM CLAIMS	\$111,906	\$83,366
Student	6/14/2018	N6459 - OTHER SIGNS AND SYMPTOMS IN BREAST	\$140,566	\$70,237
Student	2/20/2018	00010 - PBM CLAIMS	\$94,198	\$69,033

		2018-19		
Insured Type	Diagnosis Date	Diagnosis	Total Charges	Total Paid
Dependent	8/27/2018	T8501XA - BREAKDOWN VENTRICULAR INTRACRAN SHUNT INIT ENC	\$1,210,952	\$649,866
Dependent	8/27/2018	Z982 - PRESENCE OF CEREBROSPINAL FLUID DRAINAGE DEVICE	\$565,518	\$226,541
Dependent	10/3/2018	Z3801 - SINGLE LIVEBORN INFANT DELIVERED BY CESAREAN	\$945,178	\$119,428
Dependent	12/21/2018	Z3800 - SINGLE LIVEBORN INFANT DELIVERED VAGINALLY	\$344,432	\$112,779
Dependent	8/3/2018	M0820 - JUVENILE RA WITH SYSTEMIC ONSET UNSPECIFIED SITE	\$171,633	\$110,967
Dependent	5/22/2019	Z3831 - TWIN LIVEBORN INFANT DELIVERED BY CESAREAN	\$306,588	\$104,845
Dependent	8/7/2018	00010 - PBM CLAIMS	\$95,850	\$69,985
Dependent	9/12/2018	P229 - RESPIRATORY DISTRESS OF NEWBORN UNSPECIFIED	\$300,970	\$62,956
Dependent	5/22/2019	Z3801 - SINGLE LIVEBORN INFANT DELIVERED BY CESAREAN	\$259,347	\$61,850
Dependent	10/11/2018	F3162 - BIPOLAR DISORDER CURRENT EPISODE MIXED MODERATE	\$105,922	\$54,438
Dependent	8/7/2018	00010 - PBM CLAIMS	\$53,563	\$34,901
Dependent	9/21/2018	00010 - PBM CLAIMS	\$54,547	\$34,088
Dependent	8/3/2018	D709 - NEUTROPENIA UNSPECIFIED	\$33,650	\$27,181
Dependent	4/28/2018	098713 - HUMAN IMMUNODEFICIENCY VIRUS DZ COMP PG 3RD TRI	\$44,407	\$26,798
s as of July 2	010 Popor	t Execution Time: 8/19/20	10 2.26.27 DM	Λ

Block: Kansas State System (200118) - School Year: 2018 - Claims as of July 2019 - Report Execution Time: 8/19/2019 3:36:37 PM

		2017-18		
Insured Type	Diagnosis Date	Diagnosis	Total Charges	Total Paid
Student	8/15/2017	K5080 - CROHNS DISEASE SMALL & LARGE INTESTINE W/O COMP	\$232,317	\$68,146
Student	8/2/2017	N2889 - OTHER SPECIFIED DISORDERS OF KIDNEY AND URETER	\$81,397	\$68,140
Student	8/21/2017	00010 - PBM CLAIMS	\$82,707	\$57,927
Student	9/9/2017	00010 - PBM CLAIMS	\$78,639	\$57,799
Student	3/20/2018	S82892A - OTH FRACTURE LT LOWER LEG INIT ENC CLOS FRACTURE	\$96,323	\$57,517
Student	8/3/2017	00010 - PBM CLAIMS	\$92,410	\$56,804
Student	10/10/2017	00010 - PBM CLAIMS	\$71,494	\$52,766
Student	9/11/2017	00010 - PBM CLAIMS	\$69,641	\$52,354
Student	8/3/2017	K5090 - CROHNS DISEASE UNS WITHOUT COMPLICATIONS	\$181,062	\$52,112
Student	1/30/2018	S72322A - DSPL TRNS FX SHAFT LT FEMUR INITIAL ENC CLOS FX	\$63,388	\$48,144
Student	9/7/2017	00010 - PBM CLAIMS	\$64,812	\$47,524
Student	4/30/2018	Q251 - COARCTATION OF AORTA	\$94,563	\$46,690
Student	8/23/2017	T8611 - KIDNEY TRANSPLANT REJECTION	\$135,271	\$46,068
Student	11/22/2017	00010 - PBM CLAIMS	\$62,535	\$43,890
Student	10/18/2017	00010 - PBM CLAIMS	\$60,125	\$42,259
Student	9/2/2017	00010 - PBM CLAIMS	\$59,759	\$41,754
Student	8/30/2017	00010 - PBM CLAIMS	\$50,182	\$36,469
Student	8/3/2017	G43711 - CHRONIC MIGRAINE W/O AURA INTRACT W/STAT MIGR	\$109,539	\$36,071
Student	9/4/2017	00010 - PBM CLAIMS	\$44,823	\$34,213
Student	8/8/2017	D352 - BENIGN NEOPLASM OF PITUITARY GLAND	\$87,951	\$34,135
Student	4/28/2018	T1491XA - SUICIDE ATTEMPT INITIAL ENCOUNTER	\$97,176	\$33,701
Student	1/10/2018	F509 - EATING DISORDER UNSPECIFIED	\$65,552	\$32,823
Student	9/25/2017	M47817 - SPONDYLOSIS W/O MYELOPATH/RADICULPATHY LS RGN	\$153,758	\$31,625

		2018-19		
Insured Type	Diagnosis Date	Diagnosis	Total Charges	Total Paid
Student	8/2/2018	I2782 - CHRONIC PULMONARY EMBOLISM	\$320,804	\$226,450
Student	2/22/2019	I2699 - OTH PULMONARY EMBOLISM W/O ACUTE COR PULMONALE	\$280,177	\$204,307
Student	1/11/2019	I619 - NONTRAUMATIC INTRACEREBRAL HEMORRHAGE UNS	\$315,549	\$193,730
Student	3/15/2019	K8050 - CALCULUS BD W/O CHOLANGITIS/CHOLECY ST W/O OBST	\$277,415	\$130,712
Student	8/1/2018	00010 - PBM CLAIMS	\$148,152	\$125,730
Student	4/19/2019	Z5112 - ENCOUNTER FOR ANTINEOPLASTIC IMMUNOTHERAPY	\$168,871	\$109,348
Student	8/6/2018	00010 - PBM CLAIMS	\$129,862	\$99,134
Student	9/20/2018	00010 - PBM CLAIMS	\$133,500	\$97,900
Student	8/6/2018	00010 - PBM CLAIMS	\$119,831	\$86,070
Student	9/5/2018	00010 - PBM CLAIMS	\$108,173	\$80,188
Student	8/28/2018	00010 - PBM CLAIMS	\$105,427	\$77,691
Student	5/9/2019	D496 - NEOPLASM OF UNSPECIFIED BEHAVIOR OF BRAIN	\$132,752	\$75,311
Student	12/29/2018	S36031A - MODERATE LACERATION OF SPLEEN INITIAL ENCOUNTER	\$89,400	\$73,198
Student	4/27/2017	K6289 - OTHER SPECIFIED DISEASES OF ANUS AND RECTUM	\$206,069	\$70,437
Student	8/30/2018	00010 - PBM CLAIMS	\$96,129	\$68,870
Student	10/18/2018	00010 - PBM CLAIMS	\$88,170	\$65,772
Student	2/7/2019	M1611 - UNILATERAL PRIMARY OSTEOARTHRITIS RIGHT HIP	\$145,109	\$63,712
Student	11/21/2018	G35 - MULTIPLE SCLEROSIS	\$213,307	\$61,696
Student	3/27/2018	O280 - ABNORM HEMATOLOGICAL FIND ANTENATAL SCR MOTHER	\$122,797	\$60,790
Student	11/3/2018	00010 - PBM CLAIMS	\$79,084	\$58,448

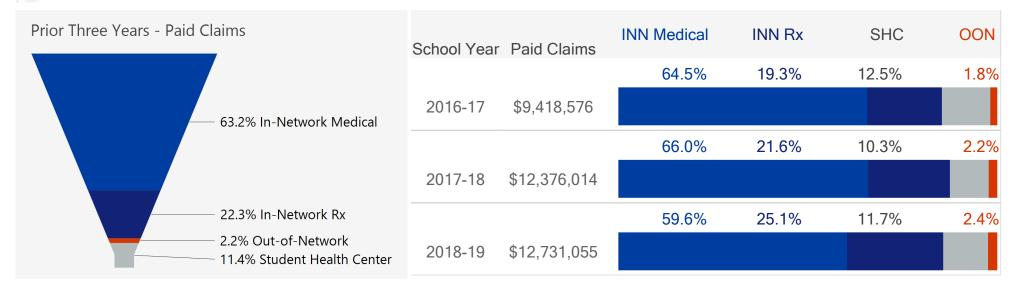
2017-18						
Insured Type	Diagnosis Date	Diagnosis	Total Charges	Total Paid		
Student	9/20/2017	00010 - PBM CLAIMS	\$39,024	\$30,065		
Student	9/18/2017	K50811 - CROHNS DZ SMALL & LARGE INTEST W/RECTAL BLEED	\$55,989	\$29,107		
Student	8/3/2017	S8991XA - UNS INJURY RT LOWER LEG INITIAL ENCOUNTER	\$43,646	\$28,821		
Student	2/4/2018	R45851 - SUICIDAL IDEATIONS	\$57,015	\$28,404		
Student	3/21/2018	L0291 - CUTANEOUS ABSCESS UNSPECIFIED	\$208,036	\$26,840		
Student	12/2/2017	N202 - CALCULUS OF KIDNEY WITH CALCULUS OF URETER	\$46,634	\$26,353		
Student	9/11/2017	00010 - PBM CLAIMS	\$37,840	\$26,080		
Student	10/18/2017	I129 - HYPERTENSIVE CKD W/STAGE 1-4 CKD OR UNS CKD	\$33,804	\$25,664		
Student	12/26/2017	M5126 - OTH INTERVERTEBRAL DISC DISPLACEMENT LUMBAR RGN	\$53,797	\$25,201		

		2018-19		
Insured Type	Diagnosis Date	Diagnosis	Total Charges	Total Paid
Student	1/26/2019	S82041B - DSPL COMMNT FX RT PATELLA INIT OPEN TYPE I/II	\$228,131	\$53,412
Student	1/3/2019	C55 - MALIGNANT NEOPLASM OF UTERUS PART UNSPECIFIED	\$111,771	\$52,741
Student	9/6/2018	00010 - PBM CLAIMS	\$71,463	\$51,145
Student	8/8/2018	00010 - PBM CLAIMS	\$71,891	\$50,548
Student	5/24/2019	C8121 - MC HODGKIN LYMPHOMA LYMPH NODES HEAD FACE & NECK	\$68,026	\$49,208
Student	9/5/2018	00010 - PBM CLAIMS	\$64,933	\$49,042
Student	2/13/2019	I671 - CEREBRAL ANEURYSM NONRUPTURED	\$183,156	\$48,922
Student	8/4/2018	C549 - MALIGNANT NEOPLASM OF CORPUS UTERI UNSPECIFIED	\$92,433	\$43,527
Student	9/14/2018	K51919 - ULCERATIVE COLITIS UNS W/UNS COMPLICATIONS	\$152,925	\$40,806
Student	11/14/2018	00010 - PBM CLAIMS	\$58,150	\$38,385
Student	4/18/2018	F332 - MAJ DEPRESS D/O RECURRENT SEV W/O PSYCH FEATURES	\$81,838	\$36,028
Student	9/11/2018	00010 - PBM CLAIMS	\$52,084	\$35,528
Student	10/25/2018	00010 - PBM CLAIMS	\$50,232	\$34,027
Student	8/1/2018	R197 - DIARRHEA UNSPECIFIED	\$36,759	\$32,949
Student	8/10/2018	00010 - PBM CLAIMS	\$46,870	\$31,054
Student	10/11/2018	00010 - PBM CLAIMS	\$44,113	\$28,365
Student	9/18/2018	D134 - BENIGN NEOPLASM OF LIVER	\$60,220	\$28,260
Student	8/14/2018	K5000 - CROHNS DISEASE SMALL INTESTINE W/O COMP	\$50,585	\$27,244
Student	12/14/2018	D241 - BENIGN NEOPLASM OF RIGHT BREAST	\$42,694	\$25,919
Student	4/10/2019	D6481 - ANEMIA DUE TO ANTINEOPLASTIC CHEMOTHERAPY	\$32,060	\$25,393

		2018-19		
Insured Type	Diagnosis Date	Diagnosis	Total Charges	Total Paid
Student	4/9/2019	C23 - MALIGNANT NEOPLASM OF GALLBLADDER	\$53,908	\$25,055
Student	10/30/2018	N200 - CALCULUS OF KIDNEY	\$58,699	\$25,050
Student	9/6/2018	S83411A - SPRAIN MED COLLATERAL LIGAMENT RT KNEE INITIAL	\$56,045	\$25,012

Block: Kansas State System (200118) - School Year: 2018 - Claims as of July 2019 - Report Execution Time: 8/19/2019 3:36:37 PM Confidential Property of UnitedHealth Group. Recipient shall be liable for using and protecting from further disclosure or misuse, consistent with applicable law.

Provider Network Experience



	2018-19 Paid Claims Excludes Rx, SHC and Uncategorized		Paid Claims	INN	OON	Claim Count	INN	OON
Excludes Rx, SHC a	and Uncategorized			95.4%	4.6%		92.7%	7.3%
	- 3.0% Out-of-Network	Admissions	\$1,151,055			232		
				89.0%	11.0%		92.8%	7.2%
		Physician Visits	\$843,291			9,347		
				97.3%	2.7%		94.4%	5.6%
	– 97.0% In-Network	All Other Medical	\$5,901,981			13,913		
				99.9%	0.1%		99.9%	0.1%
		Prescriptions	\$2,535,341			24,772		
		SHC and Uncategorized	\$2,299,387			3,651		

Block: Kansas State System (200118) - School Year: 2018 - Claims as of July 2019 - Report Execution Time: 8/19/2019 3:36:37 PM

Top 20 Rendering Providers

2018-19 School Year

Provider Name (Last 4 Digits of TaxID)	Paid Claims	INN	OON	Claimant Count	INN	OON
OPTUMRX (9999)	\$2,548,556	100.0%	0.0%	2710	100.0%	0.0%
MIDWEST DIVISON - OPRMC LLC (3116)	\$846,065	100.0%	0.0%	24	100.0%	4.2%
UNIVERSITY OF KANSAS HOSPITAL AUTHO (2402)	\$845,394	97.9%	2.1%	195	97.9%	13.3%
LAWRENCE MEMORIAL HOSPITAL (3703)	\$753,166	98.9%	1.1%	366	98.4%	7.4%
LUCILE SALTER PACKARD CHILDREN'S HO (3859)	\$740,308	100.0%	0.0%	1	100.0%	0.0%
VIA CHRISTI HOSPITAL MANHATTAN INC (6704)	\$423,598	100.0%	0.0%	164	94.5%	11.0%
CHILDREN'S MERCY HOSPITAL (5373)	\$227,969	100.0%	0.0%	38	97.4%	10.5%
BAYLOR REGIONAL MEDICAL CENTER AT G (7119)	\$200,953	100.0%	0.0%	1	100.0%	0.0%
ASCENSION VIA CHRISTI HOSPITAL MANH (6704)	\$180,281	100.0%	0.0%	93	91.4%	12.9%
WESLEY MEDICAL CENTER LLC (2545)	\$162,452	100.0%	0.0%	84	86.9%	16.7%
HAYS MEDICAL CENTER INC (9088)	\$131,959	100.0%	0.0%	41	95.1%	9.8%
THE CLEVELAND CLINIC FOUNDATION (4585)	\$130,834	100.0%	0.0%	3	100.0%	0.0%
UCSD MEDICAL CENTER (9494)	\$117,396	100.0%	0.0%	1	100.0%	0.0%
CEDARS-SINAI MEDICAL CENTER (4600)	\$104,295	100.0%	0.0%	2	100.0%	0.0%
TRAVIS KOENEKE (1579)	\$75,374	100.0%	0.0%	3	100.0%	0.0%
SUMMA HEALTH SYSTEM (4755)	\$74,066	100.0%	0.0%	1	100.0%	0.0%
SHAWNEE MISSION MEDICAL CENTER INC (7331)	\$68,946	100.0%	0.0%	33	97.0%	6.1%
STORMONT-VAIL HEALTHCARE INC (3789)	\$60,725	54.7%	45.3%	18	77.8%	22.2%
UCSD MEDICAL CENTER (9494)	\$60,206	100.0%	0.0%	1	100.0%	0.0%
MANHATTAN SURGICAL HOSPITAL LLC (2466)	\$56,828	100.0%	0.0%	25	96.0%	4.0%

Block: Kansas State System (200118) - School Year: 2018 - Claims as of July 2019 - Report Execution Time: 8/19/2019 3:36:37 PM

Top 10 PBM Rx Categories

Total MembersMembers Utilizing Rx9,7932,659% Members/Utilizing Rx25

Claimant Paid **Drug Name** Tier Script Count Count Co Pay Claims AMPHETAMINE/DEXTROAMPHETAMINE 1 426 78 \$5,891 \$14,058 352 59 \$4,016 \$11,808 AMPHETAMINE/DEXTROAMPHETAMINE 1 234 52 \$2,107 \$39 ESCITALOPRAM OXALATE 1 1 93 AMOXICILLIN 77 \$516 \$17 64 PREDNISONE 1 87 \$319 \$42 **AZITHROMYCIN** 1 79 72 \$806 \$172 HYDROCODONE/ACETAMINOPHEN 67 \$21 1 76 \$272 **AZITHROMYCIN** 1 74 64 \$801 \$80 \$885 AMOXICILLIN/CLAVULANATE POTASSIUM 1 65 58 \$557 AMOXICILLIN 1 56 50 \$367 \$57

Top Therapeutic Classes by Claimant Count

Drug Name	Tier	Claimant Count	Co Pay	Paid Claims	Therapeutic Class	Claimant Count	Co Pay	Paid Claims
HUMIRA PEN	2	5	\$26,920	\$203,645	SYSTEMIC CONTRACEPTIVES	223	\$2,644	\$47,703
TECFIDERA	2	2	\$12,638	\$147,602	PSYCHOSTIMULANTS-ANTIDEPRESSANTS	216	\$19,406	\$18,662
XYREM	3	1	\$4,759	\$124,993	SYSTEMIC CONTRACEPTIVES	161	\$1,685	\$41,675
GILENYA	3	1	\$6,325	\$99,129	GLUCOCORTICOIDS	155	\$5,863	\$23,931
PROMACTA	3	1	\$6,350	\$80,188	SYSTEMIC CONTRACEPTIVES	151	\$1,298	\$33,769
SIMPONI	2	1	\$6,175	\$69,624	PSYCHOSTIMULANTS-ANTIDEPRESSANTS	148	\$8,611	\$6,224
HUMIRA PEN	2	2	\$6,044	\$58,981	PENICILLINS	136	\$1,675	\$718
TALTZ	3	1	\$6,325	\$58,448	AMPHETAMINE PREPARATIONS	112	\$37,460	\$98,157
TECFIDERA	2	1	\$984	\$53,465	NARCOTIC ANALGESICS	112	\$738	\$99
SIMPONI	2	1	\$6,326	\$47,248	ANTIARTHRITICS	96	\$36,882	\$232,160

Block: Kansas State System (200118) - School Year: 2018 - Claims as of July 2019 - Report Execution Time: 8/19/2019 3:36:37 PM

Confidential Property of UnitedHealth Group. Recipient shall be liable for using and protecting from further disclosure or misuse, consistent with applicable law.

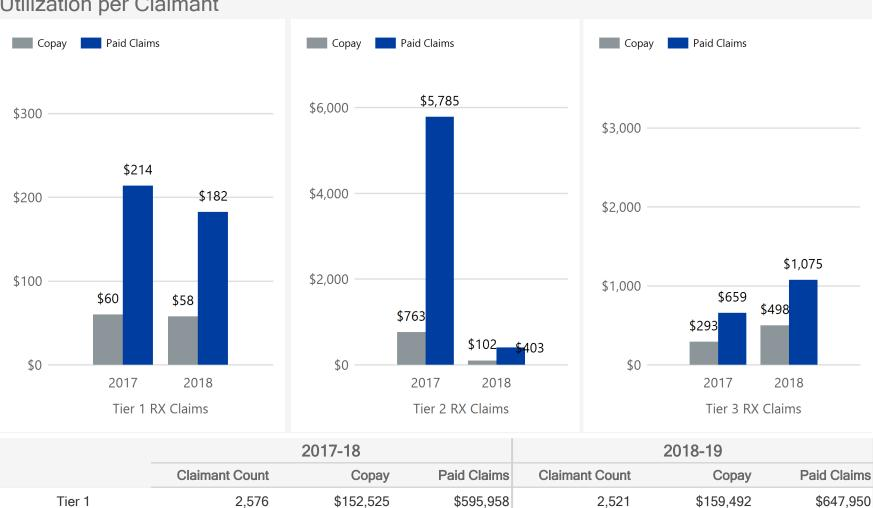
RX Demographics

Prescription Drug Utilization by Tier

311

355

29



Utilization per Claimant

Tier 2

Tier 3

Student Health Center*

*Count of ledger batches for ledger-billed schools.

Block: Kansas State System (200118) - School Year: 2018 - Claims as of July 2019 - Report Execution Time: 8/19/2019 3:36:37 PM

\$180,832

\$152,799

\$0

Confidential Property of UnitedHealth Group. Recipient shall be liable for using and protecting from further disclosure or misuse, consistent with applicable law.

\$1,044,050

\$469,612

\$548,831

324

457

33

\$206,776

\$230,432

\$0

\$1,009,316

\$858,932

\$658,314

Premium & Paid Claims as of 8/1/2019

Kansas State System (200118)

Client	Policy Year	Insured Type	Policy Option		
nporia State University	2016-17	All		laims \$192.56K	
,				ит \$448.16К	
				atio 43.0%	
	2017-18	All		laims \$285.14K	
	2017 10			um \$544.63K	
				atio 52.4%	
	2018-19	All		laims \$230.21K	
	2010-19	All		um \$586.90K	
				atio 39.2%	
rt Hays State University	2016-17	All		laims \$299.84K	
ort Hays State University	2010-17	All			
				um \$355.10K	
				84.4%	
	2017-18	All		laims \$243.94K	
				um \$407.09K	
			L	59.9%	
	2018-19	All	All P	laims \$348.20K	
			P	um \$466.73K	
			L	atio 74.6%	
nsas State University	2016-17	All	All P	laims \$2,487.31K	
			P	um \$2,745.02K	
			L	atio 90.6%	
	2017-18	All	All P	laims \$3,047.78K	
			P	um \$2,938.56K	
				atio 103.7%	
	2018-19	All		laims \$3,745.42K	
				um \$3,293.06K	
				atio 113.7%	
ttsburg State University	2016-17	All		laims \$217.78K	
isourg state oniversity	2010 17			um \$359.91K	
				atio 60.5%	
	2017 19	All			
	2017-18	All		laims \$204.30K	
				um \$375.57K	
				satio 54.4%	
	2018-19	All		laims \$139.58K	
				um \$400.54K	
				atio 34.8%	
iversity of Kansas	2016-17	All		laims \$3,993.66K	
			P	um \$4,258.12K	
			L	atio 93.8%	
	2017-18	All	All P	laims	\$6,000.96K
			P	um \$4,509.28K	
			L	atio 133.1%	
	2018-19	All	All P	laims	\$5,773.45K
					\$5,079.42K
				atio 113.7%	

Kansas State System (200118) Utilization as of 8/1/2019 Confidential Property of UnitedHealth Group. Recipient Shall be liable for using and protecting from further disclosure or misuse, consistent with applicable law.

Premium & Paid Claims as of 8/1/2019

Kansas State System (200118)

			Policy															
Client		Insured Type																
University of Kansas - Medical Center	2016-17	All	All	Premium			\$854.31K											
Medical Center				Loss Ratio	106.1%													
	2017-18	All	All	Paid Claims				9	51,670.75K									
				Premium			\$1,	088.08K										
				Loss Ratio	153.5%													
	2018-19	All	All	Paid Claims					\$1,721.11K									
				Premium			\$	1,175.93K										
				Loss Ratio	146.4%													
/ichita State University 2016-17 All All Paid			Paid Claims				\$1,320.79K											
				Premium				\$1,5	44.47K									
				Loss Ratio	85.5%													
	2017-18	All	All	Paid Claims			\$923.15	<										
				Premium				\$1	,629.52K									
				Loss Ratio	56.7%													
	2018-19	All	All	Paid Claims			\$773.08K											
				Premium					\$1,970	.15K								
				Loss Ratio	39.2%													
					\$0K	\$500K	\$1,000K	\$1,500K	\$2,000K	\$2,500K	\$3,000K	\$3,500K	\$4,000K	\$4,500K	\$5,000K	\$5,500K	\$6,000K	\$6,500K

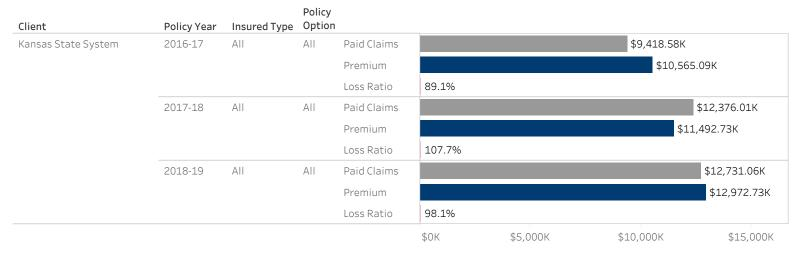
Kansas State System (200118) Utilization as of 8/1/2019 Confidential Property of UnitedHealth Group. Recipient Shall be liable for using and protecting from further disclosure or misuse, consistent with applicable law.

Premium & Paid Claims as of 8/1/2019

Kansas State System (200118)

Paid ClaimsPremiumLoss Ratio

Group Name (Number) Kansas State System (20..



Kansas State System (200118) Utilization as of 8/1/2019

Wichita State University (180) (COL)

2018-19 School Year Utilization as of July 2019

UnitedHealthcare StudentResources

Client: Wichita State University (180) (COL) - School Year: 2018 - Claims as of July 2019 - Report Execution Time: 8/19/2019 1:50:14 PM

		2017-18		
Insured Type	Diagnosis Date	Diagnosis	Total Charges	Total Paid
Student	8/2/2017	N2889 - OTHER SPECIFIED DISORDERS OF KIDNEY AND URETER	\$81,397	\$68,140
Student	4/30/2018	Q251 - COARCTATION OF AORTA	\$94,563	\$46,690

		2018-19		
Insured Type	Diagnosis Date	Diagnosis	Total Charges	Total Paid
Student	8/30/2018	00010 - PBM CLAIMS	\$96,129	\$68,870
Student	2/7/2019	M1611 - UNILATERAL PRIMARY OSTEOARTHRITIS RIGHT HIP	\$145,109	\$63,712

Client: Wichita State University (180) (COL) - School Year: 2018 - Claims as of July 2019 - Report Execution Time: 8/19/2019 1:50:14 PM Confidential Property of UnitedHealth Group. Recipient shall be liable for using and protecting from further disclosure or misuse, consistent with applicable law.

Emporia State University (197) (COL)

2018-19 School Year Utilization as of July 2019

UnitedHealthcare StudentResources

Client: Emporia State University (197) (COL) - School Year: 2018 - Claims as of July 2019 - Report Execution Time: 8/19/2019 2:13:30 PM

	2017-18					2018-19				
Insured Type	Diagnosis Date	Diagnosis	Total Charges	Total Paid		Insured Type	Diagnosis Date	Diagnosis	Total Charges	Total Paid
Student	1/30/2018	S72322A - DSPL TRNS FX SHAFT LT FEMUR INITIAL ENC CLOS FX	\$63,388	\$48,144	-	Student	1/26/2019	S82041B - DSPL COMMNT FX RT PATELLA INIT OPEN TYPE I/II	\$228,131	\$53,412

Client: Emporia State University (197) (COL) - School Year: 2018 - Claims as of July 2019 - Report Execution Time: 8/19/2019 2:13:30 PM Confidential Property of UnitedHealth Group. Recipient shall be liable for using and protecting from further disclosure or misuse, consistent with applicable law.

Kansas State University (470) (COL)

2018-19 School Year Utilization as of July 2019

UnitedHealthcare StudentResources

Client: Kansas State University (470) (COL) - School Year: 2018 - Claims as of July 2019 - Report Execution Time: 8/19/2019 2:16:43 PM

		2017-18		
Insured Type	Diagnosis Date	Diagnosis	Total Charges	Total Paid
Student	12/27/2017	C498 - MALIGNANT NEOPLASM OVERLAP SITES CONN SOFT TISS	\$263,549	\$166,224
Student	11/12/2017	T1490XA - INJURY UNSPECIFIED INITIAL ENCOUNTER	\$155,400	\$94,949
Student	9/7/2017	N179 - ACUTE KIDNEY FAILURE UNSPECIFIED	\$836,563	\$83,844
Student	8/3/2017	00010 - PBM CLAIMS	\$92,410	\$56,804
Student	8/23/2017	T8611 - KIDNEY TRANSPLANT REJECTION	\$135,271	\$46,068
Student	11/22/2017	00010 - PBM CLAIMS	\$62,535	\$43,890
Student	10/18/2017	00010 - PBM CLAIMS	\$60,125	\$42,259
Student	9/4/2017	00010 - PBM CLAIMS	\$44,823	\$34,213
Student	8/8/2017	D352 - BENIGN NEOPLASM OF PITUITARY GLAND	\$87,951	\$34,135
Student	9/18/2017	K50811 - CROHNS DZ SMALL & LARGE INTEST W/RECTAL BLEED	\$55,989	\$29,107
Student	12/2/2017	N202 - CALCULUS OF KIDNEY WITH CALCULUS OF URETER	\$46,634	\$26,353
Student	10/18/2017	I129 - HYPERTENSIVE CKD W/STAGE 1-4 CKD OR UNS CKD	\$33,804	\$25,664
Student	12/26/2017	M5126 - OTH INTERVERTEBRAL DISC DISPLACEMENT LUMBAR RGN	\$53,797	\$25,201

		2018-19		
Insured Type	Diagnosis Date	Diagnosis	Total Charges	Total Paid
Dependent	8/3/2018	M0820 - JUVENILE RA WITH SYSTEMIC ONSET UNSPECIFIED SITE	\$171,633	\$110,967
Dependent	4/28/2018	098713 - HUMAN IMMUNODEFICIENCY VIRUS DZ COMP PG 3RD TRI	\$44,407	\$26,798
Student	2/22/2019	I2699 - OTH PULMONARY EMBOLISM W/O ACUTE COR PULMONALE	\$280,177	\$204,307
Student	1/11/2019	I619 - NONTRAUMATIC INTRACEREBRAL HEMORRHAGE UNS	\$315,549	\$193,730
Student	8/6/2018	00010 - PBM CLAIMS	\$119,831	\$86,070
Student	9/5/2018	00010 - PBM CLAIMS	\$108,173	\$80,188
Student	5/9/2019	D496 - NEOPLASM OF UNSPECIFIED BEHAVIOR OF BRAIN	\$132,752	\$75,311
Student	10/18/2018	00010 - PBM CLAIMS	\$88,170	\$65,772
Student	1/3/2019	C55 - MALIGNANT NEOPLASM OF UTERUS PART UNSPECIFIED	\$111,771	\$52,741
Student	9/6/2018	00010 - PBM CLAIMS	\$71,463	\$51,145
Student	5/24/2019	C8121 - MC HODGKIN LYMPHOMA LYMPH NODES HEAD FACE & NECK	\$68,026	\$49,208
Student	8/4/2018	C549 - MALIGNANT NEOPLASM OF CORPUS UTERI UNSPECIFIED	\$92,433	\$43,527
Student	9/11/2018	00010 - PBM CLAIMS	\$52,084	\$35,528
Student	9/18/2018	D134 - BENIGN NEOPLASM OF LIVER	\$60,220	\$28,260
Student	4/10/2019	D6481 - ANEMIA DUE TO ANTINEOPLASTIC CHEMOTHERAPY	\$32,060	\$25,393

Client: Kansas State University (470) (COL) - School Year: 2018 - Claims as of July 2019 - Report Execution Time: 8/19/2019 2:16:43 PM

University of Kansas (471) (COL)

2018-19 School Year Utilization as of July 2019

UnitedHealthcare StudentResources

Client: University of Kansas (471) (COL) - School Year: 2018 - Claims as of July 2019 - Report Execution Time: 8/19/2019 2:26:32 PM

		2017-18		
Insured Type	Diagnosis Date	Diagnosis	Total Charges	Total Paid
Dependent	5/8/2018	T85618A - BREAKDOWN OTH INTRL PROS DEVC IMPL GFT INIT ENC	\$1,269,348	\$751,994
Dependent	4/25/2018	P284 - OTHER APNEA OF NEWBORN	\$927,445	\$495,785
Dependent	2/9/2018	G935 - COMPRESSION OF BRAIN	\$473,345	\$247,248
Dependent	4/25/2018	Z3801 - SINGLE LIVEBORN INFANT DELIVERED BY CESAREAN	\$225,442	\$114,766
Dependent	4/30/2018	Q250 - PATENT DUCTUS ARTERIOSUS	\$142,289	\$95,033
Student	2/12/2018	D61818 - OTHER PANCYTOPENIA	\$1,364,886	\$262,652
Student	8/2/2017	00010 - PBM CLAIMS	\$115,571	\$89,536
Student	1/4/2018	00010 - PBM CLAIMS	\$111,906	\$83,366
Student	6/14/2018	N6459 - OTHER SIGNS AND SYMPTOMS IN BREAST	\$140,566	\$70,237
Student	2/20/2018	00010 - PBM CLAIMS	\$94,198	\$69,033
Student	8/15/2017	K5080 - CROHNS DISEASE SMALL & LARGE INTESTINE W/O COMP	\$232,317	\$68,146
Student	8/21/2017	00010 - PBM CLAIMS	\$82,707	\$57,927
Student	3/20/2018	S82892A - OTH FRACTURE LT LOWER LEG INIT ENC CLOS FRACTURE	\$96,323	\$57,517
Student	10/10/2017	00010 - PBM CLAIMS	\$71,494	\$52,766
Student	9/11/2017	00010 - PBM CLAIMS	\$69,641	\$52,354
Student	8/3/2017	K5090 - CROHNS DISEASE UNS WITHOUT COMPLICATIONS	\$181,062	\$52,112
Student	9/2/2017	00010 - PBM CLAIMS	\$59,759	\$41,754
Student	8/3/2017	G43711 - CHRONIC MIGRAINE W/O AURA INTRACT W/STAT MIGR	\$109,539	\$36,071

		2018-19		
Insured Type	Diagnosis Date	Diagnosis	Total Charges	Total Paid
Dependent	8/27/2018	T8501XA - BREAKDOWN VENTRICULAR INTRACRAN SHUNT INIT ENC	\$1,210,952	\$649,866
Dependent	8/27/2018	Z982 - PRESENCE OF CEREBROSPINAL FLUID DRAINAGE DEVICE	\$565,518	\$226,541
Dependent	10/3/2018	Z3801 - SINGLE LIVEBORN INFANT DELIVERED BY CESAREAN	\$945,178	\$119,428
Dependent	12/21/2018	Z3800 - SINGLE LIVEBORN INFANT DELIVERED VAGINALLY	\$344,432	\$112,779
Dependent	5/22/2019	Z3831 - TWIN LIVEBORN INFANT DELIVERED BY CESAREAN	\$306,588	\$104,845
Dependent	9/12/2018	P229 - RESPIRATORY DISTRESS OF NEWBORN UNSPECIFIED	\$300,970	\$62,956
Dependent	5/22/2019	Z3801 - SINGLE LIVEBORN INFANT DELIVERED BY CESAREAN	\$259,347	\$61,850
Dependent	10/11/2018	F3162 - BIPOLAR DISORDER CURRENT EPISODE MIXED MODERATE	\$105,922	\$54,438
Dependent	9/21/2018	00010 - PBM CLAIMS	\$54,547	\$34,088
Dependent	8/3/2018	D709 - NEUTROPENIA UNSPECIFIED	\$33,650	\$27,181
Student	3/15/2019	K8050 - CALCULUS BD W/O CHOLANGITIS/CHOLECY ST W/O OBST	\$277,415	\$130,712
Student	4/19/2019	Z5112 - ENCOUNTER FOR ANTINEOPLASTIC IMMUNOTHERAPY	\$168,871	\$109,348
Student	9/20/2018	00010 - PBM CLAIMS	\$133,500	\$97,900

Client: University of Kansas (471) (COL) - School Year: 2018 - Claims as of July 2019 - Report Execution Time: 8/19/2019 2:26:32 PM

2017-18					
Insured Type	Diagnosis Date	Diagnosis	Total Charges	Total Paid	
Student	9/25/2017	M47817 - SPONDYLOSIS W/O MYELOPATH/RADICULPATHY LS RGN	\$153,758	\$31,625	
Student	9/20/2017	00010 - PBM CLAIMS	\$39,024	\$30,065	
Student	2/4/2018	R45851 - SUICIDAL IDEATIONS	\$57,015	\$28,404	

		2018-19		
Insured Type	Diagnosis Date	Diagnosis	Total Charges	Total Paid
Student	12/29/2018	S36031A - MODERATE LACERATION OF SPLEEN INITIAL ENCOUNTER	\$89,400	\$73,198
Student	4/27/2017	K6289 - OTHER SPECIFIED DISEASES OF ANUS AND RECTUM	\$206,069	\$70,437
Student	3/27/2018	O280 - ABNORM HEMATOLOGICAL FIND ANTENATAL SCR MOTHER	\$122,797	\$60,790
Student	11/3/2018	00010 - PBM CLAIMS	\$79,084	\$58,448
Student	9/5/2018	00010 - PBM CLAIMS	\$64,933	\$49,042
Student	2/13/2019	I671 - CEREBRAL ANEURYSM NONRUPTURED	\$183,156	\$48,922
Student	11/14/2018	00010 - PBM CLAIMS	\$58,150	\$38,385
Student	4/18/2018	F332 - MAJ DEPRESS D/O RECURRENT SEV W/O PSYCH FEATURES	\$81,838	\$36,028
Student	8/1/2018	R197 - DIARRHEA UNSPECIFIED	\$36,759	\$32,949
Student	10/11/2018	00010 - PBM CLAIMS	\$44,113	\$28,365
Student	8/14/2018	K5000 - CROHNS DISEASE SMALL INTESTINE W/O COMP	\$50,585	\$27,244
Student	12/14/2018	D241 - BENIGN NEOPLASM OF RIGHT BREAST	\$42,694	\$25,919
Student	10/30/2018	N200 - CALCULUS OF KIDNEY	\$58,699	\$25,050

Client: University of Kansas (471) (COL) - School Year: 2018 - Claims as of July 2019 - Report Execution Time: 8/19/2019 2:26:32 PM

Fort Hays State University (2005) (COL)

2018-19 School Year Utilization as of July 2019

UnitedHealthcare StudentResources

Client: Fort Hays State University (2005) (COL) - School Year: 2018 - Claims as of July 2019 - Report Execution Time: 8/19/2019 2:49:09 PM Confidential Property of UnitedHealth Group. Recipient shall be liable for using and protecting from further disclosure or misuse, consistent with applicable law.

2017-18					2018-19				
Insured Type	Diagnosis Date	Diagnosis	Total Charges	Total Paid	Insured Type	Diagnosis Date	Diagnosis	Total Charges	Total Paid
Student	8/3/2017	S8991XA - UNS INJURY RT LOWER LEG INITIAL ENCOUNTER	\$43,646	\$28,821	Student	9/6/2018	S83411A - SPRAIN MED COLLATERAL LIGAMENT RT KNEE INITIAL	\$56,045	\$25,012

Client: Fort Hays State University (2005) (COL) - School Year: 2018 - Claims as of July 2019 - Report Execution Time: 8/19/2019 2:49:09 PM Confidential Property of UnitedHealth Group. Recipient shall be liable for using and protecting from further disclosure or misuse, consistent with applicable law.

Pittsburg State University (2009) (COL)

2018-19 School Year Utilization as of July 2019

UnitedHealthcare StudentResources

Client: Pittsburg State University (2009) (COL) - School Year: 2018 - Claims as of July 2019 - Report Execution Time: 8/19/2019 2:52:55 PM Confidential Property of UnitedHealth Group. Recipient shall be liable for using and protecting from further disclosure or misuse, consistent with applicable law.

		2017-18		
Insured Type	Diagnosis Date	Diagnosis	Total Charges	otal Paid
Student	8/30/2017	00010 - PBM CLAIMS	\$50,182	\$36,469

		2018-19		
Insured Type	Diagnosis Date	Diagnosis	Total Charges	Total Paid
Student	4/9/2019	C23 - MALIGNANT NEOPLASM OF GALLBLADDER	\$53,908	\$25,055

Client: Pittsburg State University (2009) (COL) - School Year: 2018 - Claims as of July 2019 - Report Execution Time: 8/19/2019 2:52:55 PM Confidential Property of UnitedHealth Group. Recipient shall be liable for using and protecting from further disclosure or misuse, consistent with applicable law.

University of Kansas - Medical Center (2070) (COL)

2018-19 School Year Utilization as of July 2019

UnitedHealthcare StudentResources

Client: University of Kansas - Medical Center (2070) (COL) - School Year: 2018 - Claims as of July 2019 - Report Execution Time: 8/19/2019 3:00:54 PM Confidential Property of UnitedHealth Group. Recipient shall be liable for using and protecting from further disclosure or misuse, consistent with applicable law.

		2017-18		
Insured Type	Diagnosis Date	Diagnosis	Total Charges	Total Paid
Dependent	10/2/2017	00010 - PBM CLAIMS	\$88,149	\$61,516
Dependent	11/13/2017	00010 - PBM CLAIMS	\$82,161	\$59,218
Dependent	1/13/2018	J219 - ACUTE BRONCHIOLITIS UNSPECIFIED	\$57,505	\$32,787
Student	7/31/2017	J90 - PLEURAL EFFUSION NOT ELSEWHERE CLASSIFIED	\$291,277	\$150,067
Student	8/15/2017	00010 - PBM CLAIMS	\$116,523	\$86,683
Student	9/9/2017	00010 - PBM CLAIMS	\$78,639	\$57,799
Student	9/7/2017	00010 - PBM CLAIMS	\$64,812	\$47,524
Student	4/28/2018	T1491XA - SUICIDE ATTEMPT INITIAL ENCOUNTER	\$97,176	\$33,701
Student	1/10/2018	F509 - EATING DISORDER UNSPECIFIED	\$65,552	\$32,823
Student	3/21/2018	L0291 - CUTANEOUS ABSCESS UNSPECIFIED	\$208,036	\$26,840
Student	9/11/2017	00010 - PBM CLAIMS	\$37,840	\$26,080

2018-19					
Insured Type	Diagnosis Date	Diagnosis	Total Charges	Total Paid	
Dependent	8/7/2018	00010 - PBM CLAIMS	\$95,850	\$69,985	
Dependent	8/7/2018	00010 - PBM CLAIMS	\$53,563	\$34,901	
Student	8/2/2018	I2782 - CHRONIC PULMONARY EMBOLISM	\$320,804	\$226,450	
Student	8/1/2018	00010 - PBM CLAIMS	\$148,152	\$125,730	
Student	8/6/2018	00010 - PBM CLAIMS	\$129,862	\$99,134	
Student	8/28/2018	00010 - PBM CLAIMS	\$105,427	\$77,691	
Student	11/21/2018	G35 - MULTIPLE SCLEROSIS	\$213,307	\$61,696	
Student	8/8/2018	00010 - PBM CLAIMS	\$71,891	\$50,548	
Student	9/14/2018	K51919 - ULCERATIVE COLITIS UNS W/UNS COMPLICATIONS	\$152,925	\$40,806	
Student	10/25/2018	00010 - PBM CLAIMS	\$50,232	\$34,027	
Student	8/10/2018	00010 - PBM CLAIMS	\$46,870	\$31,054	

Client: University of Kansas - Medical Center (2070) (COL) - School Year: 2018 - Claims as of July 2019 - Report Execution Time: 8/19/2019 3:00:54 PM