AGENDA

Kansas Board of Regents Student Health Insurance Committee Conference Call Wednesday, February 2, 2022, at 12:30 p.m.

I. Approve: Minutes from the September 1, 2021, and October 27, 2021

II. Welcome new student members: Aaron Coffey, WSU; Morgan Swartzlander, KUL, and Jennifer Williams, KSU

III. Update on PY 22-23 filing with the Kansas Insurance Department

1/21/22 email from UHC-SR: We have filed the standard forms with the Kansas DOI and are pending approval. In the meantime, we are working on preparing the preliminary KBOR certificates and will be sending them to you for review within the next week. Any changes requested by the schools and/or the Kansas DOI will be incorporated into our final KBOR filing.

IV. ECI Waiver Reports

V. Quarterly Reports – UHC-SR

VI. Good of the Order

a. UHC-SR Answer to a question raised at the 9/1/21 meeting: The Metallic Level for all Options from 2019 through 2021 is Gold. The Actuarial Values for each year are as follows:

- 2019-20: All Options 81.54%
- 2020-21: Option 1 76.2%, Options 2, 3 & 4 77.57%
- 2021-22: Option 1 78.05%, Options 2, 3 & 4 79.23%
- b. 31-day attendance requirement and impact if the student voluntarily switches to online class attendance:

UHC-SR responded to a question about a student, enrolled in Option 1, with annual coverage. If the student attends the first 31 days of classes, they have met the eligibility requirement. If second semester that student shifts to on-line classes (even when classes are offered in-person), and the student is enrolled for annual coverage, that would not impact their eligibility. But, if the student was enrolled by the semester (and not annual coverage), eligibility would be an issue.

UHC-SR's eligibility information is found on pages 1-2 in the <u>PY 21-22 certificate for</u> <u>Option 1</u>.

VII. Future SIAC meeting tentatively scheduled for 12:30

- A. Wednesday, May 4, 2022
- B. Wednesday, September 7, 2022
- C. Wednesday, December 7, 2022

KANSAS BOARD OF REGENTS Student Insurance Advisory Committee MINUTES September 1, 2021

The September 1, 2021, meeting of the Student Insurance Advisory Committee (SIAC) was called to order at 12:30 p.m.

Members Participating by Video Conference Call: Diana Kuhlmann, ESU COBO rep, Chair Chelsea Dowell, KSU Mary McDaniel-Anschutz, ESU

Amber Roberts Graham, KU Carol Solko-Olliff, FHSU Madi Vannaman, KBOR Matt Anderson, KUMC Hollie Hall, KU student Sheryl McKelvey, WSU David Schulte, FHSU student Karen Worley, PSU

Also participating were Dale Burns, Matt Brinson and Traci Martin, UHC-SR; Jennifer Dahlquist, MHEC; Julene Miller, KBOR; Maria Beebe and Sharon Maike, KSU; Kiera Keegan, PSU; David Liu, WSU Student Government Association; Colyn Heimerman, KSU Student Government Association; Melissa Cole, KU.

<u>Minutes</u>

The minutes from the May 5, 2021, meeting were approved.

Introduction

All participants introduced themselves and two new student members were recognized: David Schulte, treasurer for FHSU Student Government Association, and Hollie Hall, KU Graduate Student Body Vice President 2021-2022.

Wichita State Student Government Insurance Proposal

David Liu outlined the two options under the proposal. Option 1: students wanting to enroll a dependent/spouse would enroll in a different plan. Option 2: students and spouses could enroll in the same plan but if children are to be enrolled, they would enroll in a different plan.

Dale Burns shared that he was really impressed with the professionalism of the proposal and the amount of time and effort it took to perform the research. He also shared that there are regulations, some associated with the Affordable Care Act (ACA), that impact student health insurance programs like the KBOR plans. Separate risk pools can be created for groups identified by the university such as undergraduates, graduates, medical students, domestic undergraduates, etc. Individual pools can be created for those groups but, within each of those pools, the student rate must be the same as the spouse rate, which has to be the same as the child rate, and the children rate cannot be more than 2x what the child rate is. Regulators consider student insurance plans to be an individual product and normal individual markets allow for age rating and for differences of up to 5x between younger and older ages. But a separate/different rate cannot legally be imposed for the spouse and child if the spouse and child are in the same risk pool.

If a separate risk pool was created for spouses and children, the premiums would have to be rated based on the plan's experience. UHC-SR works with 500 different schools and most have relatively small numbers of dependents (spouse or child) covered compared to the student population. When students, spouses and dependents are all in the same risk pool with the same rate, the students typically subsidize the covered dependents. Before the ACA and current regulations, plans could differentiate premium rates and it would have been typical to see something like a student rate of \$1,000, a child rate between \$1500 and \$2000 and a spouse rate of \$3500.

When UHC-SR looks at options that might be available, it has to develop options allowed by the regulations and UHC-SR cannot legally charge a student more based solely on the fact that they have dependents covered. Dependents (spouse and children) could be pulled out and rated separately but the number of dependents is relatively small compared to number of students.

For example, the annual premium for Plan Year 19-20 Option 1 was \$3643 for the student and was the same for a spouse and the same for a child. Because there is a small number of enrolled dependents, the loss ratio (claims compared to premiums) vary dramatically from year to year, and the plans are ACA compliant offering unlimited benefits and coverage for pre-existing conditions. UHC-SR underwriting was asked to provide premiums that would remove the subsidy from the student and would rate the spouse and child at the same rate. The result: the student rate would be \$3253; and the spouse and child rate would each be \$11,449. Because there are so few dependents enrolled compared to the students, even though dependent claims ratio is high, the student subsidy would only decrease by \$400 while increasing the other rates by over 300%.

The dependent coverage topic has been discussed in the past and the thought has been that it did not make a lot of sense to offer a spouse or child plan but to perhaps eliminate dependent coverage and offer a student only plan. But, because graduate and international students are interested in retaining an affordable option for their dependents, the status quo of continuing to offer dependent coverage has held. Holly Hall reiterated that removing the coverage option for dependents would be detrimental for graduate and international students.

Amber Roberts Graham asked about the long-range sustainability of the plan with separate risk pools for spouses and dependents. Matt Brinson replied that the Georgia system had eliminated or priced differently the spouse and child groups for one year but, because of negative feedback especially from graduate student groups, the plan options reverted back the following plan year.

Amber Roberts Graham asked if the cost increase would sufficiently reduce the number of enrollments in that pool and would that have negative implications for future plan years? Dale Burns replied that the federal exchange would become a more economical option for spouses and children, and he guessed that over the long run the plan would be eliminated based on low enrollment. North Dakota eliminated all domestic coverage students except for graduate and internationals about four years ago, and Minnesota did the same about eight years ago after ACA implementation

Plan Renewal for Plan Year 22-23

Matt Brinson stated that UHC-SR underwriting wants to look at additional information at the end of September before providing a proposal (i.e., to see what enrollment is for the fall of the 21-22 policy year, including international enrollment, the impact of COVID on utilization).

The UHC-SR information will be shared with the SIAC in early October for review with their campus subcommittees. Questions about that information or requests for additional scenarios or tweaks will be provided to UHC-SR before a special SIAC meeting on Wednesday, October 27th at 12:30.

ECI Waiver Report

Dale Burns referenced the addition of the key which had been requested by Amber Roberts Graham, and he stated that UHC-SR is pleased with the services ECI provides and plans to continue their involvement for PY 22-23.

UHC-SR Quarterly Reports

Matt Brinson provided highlights about information in the reports.

Good of the Order

Dale Burns asked if there is any interest in creating an opt out (waiver) program for any subset or group of domestic students in the KBOR system for whom it would make sense to require them to be insured?

Julene Miller stated that because the Kansas statute requires the student insurance plan be voluntary, we cannot require students to enroll in the KBOR student plan. Dale Burns stated the program would require the student to enroll in any coverage, but the default would be the KBOR plan. Carol Solko-Olliff stated that the international offices monitor coverage for international students but asked who would do so for domestic students? Matt Anderson stated that at KUMC insurance is required and a hold is placed on accounts by the Registrar's Office. Dale Burns stated that ECI is set up to perform waiver processes. Several SIAC members indicated there were other groups on their campuses that would need to be involved in this discussion such as residential life, student government, international students. Dale Burns acknowledged that such a change would take several years to get in place, and UHC-SR will provide illustrative premiums to show how this might impact premiums.

Julene Miller asked about the risk pools established a few years ago. Dale Burns stated that Option 1 (domestic students, the truly voluntary option as it is not subsidized and there is no insurance requirement) rates were set so that option could be self-sustainable and where students in the other options would not subsidize option 1. The rate for option 1 does not impact the other options. And, if option 1 was eliminated, premiums for the other options would not be impacted. Mary McDaniel-Anschutz stated she did not think it would be a good idea to eliminate Option 1. There are plans with similar premium rates but the deductible is \$6,000.

Chelsea Dowell asked what the metallic level is the KBOR plan? Matt Brinson stated that for the current year plan, all plan options are the gold metallic level under the ACA system. Dale Burns will provide information about past years.

Future SIAC meetings

Future SIAC meetings tentatively scheduled for 12:30 (unless otherwise stated below):

- A. Wednesday, October 27, 2021 (special meeting)
- B. Wednesday, December 1, 2021
- C. Wednesday, February 2, 2022
- D. Wednesday, May 4, 2022
- E. Wednesday, December 7, 2022

KANSAS BOARD OF REGENTS Student Insurance Advisory Committee MINUTES October 27, 2021

The October 27, 2021, meeting of the Student Insurance Advisory Committee (SIAC) was called to order at 12:30 p.m.

Members Participating by Video Conference Call: Diana Kuhlmann, ESU COBO rep, Chair Chelsea Dowell, KSU Mary McDaniel-Anschutz, ESU Amber Roberts Graham, KU Madi Vannaman, KBOR

Matt Anderson, KUMC Hollie Hall, KU student Sheryl McKelvey, WSU Carol Solko-Olliff, FHSU

Rita Girth participated for Karen Worley who had a scheduling conflict and David Schulte, FHSU student, was not able to attend. Also participating were Dale Burns and Matt Brinson, UHC-SR; Jennifer Dahlquist, MHEC; Julene Miller, KBOR; Aaron Coffey, WSU; David Liu and Balaji Karikeyan, WSU Student Government Association; Melissa Cole, KU; and Kelly Roberts and Carrie Armstrong, ESU.

Plan Renewal for Plan Year 22-23

The SIAC discussed the UHC-SR renewal proposals that Matt Brinson shared by email, along with subsequent questions raised by the university sub-committees and UHC-SR's answers.

Matt Brinson reviewed information shared in an October 21, 2021, email about UHC-SR's underwriting approach for the KBOR renewal. Underwriting sets a target that approximately \$.83 of every \$1.00 collected is allocated to the payment of claims. The remaining \$.17 is allocated to plan retention which makes up different facets of the policy that include plan administration, profit, compliance, state/federal taxes and fees.

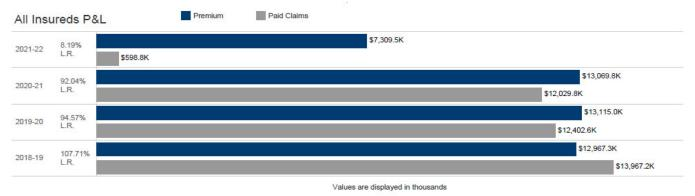
This background was provided to give context for the KBOR utilization over the last few years. Below is a recap of the prior 3 years.

- In 18-19 the policy ran at a 107% loss ratio (total claims divided by total premium). In other words, we paid \$1.07 toward claims payment for every dollar collected thus eliminating any plan retention and actually paying out more than was collected.
- 2019-2020 the policy ran at a 95% loss ratio. \$.95 of every dollar went to claim payments and \$.05 went to plan retention.
- Through the end of September 2021 for policy year 20-21, the account is at a 92% loss ratio. Although the policy year is complete, underwriting expects claims to continue for a few additional months and the final net loss ratio is projected to in the 94-95% range. Similar to 19-20 UHC-SR expects to pay \$.95 of every dollar to claim payments and \$.05 to plan retention.

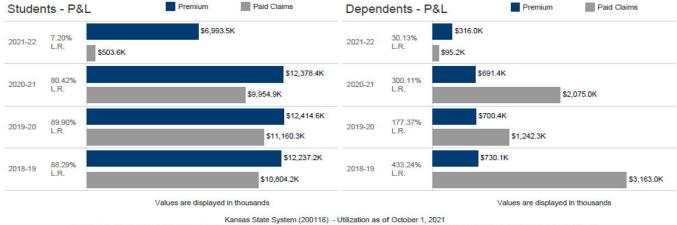
Pricing looks at historical data and underwriting looks at where the account has been running and projects for two years from a pricing perspective to establish a target rate to manage the plan. For Plan Year 20-21, we are currently at 92% but will have "tail claims" for the next five to six months and the projection is that we will be close to the 95-96% loss ratio again which exceeds the target on the account by 12%. At this point, the data for 21-22 is very immature as it is data through September 2021. Plan Year 20-21, there was an anomaly with a decrease in international student enrollment, but for 21-22 the numbers do not reflect the numbers from the 19-20 plan year. Trends for medical and pharmacy costs are incorporated into the pricing also. The medical trend is around 9.5% and underwriting would increase that a few percentage points for

pricing. Pharmacy costs are also trending much higher, around 20%, but in the last 3 months there has been a dramatic decrease to between 12-16%.

Plan Experience Overview



The premium reported includes all of the following taxes and fees: Premium tax, PPACA Patient-centered Outcomes Research Institute (PCORI) fee, PPACA reinsurance fee and the PPACA health insurance tax (HIT). Also included in the premium is all outside broker commissions (if applicable.)



Confidential Property of UnitedHealth Group. Recipient shall be liable for using and protecting from further disclosure or misuse, consistent with applicable law.

Sheryl McKelvey asked about PY 20-21 and how COVID related expenses impacted to the plan. Dale Burns responded that overall, UHC-SR has paid \$2.5M in COVID related claims since the start of the academic year. UHC-SR is trying to model that impact to the entire block of student insurance business. Vaccinations are still free, but the plans have to pay for the administration of vaccines. Currently UHC-SR is paying COVID claims as any other claims; previously those claims had to be paid at 100%.

Aaron Coffey asked whether, now that things are getting nominally better, there anticipation that the backlog of services that were delayed because of COVID will occur. Dale Burns responded that UHC-SR does anticipate that, with particular concern being those who have with chronic illnesses (or symptoms that could be chronic) not going to the doctor during the pandemic. There has been an increase in chronic situations that were not addressed during the worst of the pandemic: 6% trend each year to get to 22-23 year which results in the 13% across the board increase for 22-23, given the 92% claims loss ratio.

Carol Solko-Olliff stated that although international enrollment is down, they are required to have insurance. She asked what the utilization by international students is as the FHSU experience is that international students do not utilize services like domestic students do.

Hollie Hall stated that as an international student, she agrees that the plan is becoming so unaffordable that removing the voluntary plan might be the best option forward.

Aaron Coffey asked if Option 1 is eliminated, what would happen? Dale Burns responded that the Option 1 group (undergraduate domestic students who are not required to carry insurance and students not eligible for the other plan Options) is getting smaller and smaller, and UHC-SR is doing its best not to subsidize Option 1. It appears that students are electing coverage and enrolling dependents on the plan, knowing that the premium cost is less than the benefits provided. For Plan Year 20-21, \$600,000 in premiums were paid versus \$2 million in claims. For Plan Year 18-19, \$700,000 in premiums were paid and \$3.1 million in claims were paid. Also, dependent enrollment is small for this group.

Hollie Hall asked about the possibility of students agreeing to pay premiums over time instead of by the semester and whether insurance needs to be reactivated each month? Also, international students might be having difficulties transferring funds from their home country, particularly during the pandemic. Dale Burns responded that he has had recent conversations about tuition financing with another company to see if it would work on the student insurance side. Preliminary information is that it would require a \$50 payment and students would initially pay two months in advance and then continue to pay one month in advance. This discussion will continue as it may be a necessity going forward and information will be shared in the future. Sheryl McKelvey asked if the student does not pay, how would the universities track them and, if there is a huge claim, how would that be handled? Dale Burns responded that if insurance is required, then processes would have to be put in place. There is reluctance to promote it today as there are so many unknowns, and it would not be appropriate to put the international offices in between. Each of the universities responded that they bill international students each semester.

Mary McDaniel-Anschutz shared ESU's experience with Option 1 being elected primarily by students who age out of their parents' policy, or their parents lose their jobs/benefits. They have found the Marketplace is not very helpful in Kansas, with no subsidies, and Medicaid is useless for students unless the student is pregnant. Sheryl McKelvey reported the same difficulties and they have been in short-term plans for six months. Dale Burns stated that multiple companies offer short-term insurance and individuals would bounce back and forth between those plans, many do not have mental health parity, do not cover pre-existing conditions, etc. The State of Kansas is an active insurance regulator and that would be problematic.

Amber Roberts-Graham asked if dependent eligibility is eliminated for Option 1, what are the chances dependents would have another coverage option? Mary McDaniel-Anschutz responded that getting children under 19 on Kan-Care is not difficult, but at 19 getting onto Medicaid is difficult. It was confirmed that dependents can be enrolled in the KBOR student plan until age 26 but that international dependents would have to have their own status at age 21. Currently, there are eleven dependents covered under Option 1 (8 spouses and 3 students with one child each). Amber Roberts-Graham asked if dependent claims experience on Options 2, 3, and 4 is similar to that on Option 1? Matt Brinson responded that they are in the process of reviewing that data.

Dale Burns noted that Option 2 utilization is remarkably higher than the other Options. For the KBOR student plan, Option 2 is not exclusively for medical students as KU includes fellows and trainees (graduate students who get their own grants and no longer qualify for Option 3), pharmacy students, speech/language/hearing students and are included in Option 2. ESU, FHSU and PSU have nursing students that would fall in Option 2. KSU vet program and a PA program will be added. WSU includes nursing and athletic training students.

Matt Anderson stated that if dependents were removed from Option 2, that would hurt KU Med's recruiting and retention of medical students. Of the 72 students in Option 2 with dependent coverage, 48 are at KUMC.

Diana Kuhlman asked if UHC-SR or MHEC had any other general information about these increases and how they compare to other clients. Is the KBOR plan an outlier because of claims experience? What can we do differently to help manage the claims and reign in the rates? Matt Brinson responded that UHC-SR is in the process of exploring their book of business, average rates, comparison against comparable universities from a ratings perspective, identifying trends, and impact of COVID as it relates to overall enrollment and utilization. Also, will review abatement of claims that occurred in the 20-21 policy and what might be seen going forward as we normalize going forward. UHC-SR will work with Jennifer Dahlquist, MHEC, to look at overall market trends for student insurance. Dale Burns stated that one thing that could be done is to mandate insurance coverage for students that don't otherwise have comparable insurance coverage, as that would dramatically impact rates for each institution. Risk pools for Options 1 and 2, and dependents, would be much more stable and rates would decrease. It would be a major change to the current voluntary option and would take a multiple year effort to implement. Ohio State University requires all students to show proof of comparable coverage, or they are enrolled in the University sponsored SHIP plan. The plan covers about 15,000 students and dependents, and the annual medical rate is less than the cost of the Option 1 rates.

Julene Miller asked whether the 13%-across-the-board-increase rates are still lower than the highest medal rates available in the federal exchange. Dale Burns responded he would confirm, but the answer would be yes that the plans in the exchange have \$5,000 annual premiums, with \$10,000 deductibles and high coinsurance.

The initial renewal proposal included a 13% across the board premium increase, with no changes to benefits, eligibility or enrollment

	PY 21-22	PY 22-23	\$	% Change
			Change	
Option 1	\$3,861.00	\$4,363.00	\$502.00	13%
If dependents removed	\$3,861.00	\$3,401.00	-\$460.00	-11.91%
from Option 1				
Options 2, 3, 4	\$2,462.00	\$2,782.00	\$320.00	13%

UHC-SR provided additional renewal scenarios:

Scenario 1: Combine Options 2, 3 and 4 together and underwrite Option 1 on its own (and Scenario 3, remove dependents from Option 1)

	PY 21-22	PY 22-23	\$ Change	%
			_	Change
Option 1	\$3,861.00	\$5,998.00	\$2,137.00	55.35%
If dependents removed	\$3,861.00	\$5,036.00	\$1,175.00	30.43%
from Option 1				
Options 2, 3, 4	\$2,462.00	\$2,689.00	\$227.00	9.22%

	PY 21-22	PY 22-23	\$ Change	%
				Change
Option 1	\$3,861.00	\$5,998.00	\$2,137.00	55.35%
If dependents removed	\$3,861.00	\$5,036.00	\$1,175.00	30.43%
from Option 1				
Option 2	\$2,462.00	\$4,300.00	\$1,838.00	74.65%
Options 3, 4	\$2,462.00	\$2,462.00	\$0.00	0.00%

Scenario 2: Combine Options 3 and 4 together and underwrite Option 1 and Option 2 on their own (and Scenario 3, remove dependents from Option 1)

Scenario 4: For all Options, change the Preferred Provider Tier 1 copay per prescription from \$15 to \$30 and change the out of network generic drug copay per prescription from \$20 to \$50 would result in a \$12.00 decrease to the proposed student rate.

Scenario 5: For all Options, change the Preferred Provider out of pocket maximum from \$8,200 individual/\$16,400 family, to \$8,700 individual and \$17,400 family would result in a \$2.00 decrease to the proposed student rate.

Diana Kuhlman asked whether Scenario 4 and Scenario 5 were options that the Committee wanted to consider and there was no support voiced for either Scenario.

Mary McDaniel-Anschutz, ESU – the subcommittee leaned toward Scenario 2. But after today's compelling discussion, and what might be best for the entire group, I support Scenario 1 with the removal of dependents from Option 1.

Carol Solko-Olliff, FHSU – I support **Scenario 2**, but could live with Scenario 1, with the removal of dependents from Option 1. We are trying to protect the international population as they are required to have insurance.

Amber Roberts-Graham, KU - I support Scenario 1 with removal of dependents from Option 1 because continuing efforts to further subdividing risk pools is antithetical to spreading the risk and that will not head us in the right direction in the long run. The subcommittee would be comfortable with the 13% across the board increase or Scenario 2.

Matt Anderson, KUMC – I support the **13% across the board increase**. I am uncomfortable with the 55.35% increase under Scenario 1. I abstain from voting on whether to remove dependents as that is not coverage utilized by KUMC. If it came down to Scenario 1 or 2, would support Scenario 1.

Chelsea Dowell, KSU – originally the subcommittee was split evenly between the 13% across the board increase and Scenario 1. With today's information, I support **Scenario 1** with the removal of dependents from Option 1. But I would be comfortable with 13% increase.

Rita Girth, PSU – I am most comfortable with **Scenario 2**, similar to FHSU's position, with the removal of dependents from Option 1. But I would be comfortable with Scenario 1.

Aaron Coffey, WSU – I support **Scenario 1** with removal of dependents from Option 1. If Scenario 2 or the 13% across the board increase was advanced, I do not have enough feedback to make a determination.

[Hollie Hall – student representative (Madi failed to ask for her vote during the meeting. When contacted after the meeting, Hollie indicated her vote would have been Scenario 2 with removal of dependents from Option 1.)]

Total votes: Scenario 1, with removal of dependents from Option 1 (4): ESU, KU, KSU, WSU

Scenario 2, with removal of dependents from Option 1 (3): FHSU, PSU, student representative 13% across the board increase, abstaining from voting whether to remove dependents from Option 1 (1): KUMC

Diana Kuhlman asked UHC-SR whether this is the best and final proposal that can be presented to our system. Dale Burns responded they would go back to underwriter to ask for one last look considering Scenario 1, removing dependents from Option 1 to determine if there is anything else that can be done to mitigate the increase. A review of the entire analysis will be requested. Once that information is provided, it will be incorporated into the presentation to the Council of Business Officers.

Dale Burns asked for feedback about returning international students stating that at this point it appears 75% returned from the prior year. Carol Solko-Olliff responded that consulates have been closed, so the biggest challenge has been in obtaining visas. FHSU is encouraging students to start on-line and return when their visa is available. There are also some new vaccine requirements and Covid and any variants will impact them also. Mary McDaniel Anschutz responded that ESU's situation is similar to FHSU's; there is no shortage of students who want to come but travel and documentation are problematic. Aaron Coffey responded that at WSU there is no decline in international student enrollment, but an increase is expected.

As the meeting closed, Chelsea Dowell and Amber Roberts-Graham announced they will be leaving their respective universities. Jennifer Williams will replace Chelsea as KSU's representative, but KU has not yet determined Amber's replacement. Also, Sheryl McKelvey is retiring, and Aaron Coffey will be WSU's representative. The Committee expressed their appreciation for all the fantastic contributions Sheryl, Chelsea and Amber have made and wish them the very best!

Jennifer Dahlquist, Matt Brinson and Dale Burns stated that they would be available, if needed, to participate via Zoom in meetings as the Plan Year 22-23 proposal advances with the Council of Business Officers, the Council of Presidents, the Board's Governance Committee and/or the Board of Regents.

[On October 28, 2021, revised pricing (focused on Scenario 1 only) was provided and included the following information from Matt Brinson: "This revised pricing was accomplished in a two part approach. We initially met with underwriting and expressed the difficult decisions faced by the committee in reviewing all possible scenarios related to the 2022-23 SHIP renewal. They took that under consideration, our long-standing partnership with KBOR along with the potential return of additional students in future years.

In addition to this, UHCSR was awarded the MHECare contract continuing into the 22-23 policy year in which KBOR participates. As part of the contract award, there was a component of the contract that enabled MHECare participating members to achieve an increased target loss ratio based on increased membership from the prior year. This component of the contact is executed after membership in December 2021 is finalized. Although policy year 2021-2022 overall December membership has not been finalized; we have received approval to involve this component of the contract that would make it applicable to the KBOR 2022-23 renewal.

With underwritings willingness to further reduce rates in conjunction with our partnership with MHECare we were able to provide additional rate relief on the 2022-23 Scenario 1 renewal."

Scenario	1. Combine -2, -3, a	nd	-4 plan op	tior	ns togethe	r and unde	rwr	ite -1 pla	n option oi	n its own
	Option 1		21-22		22-23	% Change	¢ (`hango		
Original	Student	\$	3,861.00	Ś	5,036.00			1,175.00		
Revised	Student	\$	3,861.00	\$	4,998.00			1,137.00		
	*Removed deper	nde	nts		-			-		
	Options 2,3, and 4		21-22		22-23	% Change				
Original	Student	\$	2,462.00	\$	2,689.00	9.22%	\$	227.00		
Revised	Student	\$	2,462.00	\$	2,658.00	7.96%	\$	196.00		
	Spouse	\$	2,462.00	\$	2,658.00		\$	196.00		
	Ea. Child	\$	2,462.00	\$	2,658.00		\$	196.00		
	All Children	\$	4,924.00	\$	5,316.00		\$	392.00		
	All Deps.	\$	7,386.00	\$	7,974.00		\$	588.00		

Future SIAC meetings Future SIAC meetings tentatively scheduled for 12:30 (unless otherwise stated below): A. Wednesday, February 2, 2022

- B. Wednesday, May 4, 2022
- Wednesday, December 7, 2022 C.

ECI Services

Waiver Statistics Report

Definitions Key

	Students who selected to enroll in SHIP* by submitting the on-line
STUDENTS WHO POSITIVELY ENROLLED (OPT IN)	enrollment form
DENIED WAIVERS - PENDING ENROLLMENT	Students will be enrolled on SHIP* due to waivers being denied
	Student that did not submit a waiver or positively enroll on the
DEFAULT ENROLLED PAID (ACTIVE)	insurance plan so are automatically enrolled on SHIP*
APPROVED WAIVERS	Student submitted waiver was approved
DENIED WAIVERS	Student submitted waiver was denied
PENDING WAIVERS	Student submitted waiver is in the process of being audited
	School requested to void the waiver for reasons such as student
VOIDED WAIVERS	dropped out of school or waiver was submitted in error
	Student has been removed from the eligibility process at the school's
	request for reasons such as 1) student dropped below the number of
	hours, 2) student dropped out of school,3) student is on another
STUDENTS WITHDRAWN FROM PROCESS	school plan (i.e., a graduate plan such as GTA/GRA/GA)
	Student has been dropped from SHIP* as the school's request or
	student has a subsequently approved waiver after they were enrolled
STUDENTS DROPPED FROM SHIP	on SHIP*
	Student enrolled on SHIP (possibly in error) and enrollment hasn't
STUDENTS WHO ARE DISAPPROVED FROM SHIP	been activated at the carrier
	Student has submitted a waiver that was approved/denied. At a later
STUDENTS WITHDRAWN WITH APPROVED/DENIED/VOID	date the student drops out of school or has been withdrawn from
WAIVER	school for other reasons.
STUDENTS WITH DENIED WAIVERS AND	
ACTIVE/DROPPED/DENIED WAIVERS - PENDING	Student that has an approved waiver on file, but subsequently enrolls
ENROLLMENT	on SHIP*, but student is not yet Active on carrier's system.

* SHIP = Student Health Insurance Plan



KBOR Quarterly Meeting

Eligibility and Waiver Audit Services Overview of Spring 2022 Processes

Date of Report: January 10, 2022

At the request of the Kansas Board of Regents (KBOR) this document serves as an overview of the work ECI has performed for six of the seven KBOR schools: (1) University of Kansas (KU), (2) University of Kansas Medical Center (KUMC), (3) Kansas State University (KSU), (4) Emporia State University (ESU), (5) Wichita State University (WSU), and (6) Pittsburg State University (PSU). The six Universities currently utilizing ECI services have concluded the Fall waiver/enrollment period. The attached report with data for Spring 2022 reflects partial Spring audit and enrollment data as of the date of this report.

For Spring 2022, the waiver/enrollment processes have proceeded normally for audits, enrollment if applicable, and Customer Service.

Attached are the Spring 2022 Elev834 reports with present results on waiver data for Spring 2022 waiver audits and, if applicable, eligibility enrollment. ECI does not report on monthly enrollments and special handling or dependent enrollment.

We appreciate your business as a partner to KBOR and United HealthCare Student Resources and are always looking for better ways to serve the schools of the Kansas Board of Regents.

Waiver Processing Time Report

Spring 2022

January 10, 2022

University of Kansas

Spring 2022 Audits	Total Audits Average Processing Time (days)	Total Average QA Time (days)
60	0.75	0.10

Wichita State University

Spring 2022 Audits	Total Audits Average Processing Time (days)	Total Average QA Time (days)
39	0.63	0.07

Kansas State University

Spring 2022 Audits	Total Audits Average Processing Time (days)	Total Average QA Time (days)
8	0.04	0.18

Emporia State University

Spring 2022 Audits	Total Audits Average Processing Time (days)	Total Average QA Time (days)
5	2.74	0.06

Pittsburg State University

Spring 2022 Audits	Total Audits Average Processing Time (days)	Total Average QA Time (days)
0	0.00	0.00

University of Kansas Medical Center

Spring 2022 Audits	Total Audits Average Processing Time (days)	Total Average QA Time (days)
13	0.07	0.06

University of Kansas

STUDENT ENROLLMENT	NUMBER OF STUDENTS
STUDENTS WHO POSITIVELY ENROLLED (OPT IN)	37
DEFAULT ENROLLMENTS	
DENIED WAIVERS - PENDING ENROLLMENT	7
STUDENTS WHO DID NOTHING	1883
DEFAULT ENROLLED PAID (ACTIVE)	0
TOTAL ENROLLMENTS	1927

STUDENT WAIVERS	NUMBER OF STUDENTS
APPROVED WAIVERS	48
DENIED WAIVERS	9
PENDING WAIVERS	0
VOIDED WAIVERS	0
NUMBER OF SUBMITTED WAIVERS	57

STUDENTS WITHDRAWN, DISAPPROVED or DROPPED	NUMBER OF STUDENTS
STUDENTS WITHDRAWN FROM PROCESS	1
STUDENTS DROPPED FROM SHIP	0
STUDENTS WHO ARE DISAPPROVED FROM SHIP	3
NUMBER OF WITHDRAWN, DISAPPROVED or DROPPED STUDENTS	4

STUDENTS WITH MULTIPLE RESULTS	NUMBER OF STUDENTS
STUDENTS WITH PENDING, APPROVED OR VOIDED WAIVER & ACTIVE, DROPPED,	
APPROVED or DISAPPROVED ENROLLMENT	0
STUDENTS WITHDRAWN WITH APPROVED/DENIED/VOID WAIVER	0
STUDENTS WITH DENIED WAIVERS and ACTIVE/DROPPED/DENIED WAIVERS - PENDING	
ENROLLMENT	-7
NUMBER OF STUDENTS WITH MULTIPLE RESULTS	-7

STUDENT RECORDS PROCESSED	NUMBER OF STUDENTS
ACTIVE ENROLLMENT	1927
WAIVERS PROCESSED	57
STUDENTS WITHDRAWN, DISAPPROVED or DROPPED	4
STUDENTS WITH MULTIPLE RESULTS	-7
TOTAL NUMBER STUDENTS RECEIVED	1981

Wichita State University

STUDENT ENROLLMENT	NUMBER OF STUDENTS
STUDENTS WHO POSITIVELY ENROLLED (OPT IN)	87
DEFAULT ENROLLMENTS	
DENIED WAIVERS - PENDING ENROLLMENT	5
STUDENTS WHO DID NOTHING	1339
DEFAULT ENROLLED PAID (ACTIVE)	0
TOTAL ENROLLMENTS	1431

STUDENT WAIVERS	NUMBER OF STUDENTS
APPROVED WAIVERS	30
DENIED WAIVERS	5
PENDING WAIVERS	1
VOIDED WAIVERS	0
NUMBER OF SUBMITTED WAIVERS	36

STUDENTS WITHDRAWN, DISAPPROVED or DROPPED	NUMBER OF STUDENTS
STUDENTS WITHDRAWN FROM PROCESS	11
STUDENTS DROPPED FROM SHIP	0
STUDENTS WHO ARE DISAPPROVED FROM SHIP	0
NUMBER OF WITHDRAWN, DISAPPROVED or DROPPED STUDENTS	11

STUDENTS WITH MULTIPLE RESULTS	NUMBER OF STUDENTS
STUDENTS WITH PENDING, APPROVED OR VOIDED WAIVER & ACTIVE, DROPPED,	
APPROVED or DISAPPROVED ENROLLMENT	0
STUDENTS WITHDRAWN WITH APPROVED/DENIED/VOID WAIVER	0
STUDENTS WITH DENIED WAIVERS and ACTIVE/DROPPED/DENIED WAIVERS - PENDING	
ENROLLMENT	-5
NUMBER OF STUDENTS WITH MULTIPLE RESULTS	-5

STUDENT RECORDS PROCESSED	NUMBER OF STUDENTS
ACTIVE ENROLLMENT	1431
WAIVERS PROCESSED	36
STUDENTS WITHDRAWN, DISAPPROVED or DROPPED	11
STUDENTS WITH MULTIPLE RESULTS	-5
TOTAL NUMBER STUDENTS RECEIVED	1473

Kansas State University

STUDENT ENROLLMENT	NUMBER OF STUDENTS
STUDENTS WHO POSITIVELY ENROLLED (OPT IN)	6
DEFAULT ENROLLMENTS	
DENIED WAIVERS - PENDING ENROLLMENT	1
STUDENTS WHO DID NOTHING	794
DEFAULT ENROLLED PAID (ACTIVE)	0
TOTAL ENROLLMENTS	801

STUDENT WAIVERS	NUMBER OF STUDENTS
APPROVED WAIVERS	5
DENIED WAIVERS	1
PENDING WAIVERS	2
VOIDED WAIVERS	0
NUMBER OF SUBMITTED WAIVERS	8

STUDENTS WITHDRAWN, DISAPPROVED or DROPPED	NUMBER OF STUDENTS
STUDENTS WITHDRAWN FROM PROCESS	0
STUDENTS DROPPED FROM SHIP	0
STUDENTS WHO ARE DISAPPROVED FROM SHIP	0
NUMBER OF WITHDRAWN, DISAPPROVED or DROPPED STUDENTS	0

STUDENTS WITH MULTIPLE RESULTS	NUMBER OF STUDENTS
STUDENTS WITH PENDING, APPROVED OR VOIDED WAIVER & ACTIVE, DROPPED,	
APPROVED or DISAPPROVED ENROLLMENT	0
STUDENTS WITHDRAWN WITH APPROVED/DENIED/VOID WAIVER	0
STUDENTS WITH DENIED WAIVERS and ACTIVE/DROPPED/DENIED WAIVERS - PENDING	
ENROLLMENT	-1
NUMBER OF STUDENTS WITH MULTIPLE RESULTS	-1

STUDENT RECORDS PROCESSED	NUMBER OF STUDENTS
ACTIVE ENROLLMENT	801
WAIVERS PROCESSED	8
STUDENTS WITHDRAWN, DISAPPROVED or DROPPED	0
STUDENTS WITH MULTIPLE RESULTS	-1
TOTAL NUMBER STUDENTS RECEIVED	808

Emporia State University

STUDENT ENROLLMENT	NUMBER OF STUDENTS
STUDENTS WHO POSITIVELY ENROLLED (OPT IN)	3
DEFAULT ENROLLMENTS	
DENIED WAIVERS - PENDING ENROLLMENT	0
STUDENTS WHO DID NOTHING	108
DEFAULT ENROLLED PAID (ACTIVE)	129
TOTAL ENROLLMENTS	240

STUDENT WAIVERS	NUMBER OF STUDENTS
APPROVED WAIVERS	3
DENIED WAIVERS	1
PENDING WAIVERS	0
VOIDED WAIVERS	1
NUMBER OF SUBMITTED WAIVERS	5

STUDENTS WITHDRAWN, DISAPPROVED or DROPPED	NUMBER OF STUDENTS
STUDENTS WITHDRAWN FROM PROCESS	2
STUDENTS DROPPED FROM SHIP	2
STUDENTS WHO ARE DISAPPROVED FROM SHIP	0
NUMBER OF WITHDRAWN, DISAPPROVED or DROPPED STUDENTS	4

STUDENTS WITH MULTIPLE RESULTS	NUMBER OF STUDENTS
STUDENTS WITH PENDING, APPROVED OR VOIDED WAIVER & ACTIVE, DROPPED,	
APPROVED or DISAPPROVED ENROLLMENT	-3
STUDENTS WITHDRAWN WITH APPROVED/DENIED/VOID WAIVER	0
STUDENTS WITH DENIED WAIVERS and ACTIVE/DROPPED/DENIED WAIVERS - PENDING	
ENROLLMENT	-1
NUMBER OF STUDENTS WITH MULTIPLE RESULTS	-4

STUDENT RECORDS PROCESSED	NUMBER OF STUDENTS
ACTIVE ENROLLMENT	240
WAIVERS PROCESSED	5
STUDENTS WITHDRAWN, DISAPPROVED or DROPPED	4
STUDENTS WITH MULTIPLE RESULTS	-4
TOTAL NUMBER STUDENTS RECEIVED	245

Pittsburg State University

STUDENT ENROLLMENT	NUMBER OF STUDENTS
STUDENTS WHO POSITIVELY ENROLLED (OPT IN)	0
DEFAULT ENROLLMENTS	
DENIED WAIVERS - PENDING ENROLLMENT	0
STUDENTS WHO DID NOTHING	149
DEFAULT ENROLLED PAID (ACTIVE)	0
TOTAL ENROLLMENTS	149

STUDENT WAIVERS	NUMBER OF STUDENTS
APPROVED WAIVERS	0
DENIED WAIVERS	0
PENDING WAIVERS	0
VOIDED WAIVERS	0
NUMBER OF SUBMITTED WAIVERS	0

STUDENTS WITHDRAWN, DISAPPROVED or DROPPED	NUMBER OF STUDENTS
STUDENTS WITHDRAWN FROM PROCESS	0
STUDENTS DROPPED FROM SHIP	0
STUDENTS WHO ARE DISAPPROVED FROM SHIP	0
NUMBER OF WITHDRAWN, DISAPPROVED or DROPPED STUDENTS	0

STUDENTS WITH MULTIPLE RESULTS	NUMBER OF STUDENTS
STUDENTS WITH PENDING, APPROVED OR VOIDED WAIVER & ACTIVE, DROPPED,	
APPROVED or DISAPPROVED ENROLLMENT	0
STUDENTS WITHDRAWN WITH APPROVED/DENIED/VOID WAIVER	0
STUDENTS WITH DENIED WAIVERS and ACTIVE/DROPPED/DENIED WAIVERS - PENDING	
ENROLLMENT	0
NUMBER OF STUDENTS WITH MULTIPLE RESULTS	0

STUDENT RECORDS PROCESSED	NUMBER OF STUDENTS
ACTIVE ENROLLMENT	149
WAIVERS PROCESSED	0
STUDENTS WITHDRAWN, DISAPPROVED or DROPPED	0
STUDENTS WITH MULTIPLE RESULTS	0
TOTAL NUMBER STUDENTS RECEIVED	149

University of Kansas Medical Center

Statistics Report Spring 2022 Statistic Report January 10, 2022

STUDENT ENROLLMENT	NUMBER OF STUDENTS
STUDENTS WHO POSITIVELY ENROLLED (OPT IN)	0
DEFAULT ENROLLMENTS	
DENIED WAIVERS - PENDING ENROLLMENT	0
STUDENTS WHO DID NOTHING	62
DEFAULT ENROLLED PAID (ACTIVE)	0
TOTAL ENROLLMENTS	62

STUDENT WAIVERS	NUMBER OF STUDENTS
APPROVED WAIVERS	9
DENIED WAIVERS	3
PENDING WAIVERS	2
VOIDED WAIVERS	0
NUMBER OF SUBMITTED WAIVERS	14

STUDENTS WITHDRAWN, DISAPPROVED or DROPPED	NUMBER OF STUDENTS
STUDENTS WITHDRAWN FROM PROCESS	1
STUDENTS DROPPED FROM SHIP	0
STUDENTS WHO ARE DISAPPROVED FROM SHIP	0
NUMBER OF WITHDRAWN, DISAPPROVED or DROPPED STUDENTS	1

STUDENTS WITH MULTIPLE RESULTS	NUMBER OF STUDENTS
STUDENTS WITH PENDING, APPROVED OR VOIDED WAIVER & ACTIVE, DROPPED,	
APPROVED or DISAPPROVED ENROLLMENT	0
STUDENTS WITHDRAWN WITH APPROVED/DENIED/VOID WAIVER	0
STUDENTS WITH DENIED WAIVERS and ACTIVE/DROPPED/DENIED WAIVERS - PENDING	
ENROLLMENT	0
NUMBER OF STUDENTS WITH MULTIPLE RESULTS	0

STUDENT RECORDS PROCESSED	NUMBER OF STUDENTS
ACTIVE ENROLLMENT	62
WAIVERS PROCESSED	14
STUDENTS WITHDRAWN, DISAPPROVED or DROPPED	1
STUDENTS WITH MULTIPLE RESULTS	0
TOTAL NUMBER STUDENTS RECEIVED	77

University of Kansas

Waiver Audit Results Spring - 2022 January 10, 2022

Modified Approval/ Disapproval Code	Modified Approval/ Disapproval Description	Count of Audits	% of Audits
1	Approved	48	84.21%
	Plan does not provide a combined		
	maximum of \$100,000 for Medical		
19	Evacuation and Repatriation	4	7.02%
	The insurance company is not authorized		
	to do business in the state by the Kansas		
20	Department of Insurance	2	3.51%
	Plan does not provide insured prescription		
9	drug coverage	1	1.75%
4	Invalid Student Insurance Information	1	1.75%
	Plan does not have an out-of-pocket		
	maximum of \$8,200 per member, or		
16	\$16,400 per family	1	1.75%
Grand Total		57	100%

Audits Adjusted	Total
Audit Adjustment	2
Client Request	3
Student Provided MER	2
Student Resubmitted Waiver	3
Student Updated Insurance	1
Grand Total	11

% Adjusted of Total Audits Completed	19.30%
Total	Count
Final, Completed Audit Results	57
Audits Adjusted	11
Total	68

Wichita State University

Waiver Audit Results Spring - 2022 January 10, 2022

Modified Approval/ Disapproval Code	Modified Approval/ Disapproval Description	Count of Audits	% of Audits
1	Approved	30	83.33%
	Plan does not provide a combined		
	maximum of \$100,000 for Medical		
19	Evacuation and Repatriation	3	8.33%
	Plan does not provide insured prescription		
9	drug coverage	1	2.78%
8	Policy is not active	1	2.78%
	The insurance company is not authorized to do business in the state by the Kansas		
20	Department of Insurance	1	2.78%
Grand Total		36	100%

Audits Adjusted	Total
Audit Adjustment	3
Client Request	1
Student Provided MER	1
Student Resubmitted Waiver	1
Student Updated Insurance	4
Grand Total	10

% Adjusted of Total Audits Completed

27.78%

Total	Count
Final, Completed Audit Results	36
Audits Adjusted	10
Total	46

Kansas State University

Waiver Audit Results Spring - 2022 January 10, 2022

Modified Approval/ Disapproval Code	Modified Approval/ Disapproval Description	Count of Audits	% of Audits
1	Approved	5	62.50%
	Plan does not provide a combined maximum of \$100,000 for Medical		
19	Evacuation and Repatriation	2	25.00%
	Plan does not provide unlimited benefits with no per-service, per-diagnosis, or per-		
14	accident limitations	1	12.50%
Grand Total		8	100%

Audits Adjusted	Total
-----------------	-------

% Adjusted of Total Audits Completed

0%

Total	Count
Final, Completed Audit Results	8
Audits Adjusted	0
Total	8

Emporia State University

Waiver Audit Results Spring - 2022 January 10, 2022

Modified Approval/ Disapproval Code	Modified Approval/ Disapproval Description	Count of Audits	% of Audits
1	Approved	3	60.00%
6	Carrier refuses to disclose information	1	20.00%
99	Void	1	20.00%
Grand Total		5	100%

Audits Adjusted	Total
Audit Adjustment	5
Student Provided MER	2
Grand Total	7

% Adjusted of Total Audits Completed

140.00%

Total	Count
Final, Completed Audit Results	5
Audits Adjusted	7
Total	12

Pittsburg State University

Waiver Audit Results Spring - 2022 January 10, 2022

Modified Approval/ Disapproval Code	Modified Approval/ Disapproval Description	Count of Audits	% of Audits
Audits Adjusted	Total		
% Adjusted of Total Audits Completed	0%		
Total	Count		
Final, Completed Audit Results	0		
Audits Adjusted	0		
Total	0		

University of Kansas Medical Center

Waiver Audit Results Spring - 2022 January 10, 2022

Modified Approval/ Disapproval Code	Modified Approval/ Disapproval Description	Count of Audits	% of Audits
1	Approved	9	75.00%
	Plan does not provide a combined		
	maximum of \$100,000 for Medical		
19	Evacuation and Repatriation	2	16.67%
	The individual annual deductible is over		
15	\$500	1	8.33%
Grand Total		12	100%

Audits Adjusted	Total
Audit Adjustment	2
Grand Total	2

% Adjusted of Total Audits Completed	16.67%
--------------------------------------	--------

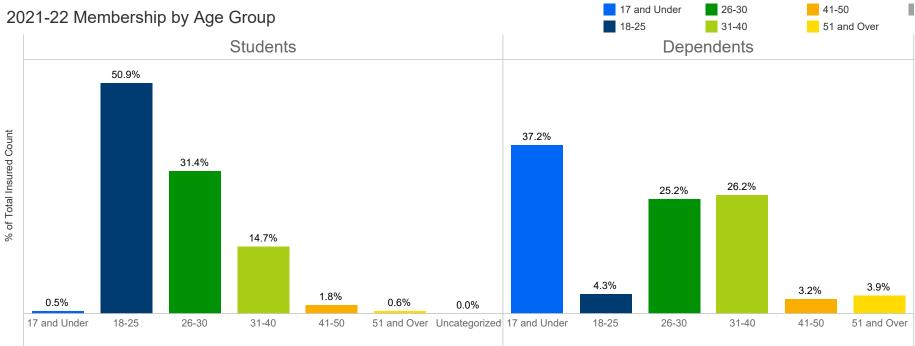
Total Billable	Billable Count	
Final, Completed Audit Results	12	
Audits Adjusted	2	
Total Billable	14	

Kansas State System (200118)

Policy Option(s)

Annualized Membership



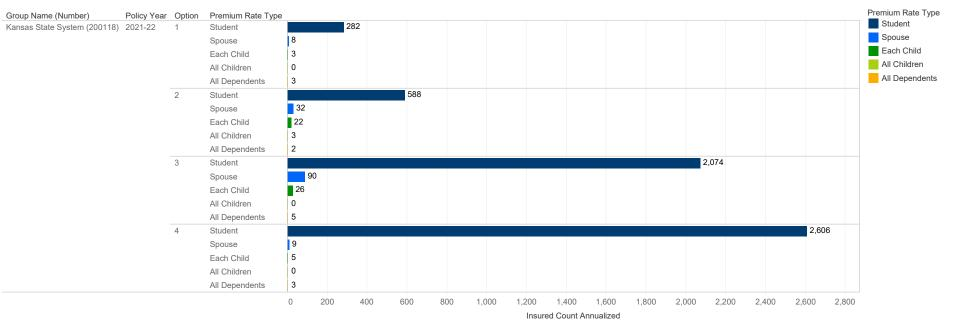


Kansas State System (200118) - Membership as of January 1, 2022

Confidential Property of UnitedHealth Group. Recipient shall be liable for using and protecting from further disclosure or misuse, consistent with applicable law.

Annualized Insured Counts

*2021-22 Policy Year Annualized Insured Count is an estimate.



Kansas State System (200118) - Annualized Membership as of January 19, 2022

Confidential Property of UnitedHealth Group. Recipient Shall be liable for using and protecting from further disclosure or misuse, consistent with applicable law.

Annualized Membership by Rate Type *2021-22 Policy Year Annualized Insured Count is an estimate.

Group Name (Number)	Premium Rate Type	2021-22
Kansas State System (200118)	Student	5,550
	Spouse	139
	Each Child	56
	All Children	3
	All Dependents	13

*Annualized Membership is calculated by dividing the total premium received by the annual rate. For the in-progress policy year (2021-22) annualized membership is estimated for each rate type by totaling the monthly membership count year-to-date divided by the prior years membership received year-to-date.

Kansas State System (200118) - Annualized Membership as of January 19, 2022 Confidential Property of UnitedHealth Group. Recipient Shall be liable for using and protecting from further disclosure or misuse, consistent with applicable law.

Insured Count by Rate Type and Option Kansas State System (200118) Policy Year 2021-22

Data as of January 1, 2022

		Option						
Client Name (Number)	Rate Type	1	2	3	4	Grand Total		
Emporia State University (197)	Student	8	6	51	154	193		
	Total	8	6	51	154	193		
Fort Hays State University (2005)	Student	12	2		113	127		
	Total	12	2		113	127		
Kansas State University (470)	Student	59	90	786	392	1,326		
	Spouse	1	4	33	2	40		
	Each Child		2	12		14		
	All Dependents			11		11		
	Total	60	96	839	394	1,388		
Pittsburg State University (2009)	Student	10	2	38	149	199		
	Spouse		1	1	1	3		
	Each Child		2	1		3		
	All Children				2	2		
	Total	10	5	40	152	207		
University of Kansas - Medical Center (2070)	Student	13	358	123	26	519		
	Spouse	1	19	3	154 154 113 392 2 2 394 149 1 1 2 2 152	23		
	Each Child		16	1		17		
	All Children		6			6		
	All Dependents		10			10		
	Total	14	409	127	26	575		
University of Kansas (471)	Student	179	79	1,022	974	2,250		
	Spouse	8	3	58	6	74		
	Each Child	4	2	19	8	33		
	All Children		2			2		

*# of Unique Members reflects the number of unique insureds whom enrolled on the plan. Example: If a member enrolls in Option 3 for the Fall and Option 4 for the Summer - they will appear in the count for both Option 3 and Option 4, but only be counted once in the Grand Total column. Therefore the Grand Total only reflects unique insureds and may be slightly less than if you add up all the options together.

Kansas State System (200118) - Insured Counts as of January 1, 2022

Confidential Property of UnitedHealth Group. Recipient Shall be liable for using and protecting from further disclosure or misuse, consistent with applicable law.

Insured Count by Rate Type and Option Kansas State System (200118) Policy Year 2021-22

Data as of January 1, 2022

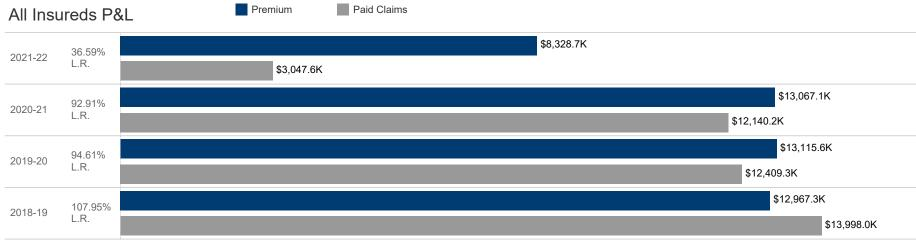
				Option		
Client Name (Number)	Rate Type	1	2	3	4	Grand Total
University of Kansas (471)	All Dependents			14	3	17
	Total	191	86	1,113	991	2,376
Wichita State University (180)	Student	37	66	258	1,013	1,374
	Spouse		5	7	1	13
	Each Child		4	3	2	9
	All Dependents				3	3
	Total	37	75	268	1,019	1,399
# of Unique Members*		332	679	2,438	2,849	6,265

*# of Unique Members reflects the number of unique insureds whom enrolled on the plan. Example: If a member enrolls in Option 3 for the Fall and Option 4 for the Summer - they will appear in the count for both Option 3 and Option 4, but only be counted once in the Grand Total column. Therefore the Grand Total only reflects unique insureds and may be slightly less than if you add up all the options together.

Kansas State System (200118) - Insured Counts as of January 1, 2022

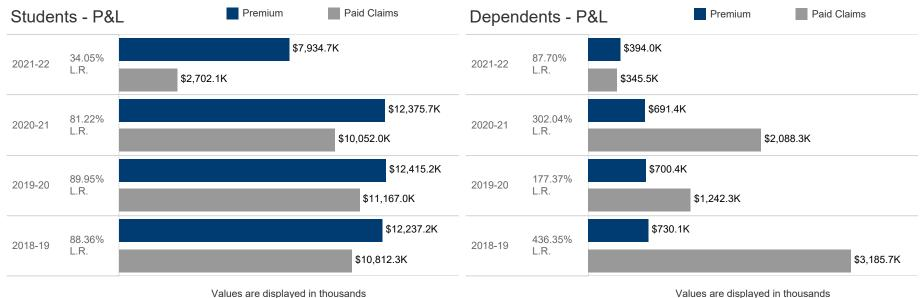
Confidential Property of UnitedHealth Group. Recipient Shall be liable for using and protecting from further disclosure or misuse, consistent with applicable law.

Plan Experience Overview



Values are displayed in thousands

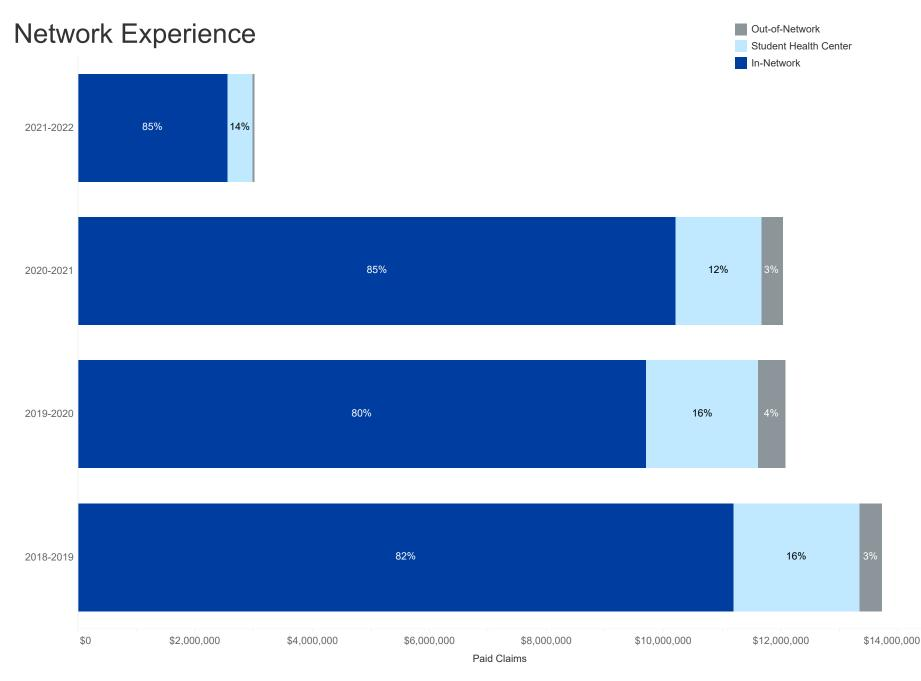
The premium reported includes all of the following taxes and fees: Premium tax, PPACA Patient-centered Outcomes Research Institute (PCORI) fee, PPACA reinsurance fee and the PPACA health insurance tax (HIT). Also included in the premium is all outside broker commissions (if applicable.)



Values are displayed in thousands

Kansas State System (200118) - Utilization as of January 1, 2022

Confidential Property of UnitedHealth Group. Recipient shall be liable for using and protecting from further disclosure or misuse, consistent with applicable law.



Kansas State System (200118) - Utilization as of January 1, 2022

Confidential Property of UnitedHealth Group. Recipient shall be liable for using and protecting from further disclosure or misuse, consistent with applicable law.

SR Charge Category Utilization as of 1/1/2022

Kansas State System (200118) Policy Option(s): All |Insured Location: All

Insured Type: All|Charge Type: All|Charge Service Type: All |Charge Code Description: All |Cause Code: All

			2020-2021				2021-2022			
Network Type	Charge Service Type	Charge Description Category	Claimant Count	Claim Count	Claimed Amount	Paid Claims	Claimant Count	Claim Count	Claimed Amount	Paid Claims
Grand Total					\$29,684,508	\$12,140,232			\$7,942,179	\$3,047,584
Total					\$26,767,699	\$10,211,223			\$7,272,674	\$2,555,021
In-Network	Outpatient	Total			\$21,339,615	\$8,098,367			\$6,002,439	\$2,146,158
		ANESTHETIST	147	186	\$171,052	\$69,853	35	42	\$31,696	\$11,245
		ASSISTANT SURGEON	17	17	\$39,078	\$2,445	7	8	\$10,713	\$772
		CAT SCAN / MRI	300	667	\$1,544,668	\$457,519	106	205	\$634,359	\$126,296
		CHEMOTHERAPY	12	122	\$1,481,742	\$557,482	3	5	\$122,064	\$12,253
		HOSPITAL MISCELLANEOUS	114	153	\$120,742	\$30,267	1	5	\$54,000	\$23,688
		INJECTIONS	1,205	3,654	\$388,590	\$204,180	920	1,690	\$181,181	\$135,195
		LABORATORY	1,996	6,378	\$2,949,825	\$986,403	1,645	3,638	\$839,747	\$275,329
		MEDICAL EMERGENCY	293	368	\$1,031,704	\$272,393	77	83	\$212,923	\$46,769
		OUTPATIENT SURGERY	485	772	\$683,125	\$185,619	224	284	\$171,291	\$47,166
		OUTPATIENT SURGICAL FACILITI.	. 177	233	\$3,206,395	\$741,168	39	41	\$582,302	\$110,982
		PHYSICIAN VISITS	2,374	9,412	\$1,953,658	\$925,968	1,540	3,890	\$651,376	\$320,531
		PHYSIOTHERAPY	263	1,369	\$370,356	\$73,844	111	403	\$95,196	\$13,051
		PRESCRIPTIONS	3,339	24,353	\$6,400,045	\$3,322,140	2,651	12,040	\$2,142,324	\$952,175
		RADIATION THERAPY	1	49	\$150,118	\$44,510				
		SUPPLIES/MISC	74	102	\$126,369	\$64,030	48	56	\$44,675	\$29,588
		XRAYS	755	1,828	\$722,151	\$160,546	699	1,142	\$228,594	\$41,117
	Inpatient	Total			\$5,428,084	\$2,112,856			\$1,270,235	\$408,863
		ANESTHETIST	50	60	\$106,186	\$48,222	21	26	\$41,608	\$18,937
		ASSISTANT SURGEON	16	17	\$33,789	\$3,661	3	3	\$6,442	\$151
		HOME HEALTH CARE	4	9	\$4,923	\$1,451	1	2	\$3,730	\$1,480
		HOSPITAL	153	247	\$4,615,943	\$1,818,549	47	64	\$1,044,775	\$313,659
		INJECTIONS	15	15	\$5,368	\$3,487				
		INPATIENT SURGERY	79	106	\$279,431	\$124,037	29	34	\$113,380	\$49,376
		MEDICAL EMERGENCY	23	25	\$95,586	\$30,448	2	4	\$6,055	\$3,274
		PHYSICIAN VISITS	150	474	\$256,368	\$73,172	32	68	\$37,769	\$14,262
		PRESCRIPTIONS					41	105	\$10,728	\$6,754
		PROFESSIONAL FEE	44	116	\$30,490	\$9,830	15	31	\$5,749	\$969
Total					\$1,139,424	\$357,572			\$169,627	\$37,732

Insured Type: All/Charge Type: All/Charge Service Type: All /Charge Code Description: All /Cause Code: All

Kansas State System (200118) - Utilization as of 1/1/2022

Confidential Property of UnitedHealth Group. Recipient Shall be liable for using and protecting from further disclosure or misuse, consistent with applicable law.

SR Charge Category Utilization as of 1/1/2022

Kansas State System (200118) Policy Option(s): All |Insured Location: All

Insured Type: All|Charge Type: All|Charge Service Type: All |Charge Code Description: All |Cause Code: All

			2020-2021				2021-2022			
Network Type	Charge Service Type	Charge Description Category	Claimant Count	Claim Count	Claimed Amount	Paid Claims	Claimant Count	Claim Count	Claimed Amount	Paid Claims
Out of Network	Outpatient	Total			\$582,936	\$142,004			\$132,171	\$27,027
		ANESTHETIST	14	20	\$16,872	\$1,043	2	2	\$2,054	\$0
		CAT SCAN / MRI	5	8	\$9,858	\$3,833	3	3	\$5,526	\$1,837
		HOSPITAL MISCELLANEOUS	8	13	\$3,787	\$615				
		INJECTIONS	22	46	\$7,327	\$3,265	3	3	\$1,747	\$490
		LABORATORY	154	241	\$260,253	\$52,418	33	41	\$19,527	\$3,657
		MEDICAL EMERGENCY	6	6	\$17,107	\$9,307	2	2	\$24,481	\$3,208
		OUTPATIENT SURGERY	21	28	\$15,481	\$1,494	3	5	\$1,173	\$0
		PHYSICIAN VISITS	243	901	\$240,619	\$69,513	101	260	\$71,260	\$17,666
		PHYSIOTHERAPY	22	75	\$6,976	\$30	9	29	\$5,480	\$144
		PRESCRIPTIONS	14	20	\$626	\$0	6	8	\$440	\$14
		SUPPLIES/MISC	1	1	\$779	\$0				
		XRAYS	12	20	\$3,251	\$486	4	4	\$483	\$11
	Inpatient	Total			\$556,489	\$215,568			\$37,456	\$10,706
		ANESTHETIST	9	9	\$16,600	\$60	5	5	\$8,700	\$0
		ASSISTANT SURGEON	1	4	\$0	\$0				
		HOME HEALTH CARE	1	1	\$450	\$405				
		HOSPITAL	7	18	\$518,047	\$209,146	5	5	\$23,395	\$9,846
		INJECTIONS	1	1	\$28	\$20				
		MEDICAL EMERGENCY	1	1	\$1,016	\$914				
		PHYSICIAN VISITS	15	40	\$14,907	\$3,676	5	5	\$2,112	\$800
		PROFESSIONAL FEE	22	41	\$5,441	\$1,346	8	16	\$3,249	\$60
Total					\$235,024	\$95,424			\$71,059	\$31,801
Other Charges	Outpatient	Total			\$205,281	\$91,746			\$61,082	\$30,822
		AMBULANCE	31	55	\$36,673	\$26,048	5	5	\$4,570	\$3,052
		CONSULTANT	4	5	\$1,441	\$424				
		DENTAL	17	24	\$3,736	\$95	8	8	\$830	\$41
		DURABLE MED/BRACES/APPL	110	178	\$121,748	\$36,582	54	66	\$42,784	\$16,680
		GROUP LEDGER BILLING	3	3	\$0	\$0	2	2	\$8,563	\$8,563
		OTHER	49	178	\$24,761	\$24,761	16	36	\$1,928	\$1,928
		URGENT CARE	31	47	\$16,922	\$3,836	9	9	\$2,407	\$558

Insured Type: All/Charge Type: All/Charge Service Type: All /Charge Code Description: All /Cause Code: All

Kansas State System (200118) - Utilization as of 1/1/2022

Confidential Property of UnitedHealth Group. Recipient Shall be liable for using and protecting from further disclosure or misuse, consistent with applicable law.

SR Charge Category Utilization as of 1/1/2022

Kansas State System (200118) Policy Option(s): All |Insured Location: All

Insured Type: All|Charge Type: All|Charge Service Type: All |Charge Code Description: All |Cause Code: All

				2020-20	021			2021-20	22	
Network Type	Charge Service Type	Charge Description Category	Claimant Count	Claim Count	Claimed Amount	Paid Claims	Claimant Count	Claim Count	Claimed Amount	Paid Claims
Other Charges	Inpatient	Total			\$29,743	\$3,677			\$9,977	\$978
		CONSULTANT	1	3	\$834	\$520				
		DENTAL	40	57	\$28,909	\$3,157	13	13	\$9,977	\$978
Total					\$56	\$12,956			\$0	\$862
Non-Service	Outpatient	Total			\$56	(\$389,780)			\$0	(\$74,623)
Charges		ADJUSTMENTS	607	1,870	\$0	(\$388,621)	347	962	\$0	(\$75,043)
		CLAIM INTEREST	204	462	\$48	\$1,910	468	911	\$0	\$420
		MEDICAL RECORDS	1	1	\$9	\$9				
		OTHER INSURANCE	5	15	\$0	(\$1,828)				
		REFUNDS	7	10	\$0	(\$1,250)				
	Inpatient	Total			\$0	\$402,737			\$0	\$75,486
		ADJUSTMENTS	26	40	\$0	\$401,536	3	4	\$0	\$75,430
		CLAIM INTEREST	14	42	\$0	\$1,200	12	20	\$0	\$55
Total					\$1,542,305	\$1,463,058			\$428,819	\$422,167
Student Health	Outpatient	Total			\$1,542,305	\$1,463,058			\$428,819	\$422,167
Center	-	Null	6	9	\$128	(\$222)	1	1	\$20	\$0
		SHC-ADJUSTMENTS	30	134	\$105	\$105	10	50	\$0	\$0
		SHC-CONSULTANT	2	2	\$172	\$150				
		SHC-DENTAL	1	1	\$27	\$27				
		SHC-GROUP LEDGER BILLING	4	0		\$94				
		SHC-HOSPITAL MISCELLANEOUS	1	1	(\$29)	(\$29)	1	1	(\$29)	(\$29)
		SHC-INJECTIONS	1,650	4,624	\$234,315	\$229,098	504	1,019	\$43,579	\$43,578
		SHC-LABORATORY	2,383	13,037	\$410,084	\$374,184	1,236	4,160	\$119,032	\$112,650
		SHC-PHYSICIAN VISITS	1,344	2,547	\$131,572	\$131,519	622	1,063	\$48,844	\$48,844
		SHC-PHYSIOTHERAPY	117	966	\$43,331	\$43,331	70	448	\$19,181	\$19,181
		SHC-PRESCRIPTIONS	1,595	9,174	\$569,583	\$543,524	533	1,536	\$181,459	\$181,425
		SHC-PROFESSIONAL FEE	78	281	\$25,733	\$15,147	3	20	(\$494)	(\$494)
		SHC-PSYCHOTHERAPY	96	821	\$13,225	\$13,225	8	15	\$629	\$629
		SHC-RADIATION THERAPY	1	1	(\$100)	(\$100)				
		SHC-STATE MANDATE TAX	1	1	\$14	\$14				
		SHC-SUPPLIES/MISC	168	203	\$70,014	\$69,947	42	47	\$7,231	\$7,231

Insured Type: All/Charge Type: All/Charge Service Type: All /Charge Code Description: All /Cause Code: All

Kansas State System (200118) - Utilization as of 1/1/2022

Confidential Property of UnitedHealth Group. Recipient Shall be liable for using and protecting from further disclosure or misuse, consistent with applicable law.

SR Charge Category Utilization as of 1/1/2022

Kansas State System (200118) Policy Option(s): All |Insured Location: All

Insured Type: All|Charge Type: All|Charge Service Type: All |Charge Code Description: All |Cause Code: All

			2020-2021			2021-2022				
Network Type	Charge Service Type	Charge Description Category	Claimant Count	Claim Count	Claimed Amount	Paid Claims	Claimant Count	Claim Count	Claimed Amount	Paid Claims
Student Health	Outpatient	SHC-SURGERY	173	227	\$25,847	\$25,847	50	74	\$5,351	\$5,351
Center		SHC-XRAYS	208	255	\$18,284	\$17,198	57	63	\$4,016	\$3,801

Insured Type: All|Charge Type: All|Charge Service Type: All |Charge Code Description: All |Cause Code: All

Kansas State System (200118) - Utilization as of 1/1/2022

Confidential Property of UnitedHealth Group. Recipient Shall be liable for using and protecting from further disclosure or misuse, consistent with applicable law.

Top 10 Diagnoses 2021-22 Policy Year

Clinical Classification Software (CCS) Condition Descriptions group relevant International Classification of Diseases (ICD) Codes into clinically meaningful categories. Information does not include Student Health Center ledger billed claims.



Complications of pregnancy and birth

Mental disorders

Other stomach and intestinal disorders

Symptoms

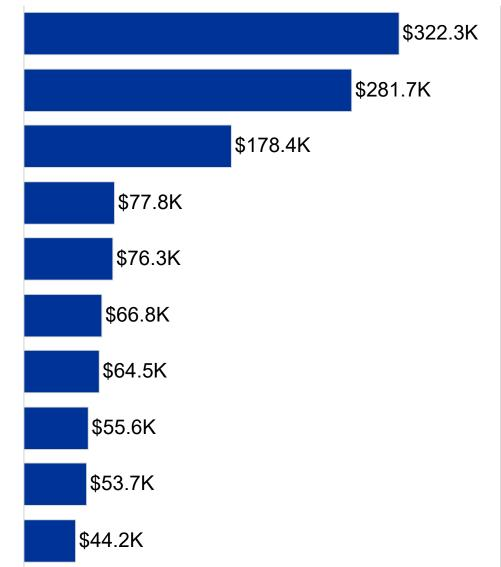
Trauma-related disorders

Normal birth/live born

Residual codes

Female genital disorders, and contraception

Back problems

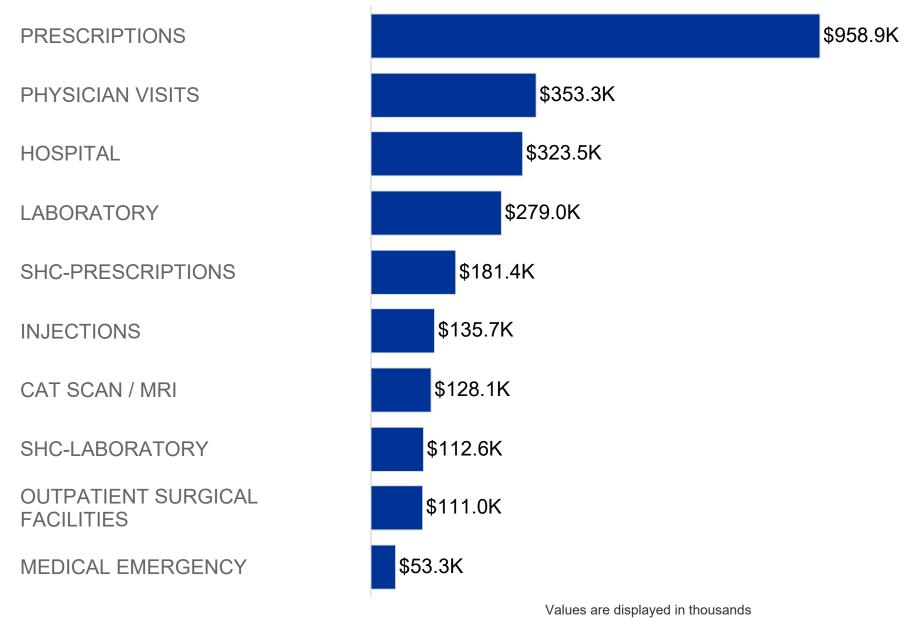


Values are displayed in thousands

Kansas State System (200118) - Utilization as of January 1, 2022

Confidential Property of UnitedHealth Group. Recipient shall be liable for using and protecting from further disclosure or misuse, consistent with applicable law.

Top 10 SR Charge Categories 2021-22 Policy Year



Kansas State System (200118) - Utilization as of January 1, 2022

Confidential Property of UnitedHealth Group. Recipient shall be liable for using and protecting from further disclosure or misuse, consistent with applicable law.

Policy Year	Day of Date Diagnosis	Student-Dep	ICD Code Description	Claimed Amount	Paid Claims
2020-21	August 4, 2020	Student	MALIGNANT NEOPLASM OF UNSPECIFIED OVARY	\$375,761	\$342,046
	August 24, 2020	Student	PBM CLAIMS	\$197,483	\$161,295
	August 15, 2020	Student	MAJ DEPRESS D/O RECURRENT SEV W/O PSYCH FEATURES	\$390,654	\$177,156
	October 19, 2020	Student	PBM CLAIMS	\$199,175	\$153,866
	August 7, 2020	Student	PBM CLAIMS	\$372,144	\$317,444
	August 20, 2020	Student	PBM CLAIMS	\$213,539	\$159,031
	September 3, 2020	Student	PBM CLAIMS	\$130,065	\$102,945
	August 5, 2020	Dependent	TINNITUS BILATERAL	\$1,299,746	\$652,224
	October 7, 2020	Dependent	CEREBROSPINAL FLUID LEAK FROM SPINAL PUNCTURE	\$492,256	\$263,744
	August 23, 2020	Student	PBM CLAIMS	\$398,956	\$310,305
	August 13, 2020	Student	MALIG NEOPLASM UPPER-INNER QUAD LT FEMALE BREAST	\$529,780	\$104,660
	August 3, 2020	Student	PBM CLAIMS	\$209,956	\$158,561
	August 3, 2020	Student	SICKLE-CELL DISEASE WITHOUT CRISIS	\$742,437	\$500,981
2021-22	August 18, 2021	Student	PBM CLAIMS	\$151,787	\$113,401

Kansas State System (200118) - Claims greater than \$100,000 - Utilization as of January 1, 2022 Confidential Property of UnitedHealth Group. Recipient Shall be liable for using and protecting from further disclosure or misuse, consistent with applicable law.

Top Billing Providers

2021-22 Policy Year

OPTUMRX, 9999

STUDENT HEALTH CENTER

WATKINS HEALTH SERVICES, 6038

LAWRENCE MEMORIAL HOSPITAL, 3703

UNIVERSITY OF KANSAS HOSPITAL, 2402

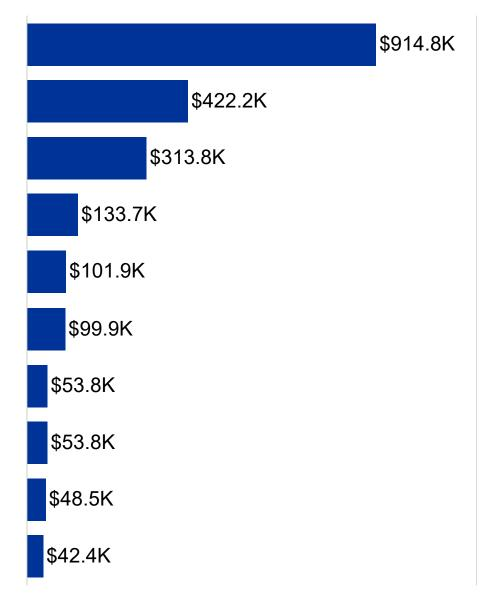
VIA CHRISTI HOSPITAL MANHATTAN, 6704

KANSAS UNIVERSITY PHYSICIANS I, 3756

VIA CHRISTI HOSPITALS WICHITA, 2106

OVERLAND PARK REGIONAL M, 3116

LAWRENCE PHYSICIANS LLC, 6616



Values are displayed in thousands

Kansas State System (200118) - Utilization as of January 1, 2022

Confidential Property of UnitedHealth Group. Recipient shall be liable for using and protecting from further disclosure or misuse, consistent with applicable law.

Top Rx Report

Percentage of Members Utilizing Rx Top Drugs by Claimant Count Paid Script Claimant Drug Name Tier Copay Count Count Claims PFIZER-BIONTECH COVID-19 3 1,085 \$39,640 888 \$0 VACCINE MODERNA COVID-19 VACCINE 3 549 514 \$0 \$20,680 245 82 \$1,000 \$2,781 AMPHETAMINE/DEXTROAMPHETA.. 1 223 66 \$163 1 \$356 ESCITALOPRAM OXALATE 37% 2021-22 **BUPROPION HYDROCHLORIDE ER** 1 215 69 \$844 \$442 (XL) FLUZONE QUADRIVALENT 2021-2022 3 147 143 \$0 \$3,525 115 \$0 116 \$2,850 FLUARIX QUADRIVALENT 2021-2022 3 FLUCELVAX QUADRIVALENT 3 102 104 \$0 \$2,618 2021-2022 AFLURIA QUADRIVALENT 2021-2022 3 90 80 \$0 \$1,950 FLUBLOK QUADRIVALENT 2021-2022 3 78 78 \$0 \$3,510

Top Drugs by Paid Claims

Top Therapeutic Classes by Claimant Count

Drug Name	Tier	Claimant Count	Copay	Paid Claims		Claimant Count	Copay	Paid Claims
HUMIRA PEN	2	6	\$45,396	\$141,784	BIOLOGICALS	1,633	\$0	\$80,602
KALYDECO	2	1	\$8,000	\$112,237	PSYCHOSTIMULANTS-ANTIDEPRESSANT	358	\$10,405	\$13,822
STELARA	2	1	\$7,975	\$64,533	SYSTEMIC CONTRACEPTIVES	270	\$2,349	\$31,392
DOPTELET	3	1	\$7,975	\$44,582	GLUCOCORTICOIDS	131	\$714	\$4,309
PFIZER-BIONTECH COVID-19 VACCINE	3	888	\$0	\$39,640	AMPHETAMINE PREPARATIONS	127	\$14,302	\$37,779
SIMPONI	2	1	\$6,897	\$35,533	PENICILLINS	101	\$79	\$73
EMTRICITABINE/TENOFOVIR DISOPROXIL FUMARATE	1	17	\$0	\$30,024	ANTIARTHRITICS	100	\$76,016	\$235,478
ENBREL	3	1	\$7,096	\$28,584	ATARACTICS-TRANQUILIZERS	93	\$7,926	\$15,276
HUMALOG	1	9	\$398	\$23,053	NARCOTIC ANALGESICS	88	\$92	\$42
DUPIXENT	3	3	\$15,149	\$22,723	BRONCHIAL DILATORS	82	\$2,440	\$11,182

Kansas State System (200118) - Utilization as of January 1, 2022

Confidential Property of UnitedHealth Group. Recipient shall be liable for using and protecting from further disclosure or misuse, consistent with applicable law.

Rx Utilization per claimant by Tier

Paid Claims

Tier 1 Tier 2 Tier 3 2020-21 2021-22 2020-21 2021-22 2020-21 2021-22 \$8,536 \$7,332 \$2,010 \$1,194 \$647 \$330 \$176 \$139 \$104 \$14 \$57 \$36

Copay

Paid Claims

Rx Utilization by Tier

Paid Claims

Copay

Paid Claims

Copay

Copay

Per Claimant

		2020-21		2021-22			
Tier	Claimant Count	Copay	Paid Claims	Claimant Count	Сорау	Paid Claims	
1	1,930	\$70,113	\$636,747	1,170	\$16,594	\$162,063	
2	154	\$183,885	\$1,314,520	62	\$124,646	\$454,583	
3	2,099	\$218,041	\$1,359,100	1,704	\$96,998	\$300,024	

Paid Claims

Copay

Paid Claims

Copay

Paid Claims

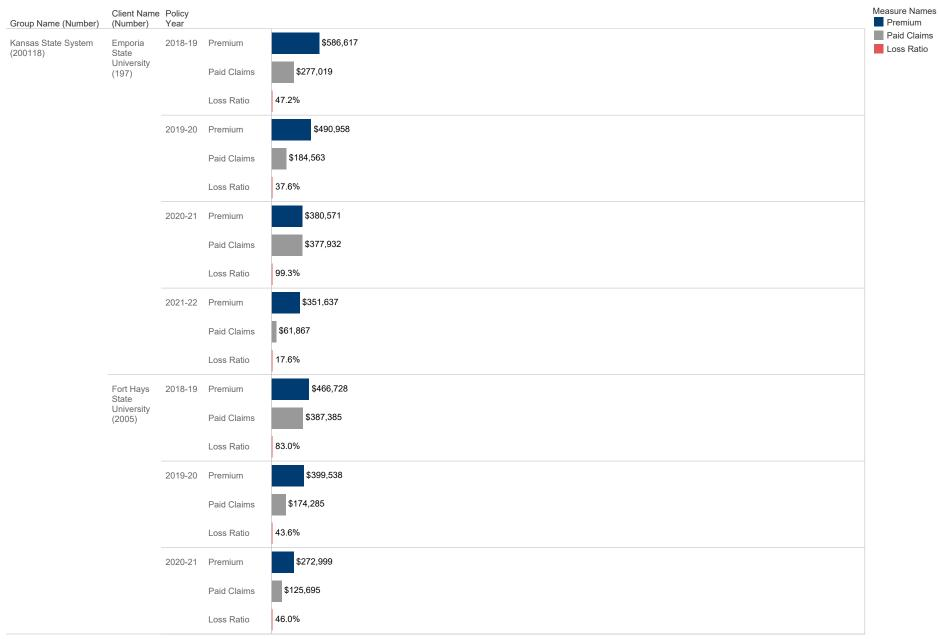
Copay

Kansas State System (200118) - Utilization **as of** January 1, 2022 Confidential Property of UnitedHealth Group. Recipient shall be liable for using and protecting from further disclosure or misuse, consistent with applicable law.

_

Premium, Paid Claims and Loss Ratio

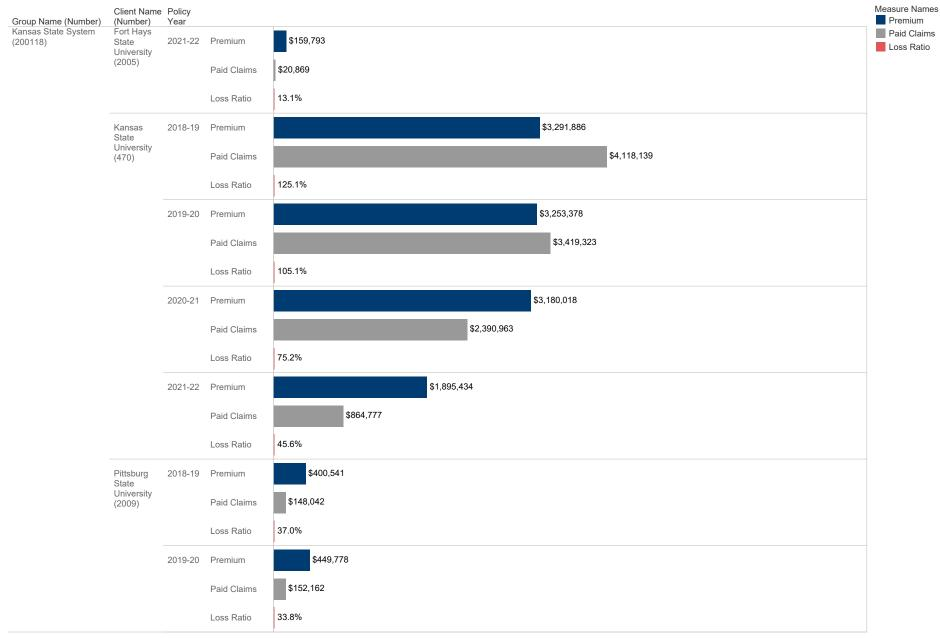
utilization as of January 1, 2022



The premium reported includes all of the following taxes and fees: Premium tax, PPACA Patient-centered Outcomes Research Institute (PCORI) fee, PPACA reinsurance fee and the PPACA health insurance tax (HIT). Also included in the premium is all outside broker commissions.

Premium & Paid Claims Kansas State System (200118) Utilization as of January 1, 2022 Confidential Property of UnitedHealth Group. Recipient Shall be liable for using and protecting from further disclosure or misuse, consistent with applicable law.

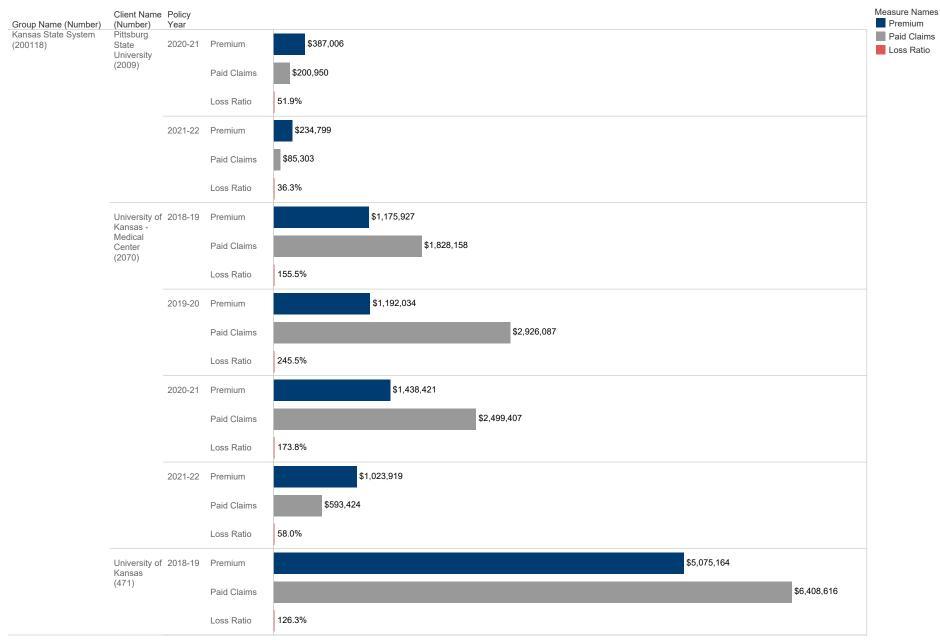
Premium, Paid Claims and Loss Ratio utilization as of January 1, 2022



The premium reported includes all of the following taxes and fees: Premium tax, PPACA Patient-centered Outcomes Research Institute (PCORI) fee, PPACA reinsurance fee and the PPACA health insurance tax (HIT). Also included in the premium is all outside broker commissions.

Premium & Paid Claims Kansas State System (200118) Utilization as of January 1, 2022 Confidential Property of UnitedHealth Group. Recipient Shall be liable for using and protecting from further disclosure or misuse, consistent with applicable law.

Premium, Paid Claims and Loss Ratio utilization as of January 1, 2022

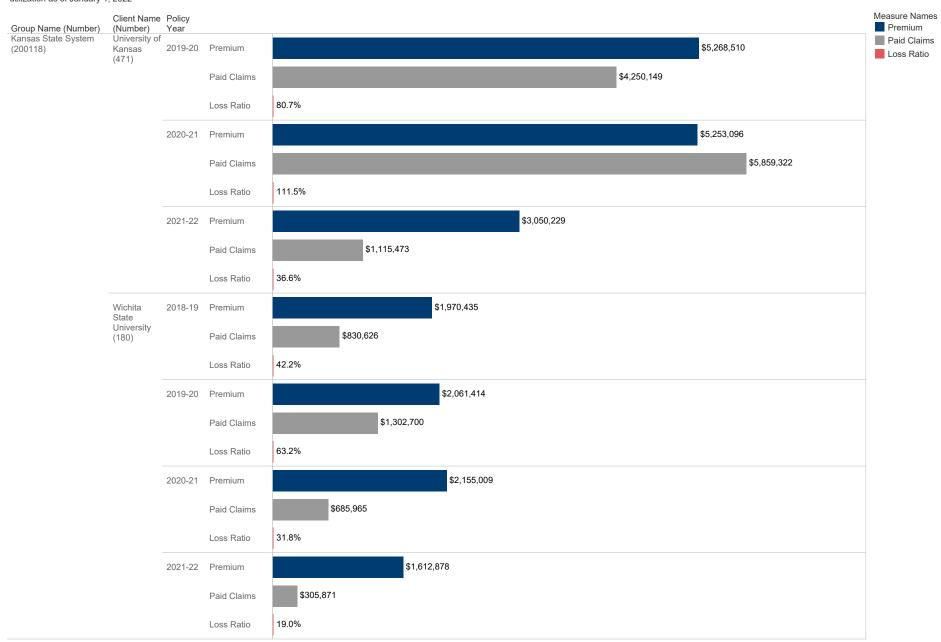


The premium reported includes all of the following taxes and fees: Premium tax, PPACA Patient-centered Outcomes Research Institute (PCORI) fee, PPACA reinsurance fee and the PPACA health insurance tax (HIT). Also included in the premium is all outside broker commissions.

Premium & Paid Claims Kansas State System (200118) Utilization as of January 1, 2022

Confidential Property of UnitedHealth Group. Recipient Shall be liable for using and protecting from further disclosure or misuse, consistent with applicable law.

Premium, Paid Claims and Loss Ratio utilization as of January 1, 2022



The premium reported includes all of the following taxes and fees: Premium tax, PPACA Patient-centered Outcomes Research Institute (PCORI) fee, PPACA reinsurance fee and the PPACA health insurance tax (HIT). Also included in the premium is all outside broker commissions.

Premium & Paid Claims Kansas State System (200118) Utilization as of January 1, 2022 Confidential Property of UnitedHealth Group. Recipient Shall be liable for using and protecting from further disclosure or misuse, consistent with applicable law.

Wichita State University (180)

1		
2		
3		
4		

None - Claims greater than \$100,000 - Utilization as of January 1, 2022 Confidential Property of UnitedHealth Group. Recipient Shall be liable for using and protecting from further disclosure or misuse, consistent with applicable law.

Emporia State University (197)



Policy Year	Day of Date Diagnosis	Student-Dep	ICD Code Description	Claimed Amount	Paid Claims
2020-21	August 15, 2020	Student	MAJ DEPRESS D/O RECURRENT SEV W/O PSYCH FEATURES	\$390,654	\$177,156

Emporia State University (197) - Claims greater than \$100,000 - Utilization as of January 1, 2022 Confidential Property of UnitedHealth Group. Recipient Shall be liable for using and protecting from further disclosure or misuse, consistent with applicable law.

Kansas State University (470)

1		
2		
3		
4		

Policy Year	Day of Date Diagnosis	Student-Dep	ICD Code Description	Claimed Amount	Paid Claims
2020-21	September 3, 2020	Student	PBM CLAIMS	\$130,065	\$102,945

Kansas State University (470) - Claims greater than \$100,000 - Utilization as of January 1, 2022 Confidential Property of UnitedHealth Group. Recipient Shall be liable for using and protecting from further disclosure or misuse, consistent with applicable law.

University of Kansas (471)

1		
2		
3		
4		

Policy Year	Day of Date Diagnosis	Student-Dep.	. ICD Code Description	Claimed Amount	Paid Claims
2020-21	August 4, 2020	Student	MALIGNANT NEOPLASM OF UNSPECIFIED OVARY	\$375,761	\$342,046
	August 24, 2020	Student	PBM CLAIMS	\$197,483	\$161,295
	October 19, 2020	Student	PBM CLAIMS	\$199,175	\$153,866
	August 20, 2020	Student	PBM CLAIMS	\$213,539	\$159,031
	August 5, 2020	Dependent	TINNITUS BILATERAL	\$1,299,746	\$652,224
	October 7, 2020	Dependent	CEREBROSPINAL FLUID LEAK FROM SPINAL PUNCTURE	\$492,256	\$263,744
	August 13, 2020	Student	MALIG NEOPLASM UPPER-INNER QUAD LT FEMALE BREAST	\$529,780	\$104,660
	August 3, 2020	Student	SICKLE-CELL DISEASE WITHOUT CRISIS	\$742,437	\$500,981

University of Kansas (471) - Claims greater than \$100,000 - Utilization as of January 1, 2022 Confidential Property of UnitedHealth Group. Recipient Shall be liable for using and protecting from further disclosure or misuse, consistent with applicable law.

Fort Hays State University (2005)



None - Claims greater than \$100,000 - Utilization as of January 1, 2022 Confidential Property of UnitedHealth Group. Recipient Shall be liable for using and protecting from further disclosure or misuse, consistent with applicable law.

Pittsburg State University (2009)



None - Claims greater than \$100,000 - Utilization as of January 1, 2022 Confidential Property of UnitedHealth Group. Recipient Shall be liable for using and protecting from further disclosure or misuse, consistent with applicable law.

University of Kansas - Medical Center (2070)



Policy Year	Day of Date Diagnosis	Student-Dep.	. ICD Code Description	Claimed Amount	Paid Claims
2020-21	August 7, 2020	Student	PBM CLAIMS	\$372,144	\$317,444
	August 23, 2020	Student	PBM CLAIMS	\$398,956	\$310,305
	August 3, 2020	Student	PBM CLAIMS	\$209,956	\$158,561
2021-22	August 18, 2021	Student	PBM CLAIMS	\$151,787	\$113,401

University of Kansas - Medical Center (2070) - Claims greater than \$100,000 - Utilization as of January 1, 2022 Confidential Property of UnitedHealth Group. Recipient Shall be liable for using and protecting from further disclosure or misuse, consistent with applicable law.