
Kansas State System (200118) Policy Option(s)

Annualized Membership

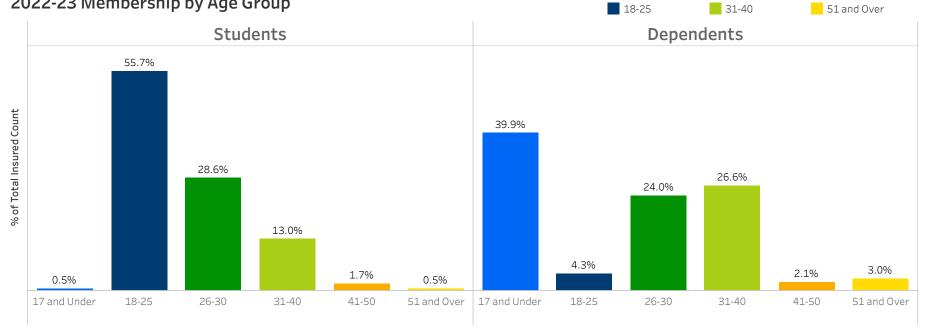
2022-23 policy year is an estimate.



Students

Dependents

2022-23 Membership by Age Group



Kansas State System (200118) - Membership as of April 1, 2023

Annualized Insured Counts

*2022-23 Policy Year Annualized Insured Count is an estimate.

Group Name (Number)	Policy Year	Option	Premium Rate Typ	e								Premium Rate Type
Kansas State System	2022-23	1	Student	16	9							Student
(200118)		2	Student		535							Spouse
			Spouse	20								Each Child
			Each Child	17								All Children
			All Children	3								All Dependents
			All Dependents	3								
		3	Student						2,134			
			Spouse	59								
			Each Child	19								
			All Children	3								
			All Dependents	4								
		4	Student								3,413	
			Spouse	7								
			Each Child	5								
			All Children	3								
			All Dependents	3								
				0	500				0 2,500 : Annualiz		3,500	
						'	Sur eu	Count	. ,	Cu		

Kansas State System (200118) - Annualized Membership as of April 21, 2023

Annualized Membership by Rate Type

*2022-23 Policy Year Annualized Insured Count is an estimate.

Group Name (Number)	Premium Rate Type	2022-23
Kansas State System (200118)	Student	6,251
	Spouse	86
	Each Child	41
	All Children	9
	All Dependents	10

^{*}Annualized Membership is calculated by dividing the total premium received by the annual rate. For the in-progress policy year (2022-23) annualized membership is estimated for each rate type by totaling the monthly membership count year-to-date divided by the prior years membership received year-to-date.

Kansas State System (200118) - Annualized Membership as of April 21, 2023

Confidential Property of UnitedHealth Group. Recipient Shall be liable for using and protecting from further disclosure or misuse, consistent with applicable law.

Insured Count by Rate Type and Option

Kansas State System (200118)

Policy Year 2022-23

Total Number of Insureds with active coverage as of April 24, 2023

Group Name (Number)	Client Name (Num	Premium Rate Type	1	2	3	4	Total
Kansas State System	Emporia State	Student	6	1	70	174	238
(200118)	University (197)	Total	6	1	70	174	238
	Fort Hays State	Student	9	3		149	161
	University (2005)	Total	9	3		149	161
	Kansas State	Student	48	112	841	452	1,412
	University (470)	Spouse		5	37	1	43
		Each Child		1	6	1	7
		All Children			2		2
		All Dependents		3			3
		Total	48	121	886	454	1,467
	Pittsburg State	Student	8		73	289	364
	University (2009)	Spouse			2		2
		Each Child			2		2
		All Dependents				6	6
		Total	8		77	295	374
	University of	Student	11	378	176	16	574
	Kansas - Medical	Spouse		15	6		21
	Center (2070)	Each Child		14	1		15
		All Children		6		2	8
		All Dependents		6	3		9
		Total	11	418	186	18	626
	University of	Student	104	69	1,117	1,186	2,423
	Kansas (471)	Spouse		2	42	5	48
		Each Child		4	16	6	25
		All Children		2	4	4	10
		All Dependents			12	3	15
		Total	104	77	1,189	1,202	2,516

Kansas State System (200118) - Total Insured Counts - Active Coverage as of April 24, 2023

Insured Count by Rate Type and Option

Kansas State System (200118)


Policy Year 2022-23

Total Number of Insureds with active coverage as of April 24, 2023

Group Name (Number)	Client Name (Num	Premium Rate Type	1	2	3	4	Total
Kansas State System Wichita State (200118) University (180)	Wichita State	Student	26	60	412	2,274	2,670
	Spouse		3	4	3	10	
	Each Child			4	4	8	
		All Dependents				3	3
		Total	26	63	420	2,284	2,691
	Total	otal		683	2,826	4,575	8,069
# of Unique Members			212	683	2,826	4,575	8,069

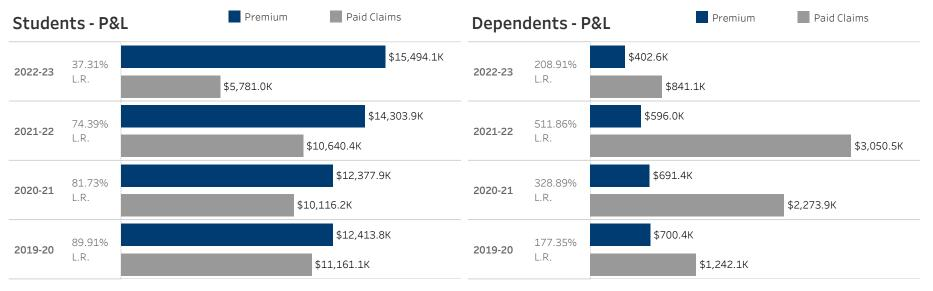
Kansas State System (200118) - Total Insured Counts - Active Coverage as of April 24, 2023

Plan Experience Overview



Values are displayed in thousands

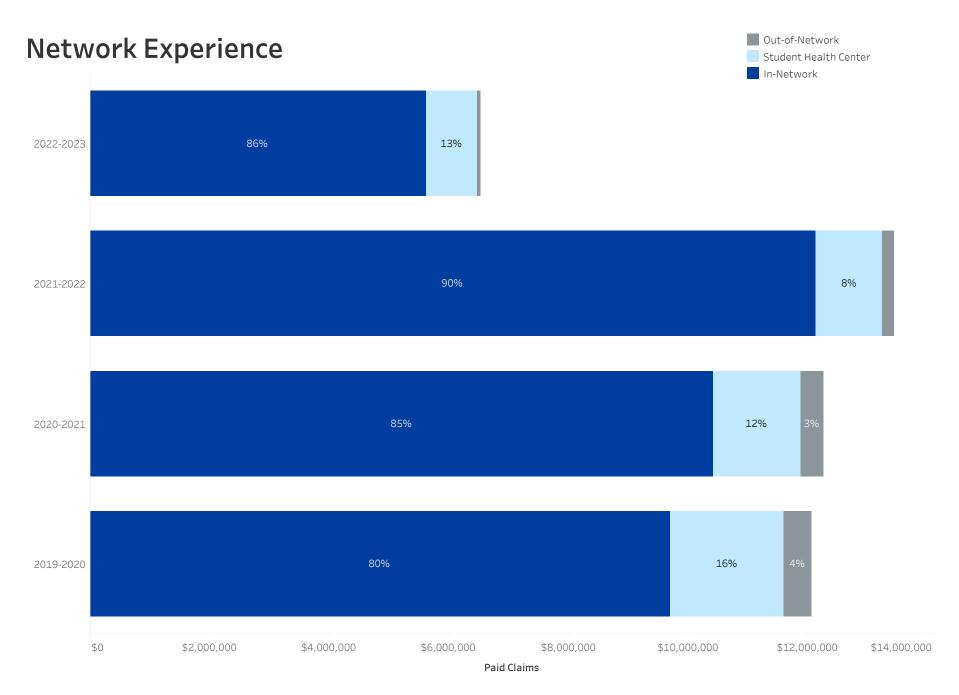
The premium reported includes all of the following taxes and fees: Premium tax, PPACA Patient-centered Outcomes Research Institute (PCORI) fee, PPACA reinsurance fee and the PPACA health insurance tax (HIT). Also included in the premium is all outside broker commissions (if applicable.)



Values are displayed in thousands

Values are displayed in thousands

Kansas State System (200118) - Utilization as of April 1, 2023



Kansas State System (200118) - Utilization as of April 1, 2023

SR Charge Category Utilization as of 4/1/2023

Kansas State System (200118)

Policy Option(s): All |Insured Location: All

Insured Type: All | Charge Type: All | Charge Service Type: All | Charge Code Description: All | Cause Code: All

			2021-2	2022			023		
Charge Service Type	Charge Description Category	Claimant Count	Claim Count	Claimed Amount	Paid Claims	Claimant Count	Claim Count	Claimed Amount	Paid Claims
Grand Total				\$35,092,302	\$13,690,971			\$18,073,487	\$6,622,036
Outpatient	Total			\$23,303,339	\$9,147,962			\$14,033,192	\$5,123,427
	Null	16	60	\$1,507	\$1,507	11	42	\$758	\$758
	ADJUSTMENTS	555	1,749	\$0	(\$135,571)	71	196	\$0	(\$137,270)
	AMBULANCE	29	33	\$146,337	\$105,109	22	23	\$86,559	\$46,839
	ANESTHETIST	129	181	\$155,185	\$57,767	83	116	\$92,906	\$34,734
	ASSISTANT SURGEON	21	26	\$59,502	\$3,778	11	11	\$60,168	\$4,322
	CAT SCAN / MRI	280	610	\$1,711,839	\$391,178	203	400	\$1,023,677	\$214,465
	CHEMOTHERAPY	13	58	\$1,345,478	\$296,506	10	35	\$839,583	\$196,049
	CLAIM INTEREST	772	1,785	\$0	\$34,065	71	148	\$0	\$14,680
	CONSULTANT	3	4	\$578	\$0				
	DENTAL	17	20	\$3,747	\$73	9	13	\$11,098	\$206
	DURABLE MED/BRACES/APPL	153	256	\$147,830	\$44,779	97	167	\$80,355	\$18,692
	GROUP LEDGER BILLING	7	16	\$18,171	\$18,171	1	1	\$0	\$0
	HOSPITAL MISCELLANEOUS	41	68	\$239,164	\$119,543	13	24	\$8,902	\$2,107
	INJECTIONS	1,620	3,239	\$538,083	\$351,440	983	1,520	\$327,652	\$223,733
	LABORATORY	3,205	11,143	\$3,558,391	\$1,353,655	2,306	9,262	\$2,316,759	\$830,849
	MEDICAL EMERGENCY	284	353	\$1,178,705	\$295,191	217	269	\$772,441	\$193,885
	MEDICAL RECORDS	3	3	\$195	\$195				
	OTHER	30	166	\$19,528	\$19,528	19	60	\$2,783	\$2,783
	OTHER INSURANCE	13	48	\$0	(\$5,162)	2	6	\$0	(\$926)
	OUTPATIENT SURGERY	575	867	\$714,331	\$189,533	342	469	\$387,675	\$103,210
	OUTPATIENT SURGICAL FACILITIES	149	207	\$2,949,572	\$767,500	93	122	\$1,793,738	\$418,533
	PHYSICIAN VISITS	2,885	11,137	\$2,224,453	\$1,019,401	2,127	6,289	\$1,207,200	\$537,955
	PHYSIOTHERAPY	251	1,224	\$383,950	\$102,107	139	665	\$188,021	\$31,953
	PRESCRIPTIONS	3,823	29,103	\$5,901,255	\$2,784,049	2,131	13,366	\$3,392,627	\$1,417,361
	RADIATION THERAPY	1	4	\$49,443	\$2,919				

 $Insured\ Type:\ All\ |\ Charge\ Service\ Type:\ All\ |\ Charge\ Code\ Description:\ All\ |\ Cause\ Code:\ All\ |\ Charge\ Code\ Description:\ All\ |\ Cause\ Code:\ All\ |\ Charge\ Code\ Description:\ All\ Charge\ Code\ Description:\ All\ All\ Charge\ Code\ Description:\ All\ All\ All\ Charge\ Code\ Description:\ Al$

Kansas State System (200118) - Utilization as of 4/1/2023

SR Charge Category Utilization as of 4/1/2023

Kansas State System (200118)

Policy Option(s): All |Insured Location: All

Insured Type: All | Charge Type: All | Charge Service Type: All | Charge Code Description: All | Cause Code: All

			2021-2	2022			2022-2	2023	
Charge Service Type	Charge Description Category	Claimant Count	Claim Count	Claimed Amount	Paid Claims	Claimant Count	Claim Count	Claimed Amount	Paid Claims
Outpatient	REFUNDS	10	13	\$0	(\$11,935)				
	SHC-ADJUSTMENTS	12	60	\$0	\$0	32	178	\$0	\$0
	SHC-CONSULTANT	1	1	\$31	\$31	3	3	\$45	\$45
	SHC-DURABLE MED/BRACES/APPL	1	1	\$21	\$21				
	SHC-GROUP LEDGER BILLING	4	0		\$28,558	3	1	\$19,289	\$19,513
	SHC-HOSPITAL MISCELLANEOUS	131	149	\$33,875	\$33,875	59	64	\$14,512	\$14,512
	SHC-INJECTIONS	745	1,803	\$91,975	\$91,974	738	1,856	\$184,234	\$93,577
	SHC-LABORATORY	2,540	9,992	\$291,622	\$277,919	2,274	8,397	\$258,239	\$247,365
	SHC-PHYSICIAN VISITS	1,350	2,822	\$145,186	\$145,186	1,138	1,969	\$101,948	\$101,948
	SHC-PHYSIOTHERAPY	145	1,108	\$58,970	\$58,970	114	676	\$42,776	\$42,776
	SHC-PRESCRIPTIONS	1,012	3,865	\$443,614	\$443,477	794	2,552	\$293,169	\$293,018
	SHC-SUPPLIES/MISC	1	1	(\$29)	(\$29)				
	SHC-SURGERY	146	217	\$21,809	\$21,809	94	153	\$15,804	\$15,804
	SHC-UNKNOWN	3	7	\$372	\$0	3	9	\$630	\$0
	SHC-XRAYS	111	132	\$9,646	\$9,131	244	261	\$21,686	\$21,351
	STATE MANDATE TAX	1	1	\$2	\$2	2	2	\$151	\$119
	SUPPLIES/MISC	112	143	\$127,856	\$77,400	60	70	\$55,713	\$31,802
	URGENT CARE	44	57	\$16,981	\$2,649	2	2	\$641	\$0
	XRAYS	1,398	2,910	\$714,164	\$151,661	877	1,620	\$431,451	\$86,679
Inpatient	Total			\$11,788,963	\$4,543,010			\$4,040,295	\$1,498,610
	ADJUSTMENTS	16	30	\$0	\$156,116	7	8	\$0	\$145,667
	ANESTHETIST	59	77	\$144,922	\$60,642	39	53	\$67,813	\$30,967
	ASSISTANT SURGEON	13	13	\$23,375	\$1,832	10	11	\$18,729	\$1,843
	CLAIM INTEREST	24	81	\$0	\$19,363	9	21	\$0	\$2,610
	CONSULTANT	1	1	\$269	\$214				
	DENTAL	26	38	\$24,011	\$1,960	16	18	\$7,726	\$324
	HOME HEALTH CARE	8	85	\$31,727	\$12,799	8	23	\$12,523	\$2,643

Insured Type: All|Charge Type: All|Charge Service Type: All | Charge Code Description: All | Cause Code: All

Kansas State System (200118) - Utilization as of 4/1/2023

SR Charge Category Utilization as of 4/1/2023

Kansas State System (200118)

Policy Option(s): All |Insured Location: All

Insured Type: All | Charge Type: All | Charge Service Type: All | Charge Code Description: All | Cause Code: All

		2021-2022			2022-2023				
Charge Service Type	Charge Description Category	Claimant Count	Claim Count	Claimed Amount	Paid Claims	Claimant Count	Claim Count	Claimed Amount	Paid Claims
Inpatient	HOSPITAL	134	244	\$10,727,782	\$3,963,101	83	118	\$3,400,976	\$1,133,728
	INJECTIONS	2	3	\$238	\$131	1	1	\$292	\$122
	INPATIENT SURGERY	65	104	\$280,624	\$121,147	43	53	\$150,751	\$62,734
	MEDICAL EMERGENCY	20	29	\$156,823	\$54,117	14	18	\$145,201	\$42,121
	PHYSICIAN VISITS	122	485	\$339,236	\$126,943	90	253	\$204,741	\$64,611
	PRESCRIPTIONS	65	298	\$26,764	\$16,328	48	183	\$10,162	\$6,091
	PROFESSIONAL FEE	48	157	\$33,153	\$8,279	36	94	\$21,382	\$5,148
	STATE MANDATE TAX	1	1	\$37	\$37				

Insured Type: All Charge Type: All Charge Service Type: All Charge Code Description: All Cause Code: All

Kansas State System (200118) - Utilization as of 4/1/2023

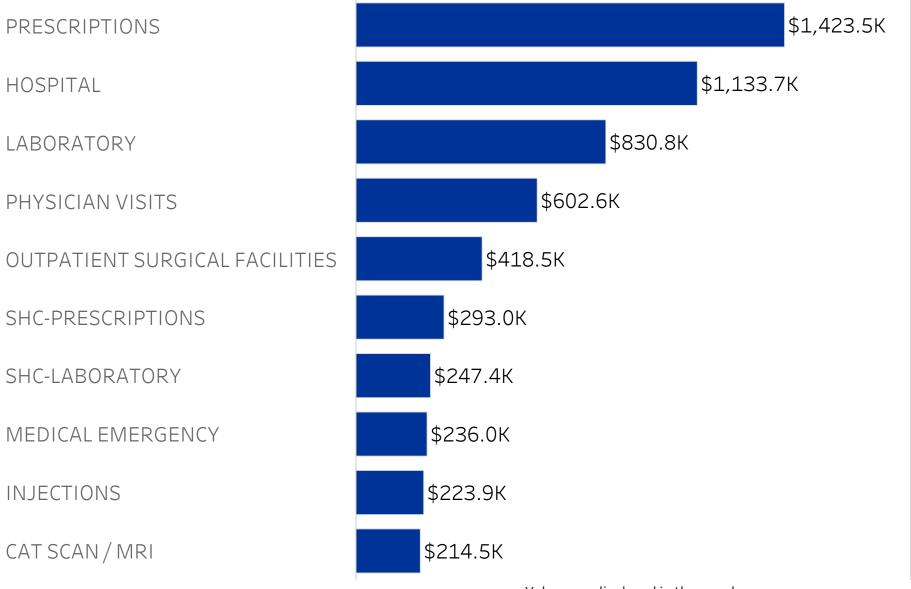
Top 10 Diagnoses 2022-23 Policy Year

Clinical Classification Software (CCS) Condition Descriptions group relevant International Classification of Diseases (ICD) Codes into clinically meaningful categories. Information does not include Student Health Center ledger billed claims.



Kansas State System (200118) - Utilization as of April 1, 2023

Top 10 SR Charge Categories 2022-23 Policy Year



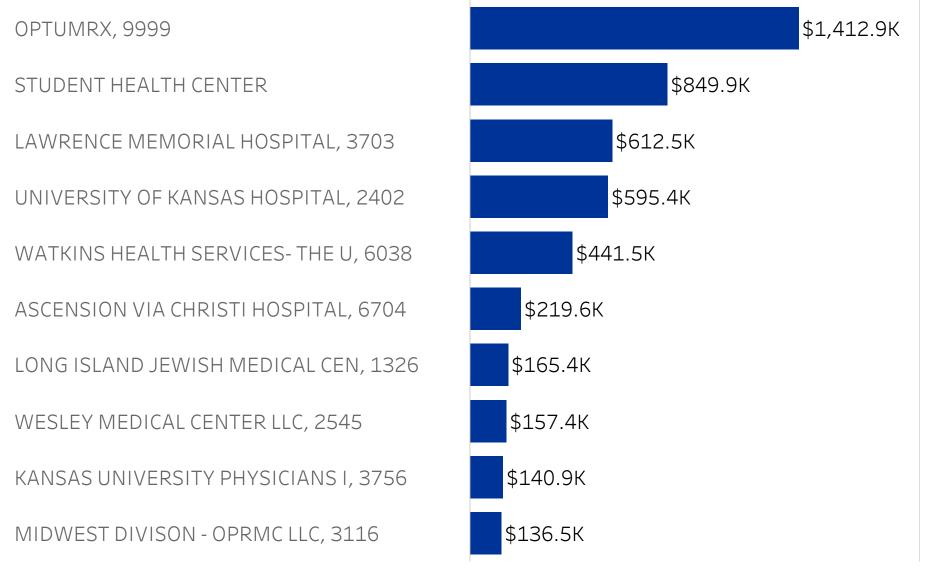
Values are displayed in thousands

Policy Year	Day of Date Diagnosis	Student-De	ICD Code Description	Claimed Amount	Paid Claims
2021-22	August 10, 2021	Student	ANOREXIA NERVOSA RESTRICTING TYPE	\$179,956	\$129,891
	September 20, 2021	Student	PBM CLAIMS	\$142,036	\$103,011
	August 31, 2021	Student	PBM CLAIMS	\$159,108	\$125,475
	December 29, 2021	Dependent	OTH MECH COMP VENTRICLR INTRACRAN SHUNT INIT ENC	\$2,622,222	\$1,396,841
	August 18, 2021	Student	PBM CLAIMS	\$406,759	\$317,781
	August 24, 2021	Student	PBM CLAIMS	\$189,732	\$138,517
	August 27, 2021	Student	SICKLE-CELL DISEASE WITHOUT CRISIS	\$684,050	\$463,633
	March 10, 2022	Student	ACUTE LYMPHOBLASTIC LEUKEMIA NOT ACHIEVED REMISS	\$1,163,873	\$567,047
	January 15, 2022	Student	DSPLCD TRNS FX SHAFT HUM LT ARM INIT ENC OPEN FX	\$1,780,925	\$646,880
	January 10, 2022	Dependent	SINGLE LIVEBORN INFANT DELIVERED BY CESAREAN	\$2,417,936	\$574,845
	February 14, 2022	Student	OTH SPEC DEMYELINATING DZ OF CENTRAL NERVOUS SYS	\$491,970	\$219,363
2022-23	January 16, 2023	Student	SPINAL STENOSIS CERVICAL REGION	\$262,035	\$180,478
	August 16, 2022	Student	PBM CLAIMS	\$178,917	\$139,217
	February 18, 2023	Student	CONTUSION OF LUNG UNSPECIFIED INITIAL ENCOUNTER	\$447,027	\$136,073
	September 19, 2022	Student	SICKLE-CELL DISEASE WITHOUT CRISIS	\$324,507	\$218,135
	July 20, 2022	Student	ACUTE LYMPHOBLASTIC LEUKEMIA NOT ACHIEVED REMISS	\$424,487	\$189,898
	September 3, 2022	Dependent	PBM CLAIMS	\$161,907	\$114,812
	August 14, 2022	Dependent	CHOANAL ATRESIA	\$248,216	\$155,353

Kansas State System (200118) - Claims greater than \$100,000 - Utilization as of April 1, 2023
Confidential Property of UnitedHealth Group. Recipient Shall be liable for using and protecting from further disclosure or misuse, consistent with applicable law.

Top Billing Providers

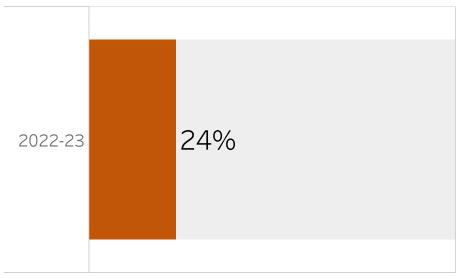
2022-23 Policy Year



Values are displayed in thousands

Top Rx Report

Percentage of Members Utilizing Rx



Top Drugs by Claimant Count

Drug Name	Tier	Script Count	Claimant Count	Copay	Paid Claims
AMPHETAMINE/DEXTROAMPHETAM.	. 1	427	90	\$1,818	\$4,332
BUPROPION HYDROCHLORIDE ER (XL)	1	402	82	\$1,680	\$502
PFIZER-BIONTECH COVID-19 VACCIN	3	394	374	\$0	\$14,840
ESCITALOPRAM OXALATE	1	371	95	\$857	\$145
FLUCELVAX QUADRIVALENT 2022-20.	. 3	254	249	\$0	\$6,859
MODERNA COVID-19 VACCINE/BIVAL.	. 3	138	132	\$0	\$5,380
AMOXICILLIN	1	124	110	\$88	\$33
PREDNISONE	1	120	93	\$83	\$16
FLUARIX QUADRIVALENT 2022-2023	3	92	91	\$0	\$2,251

Top Drugs by Paid Claims

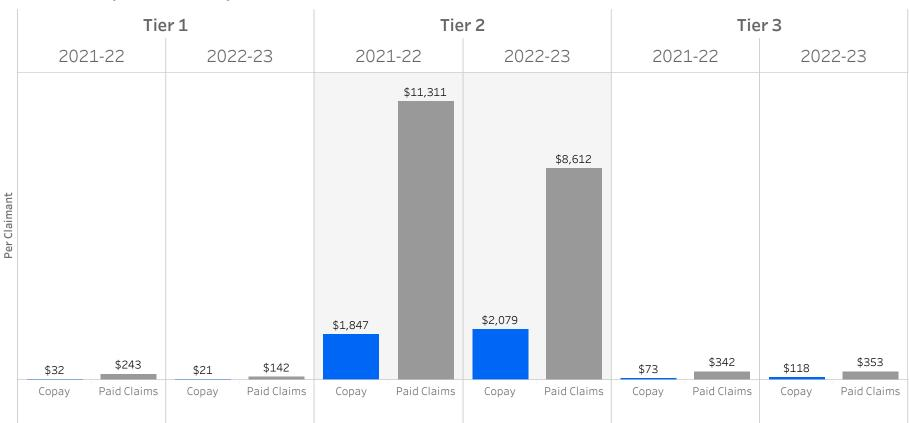
Drug Name	Tier	Claimant Count	Copay	Paid Claims
STELARA	2	4	\$31,322	\$237,949
VERZENIO	2	1	\$0	\$138,858
HUMIRA PEN	2	9	\$41,785	\$136,937
COSENTYX SENSOREADY PEN	3	1	\$6,479	\$58,782
DUPIXENT	2	4	\$26,899	\$52,563
RINVOQ	2	1	\$8,000	\$46,134
ENBREL	3	1	\$7,941	\$36,558
BIKTARVY	3	3	\$17,892	\$35,614
CIMZIA	2	2	\$9,751	\$35,134
BAFIERTAM	2	1	\$7,710	\$34,932

Top Therapeutic Classes by Claimant Count

Top Therapeacle classes by claimant count										
	Claimant Count	Copay	Paid Claims							
BIOLOGICALS	753	\$0	\$45,157							
PSYCHOSTIMULANTS-ANTIDEPRESSANTS	405	\$13,935	\$17,047							
SYSTEMIC CONTRACEPTIVES	284	\$174	\$49,257							
GLUCOCORTICOIDS	201	\$2,674	\$9,788							
PENICILLINS	177	\$285	\$294							
ANTIARTHRITICS	168	\$72,967	\$265,623							
AMPHETAMINE PREPARATIONS	155	\$25,295	\$70,872							
MISCELLANEOUS	146	\$60,918	\$319,421							
NARCOTIC ANALGESICS	134	\$112	\$43							
ANTIVIRALS	119	\$35,239	\$80,231							

Kansas State System (200118) - Utilization as of April 1, 2023

Rx Utilization per claimant by Tier



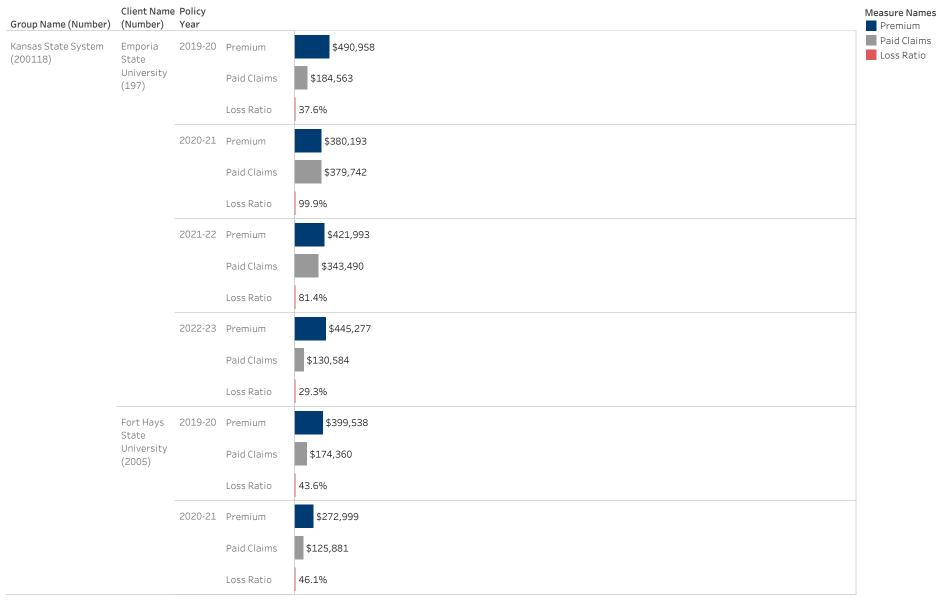
Copay

Paid Claims

Rx Utilization by Tier

		2021-22		2022-23			
Tier	Claimant Count	Copay	Paid Claims	Claimant Count	Copay	Paid Claims	
1	1,896	\$60,038	\$460,780	1,466	\$30,911	\$208,003	
2	123	\$227,203	\$1,391,239	101	\$209,979	\$869,776	
3	2,360	\$171,669	\$807,247	917	\$108,050	\$324,105	

utilization as of April 1, 2023

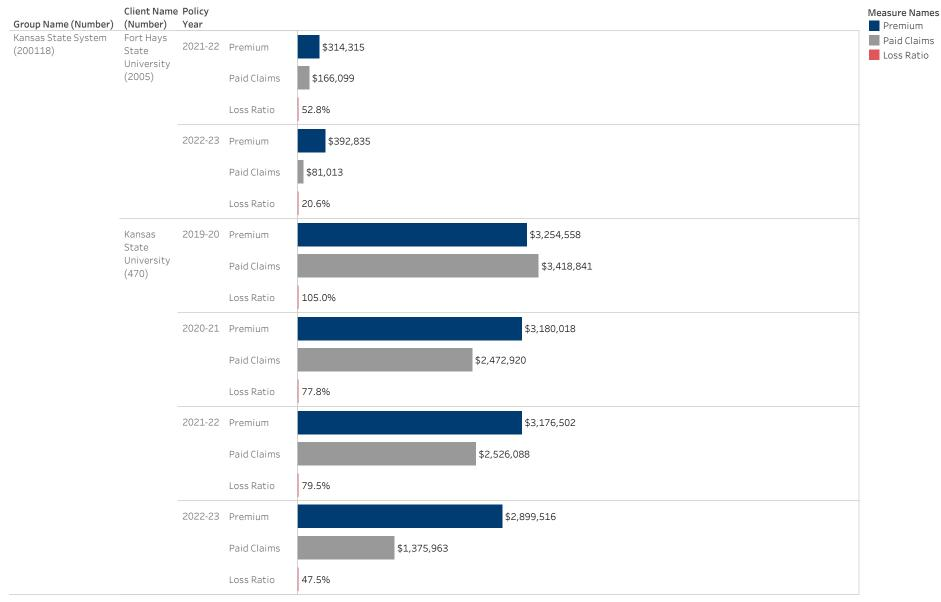


The premium reported includes all of the following taxes and fees: Premium tax, PPACA Patient-centered Outcomes Research Institute (PCORI) fee, PPACA reinsurance fee and the PPACA health insurance tax (HIT). Also included in the premium is all outside broker commissions.

Premium & Paid Claims

Kansas State System (200118) Utilization as of April 1, 2023

utilization as of April 1, 2023

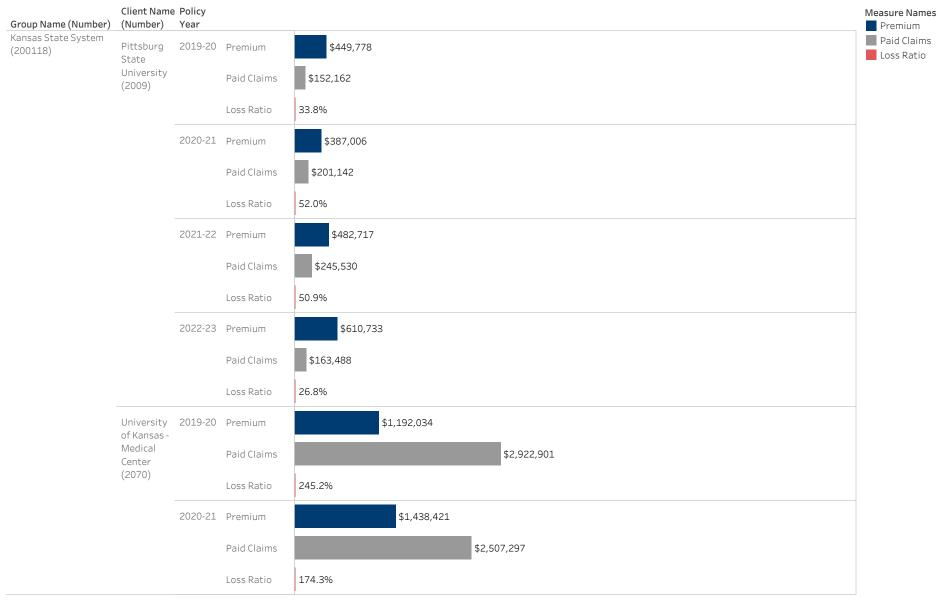


The premium reported includes all of the following taxes and fees: Premium tax, PPACA Patient-centered Outcomes Research Institute (PCORI) fee, PPACA reinsurance fee and the PPACA health insurance tax (HIT). Also included in the premium is all outside broker commissions.

Premium & Paid Claims

Kansas State System (200118) Utilization as of April 1, 2023

utilization as of April 1, 2023

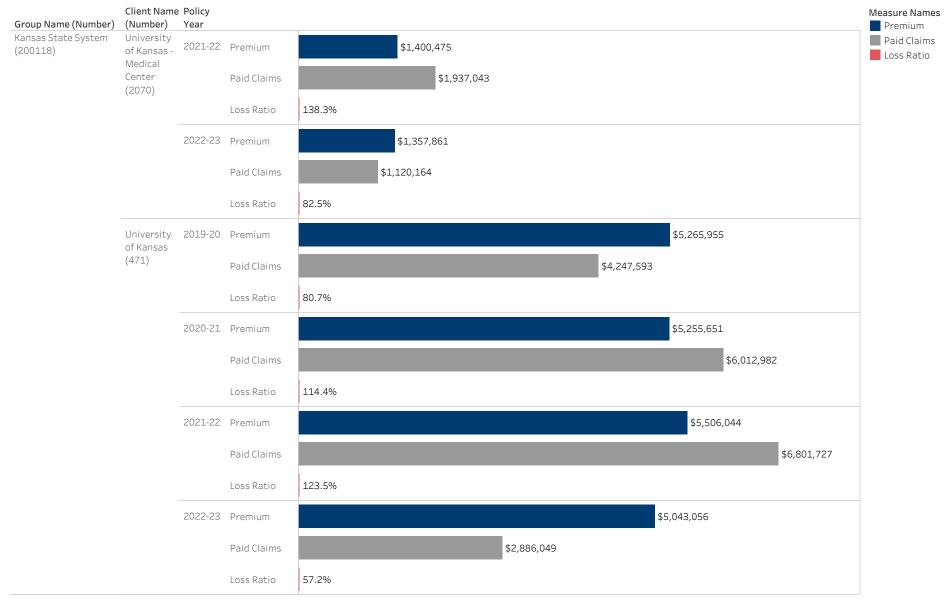


The premium reported includes all of the following taxes and fees: Premium tax, PPACA Patient-centered Outcomes Research Institute (PCORI) fee, PPACA reinsurance fee and the PPACA health insurance tax (HIT). Also included in the premium is all outside broker commissions.

Premium & Paid Claims

Kansas State System (200118) Utilization as of April 1, 2023

utilization as of April 1, 2023

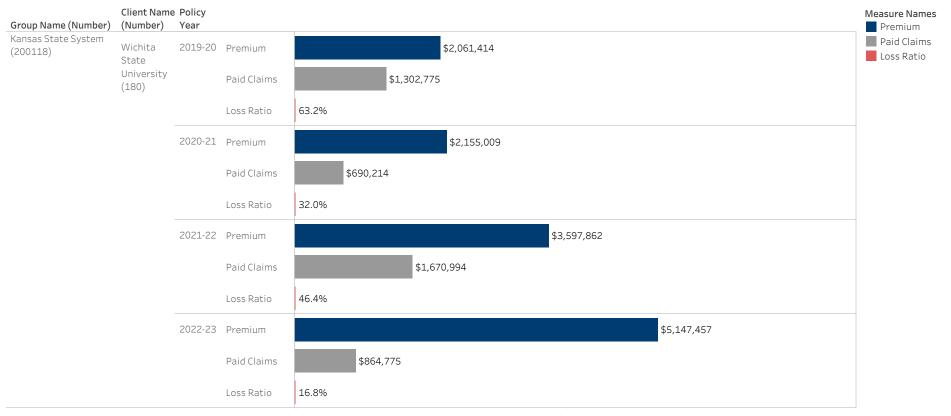


The premium reported includes all of the following taxes and fees: Premium tax, PPACA Patient-centered Outcomes Research Institute (PCORI) fee, PPACA reinsurance fee and the PPACA health insurance tax (HIT). Also included in the premium is all outside broker commissions.

Premium & Paid Claims

Kansas State System (200118) Utilization as of April 1, 2023

utilization as of April 1, 2023



The premium reported includes all of the following taxes and fees: Premium tax, PPACA Patient-centered Outcomes Research Institute (PCORI) fee, PPACA reinsurance fee and the PPACA health insurance tax (HIT). Also included in the premium is all outside broker commissions.

Premium & Paid Claims Kansas State System (200118) Utilization as of April 1, 2023

Wichita State University (180) Policy Option(s)

Policy Year	Day of Date Diagnosis	Student-De.	. ICD Code Description	Claimed Amount	Paid Claims
2021-22	January 15, 2022	Student	DSPLCD TRNS FX SHAFT HUM LT ARM INIT ENC OPEN FX	\$1,780,925	\$646,880

Wichita State University (180) - Claims greater than \$100,000 - Utilization as of April 1, 2023

Emporia State University (197) Policy Option(s)

Policy Year	Day of Date Diagnosis	Student-De.	. ICD Code Description	Claimed Amount	Paid Claims
2021-22	August 10, 2021	Student	ANOREXIA NERVOSA RESTRICTING TYPE	\$179,956	\$129,891

Emporia State University (197) - Claims greater than \$100,000 - Utilization as of April 1, 2023

Kansas State University (470)

Policy Option(s)

1 2 3 4

Policy Year	Day of Date Diagnosis	Student-De.	. ICD Code Description	Claimed Amount	Paid Claims
2021-22	August 31, 2021	Student	PBM CLAIMS	\$159,108	\$125,475

Kansas State University (470) - Claims greater than \$100,000 - Utilization as of April 1, 2023

University of Kansas (471)

Policy Option(s)

1 2 3 4

Policy Year	Day of Date Diagnosis	Student-De	ICD Code Description	Claimed Amount	Paid Claims
2021-22	September 20, 2021	Student	PBM CLAIMS	\$142,036	\$103,011
	December 29, 2021	Dependent	OTH MECH COMP VENTRICLR INTRACRAN SHUNT INIT ENC	\$2,622,222	\$1,396,841
	August 27, 2021	Student	SICKLE-CELL DISEASE WITHOUT CRISIS	\$684,050	\$463,633
	March 10, 2022	Student	ACUTE LYMPHOBLASTIC LEUKEMIA NOT ACHIEVED REMISS	\$1,163,873	\$567,047
	January 10, 2022	Dependent	SINGLE LIVEBORN INFANT DELIVERED BY CESAREAN	\$2,417,936	\$574,845
	February 14, 2022	Student	OTH SPEC DEMYELINATING DZ OF CENTRAL NERVOUS SYS	\$491,970	\$219,363
2022-23	January 16, 2023	Student	SPINAL STENOSIS CERVICAL REGION	\$262,035	\$180,478
	August 16, 2022	Student	PBM CLAIMS	\$178,917	\$139,217
	February 18, 2023	Student	CONTUSION OF LUNG UNSPECIFIED INITIAL ENCOUNTER	\$447,027	\$136,073
	September 19, 2022	Student	SICKLE-CELL DISEASE WITHOUT CRISIS	\$324,507	\$218,135
	July 20, 2022	Student	ACUTE LYMPHOBLASTIC LEUKEMIA NOT ACHIEVED REMISS	\$424,487	\$189,898
	August 14, 2022	Dependent	CHOANAL ATRESIA	\$248,216	\$155,353

University of Kansas (471) - Claims greater than \$100,000 - Utilization as of April 1, 2023

Fort Hays State University (2005) Policy Option(s)

None - Claims greater than \$100,000 - Utilization as of April 1, 2023

Pittsburg State University (2009) Policy Option(s)

None - Claims greater than \$100,000 - Utilization as of April 1, 2023



Policy Option(s)

1 2 3 4

Policy Year	Day of Date Diagnosis	Student-De.	. ICD Code Description	Claimed Amount	Paid Claims
2021-22	August 18, 2021	Student	PBM CLAIMS	\$406,759	\$317,781
	August 24, 2021	Student	PBM CLAIMS	\$189,732	\$138,517
2022-23	September 3, 2022	Dependent	PBM CLAIMS	\$161,907	\$114,812

University of Kansas - Medical Center (2070) - Claims greater than \$100,000 - Utilization as of April 1, 2023